

Nath S *et al.* (2023) **Notulae Scientia Biologicae** Volume 15, Issue 2, Article number 11490 DOI:10.15835/nsb15211490 **Review Article**



Role of bulking agents, process optimization, and different earthworm species in the vermiremediation process of industrial wastes: A review

Snigdha NATH¹, Asif QURESHI², Subhasish DAS^{1*}

¹Mizoram University (A Central University), Pachhunga University College, Department of Environmental Science, Aizawl 796001, Mizoram, India; snigdhonath@gmail.com; dassubhasish@pucollege.edu.in (*corresponding author) ²Indian Institute of Technology Hyderabad, Kandi, Department of Civil Engineering & Department of Climate Change, Telangana, India; asif@ce.iith.ac.in

Abstract

Rapid industrialization and consumerism have aggravated the generation of industrial waste globally, consequently posing a serious problem related to their treatment, disposal, and management. Industrial wastes or sludges are mainly characterised by undesirable levels of heavy metals, toxic chemicals, and other toxic organic compounds. Deposition of such wastes in the environmental matrices for prolonged periods may result in serious contamination, and the consequent accumulation of these harmful constituents in the ecological food chain. Unavailability of appropriate disposal mechanisms for these sludges is a matter of serious concern that could severely pollute the environment and risk human health. Vermicomposting has emerged as a feasible and environmentally friendly bioremediation technology that could provide a solution to this problem. However, the vermicomposting of industrial sludges requires a better understanding of its inextricable factors to make it a viable process. Thus, the present study was undertaken to provide insights on the influence of different bulking agents and abiotic factors on the vermicomposting process, as well as, the role of different earthworm species in the successful implementation of this process in the bioremediation of industrial waste.

Keywords: abiotic factors; bulking agents; earthworms; industrial wastes; vermicomposting

Abbreviations: AOXs - Adsorbable Organic Halides; EDs - Endocrine Disruptors; EPS -Extracellular Polymeric Substance; MT - Multifunctional Metallothionein; PAHs - Polyaromatic Hydrocarbons; PHCs -Petroleum Hydrocarbons; TPHs - Total Petroleum Hydrocarbons

Introduction

The environmentally nonchalant and linear approach to industrialization because of increasing global population and consumerism has resulted in an increased waste production in the 21st century (Stoeva and Alriksson, 2017; Minelgaitė and Liobikienė, 2019). Recent reports illustrate that industries produce millions of tonnes of wastes every year, and this waste generation is anticipated to increase by three times by 2100 (Krishnan *et al.*, 2021). Consequent amassment of environmental contaminants from industrial wastes in marine, freshwater, and terrestrial ecosystems has been a matter of serious concern (Tornero and Hanke, 2016; Wani *et al.*, 2022). This has concomitantly aggravated the environmental problems related to industrial waste

Received: 21 Feb 2023. Received in revised form: 09 May 2023. Accepted: 08 Jun 2023. Published online: 19 Jun 2023. From Volume 13, Issue 1, 2021, Notulae Scientia Biologicae journal uses article numbers in place of the traditional method of continuous pagination through the volume. The journal will continue to appear quarterly, as before, with four annual numbers. management and disposal (Sandberg *et al.*, 2019). In general, industrial wastes are characterized by undesirable levels of heavy metals (Pb, Cd, Cu, Cr, As, Hg, Zn, Mn, and Ni) and other toxic chemicals or compounds (Wang *et al.*, 2015; Su *et al.*, 2019). Besides heavy metals, organic compounds such as phenols, pyrenes, polyaromatic hydrocarbons (PAHs), petroleum hydrocarbons (PHCs), adsorbable organic halides (AOXs), endocrine disruptors (EDs), etc., constitute other major environmental contaminants (Filali-Meknassi *et al.*, 2004; Da Silva *et al.*, 2007; Shomar, 2007; Nam *et al.*, 2012; Oh *et al.*, 2016; Johnson and Affam, 2019). Deposition of large amount of such wastes for longer period may result in percolation of these toxic constituents (toxic metals, phenols, pyrenes, PAHs, PHCs, AOXs, EDs, etc.) into groundwater through soil layers (Świerk *et al.*, 2007). Besides groundwater contamination (Brockway and Urie, 1983), other possible consequences attributed to waste deposition include soil contamination and its related plant ecotoxic effects, and spread of harmful pathogens (Manzetti and van der Spoel, 2015). However, dearth of adequate dehydration and disposal mechanism of these wastes warrants effective mitigation measures of these environmental contaminants (Liu *et al.*, 2019; Bilal and Iqbal, 2020).

Although several methods have been utilized for industrial wastes treatment, their coverage has been insufficient (Raghunandan et al., 2014, 2018; Verma and Kuila, 2019). Techniques such as incineration, oxidation, chemical decomposition, etc., have their own limitations and are largely cost intensive (Zouboulis et al., 2019). In addition, the processes of waste incineration, oxidation, chemical decomposition, etc., have detrimental effects on the environment. The major effects on the environment include global warming, smog formation, eutrophication, acidification, formation of other recalcitrant by-products (carboxylic acids, alcohols, aldehydes, etc.), and animal toxicity (Kommineni *et al.*, 2000; Yang *et al.*, 2012; Sharma *et al.*, 2013). Conventional management strategies like land-filling does not actually solve the problem of environmental pollution, but rather contribute to further deposition of harmful contaminants in the environment (Zouboulis et al., 2019). In this regard, vermicomposting has emerged as a feasible and environmentally clean bioremediation technology which utilizes the biodegradation potential of earthworms (Bhat et al., 2017). Vermicomposting is generally a non-thermophilic decomposition process in which organic residues or wastes are transformed into a valuable finished clean product called vermicompost with the synergistic action of earthworms and mesophilic microorganisms (Bhat et al., 2013; Lim et al., 2016). Earthworms are capable of expeditious and effectual decomposition as well as remediation of various organic and industrial wastes (Hickman and Reid, 2008). Earthworms secrete an extracellular polymeric substance (EPS) through their skin tissues when put under metal stress, which help them to bind with and accumulate heavy metals (Khan et al., 2019). These EPS (a.k.a. exopolymers) are mainly proteins, polysaccharides, humic acids, nucleic acids, lipids, and enzymes (Costa et al., 2018). For instance, a recent study demonstrated that an extracellular polymeric substance (EPS) produced by the Bacillus licheniformis strain KX657843 isolated from the gut of Metaphire posthuma was efficient in the sorption of Cu (II) and Zn (II) (Biswas et al., 2020). It can be suggested that EPS producing microorganisms are primarily influenced by the earthworm gut environment (Biswas et al., 2019). In addition, multifunctional metallothionein (MT) protein production is stimulated in earthworms and these proteins aid in detoxifying various metal ions (Gruber et al., 2000).

The vermicomposting process is dependent on various factors such as the initial C:N ratio, temperature, pH, moisture, light, and nature of the organic waste. Also, these factors influencing the process are inseparably associated with the earthworm species being utilized during the biodegradation process (Lim *et al.*, 2016). Earthworms can degrade most organic materials with an initial C/N ratio around 30 (Ndegwa and Thompson, 2000; Lim *et al.*, 2016). The bulking agents make the organic wastes more palatable for the survivability of earthworms as well as maintain a conducive milieu for the worms to multiplicate (Adhikari *et al.*, 2008). Temperature plays an important function in both composting and vermicomposting process as it affects the microbial as well as the earthworms' activity. As per reports, microbial activity multiplies by two folds per each 10°C increase in temperature and earthworms exhibit efficient activity at mesophilic temperatures ranging

from 15-30°C (Rostami *et al.*, 2009; Rostami, 2011). The pH of the waste can be a limiting factor affecting the distribution and number of worms as earthworms are very sensitive (Ibrahim *et al.*, 2016). Also, low moisture content negatively affect the survival and reproductive rates of earthworms (Wever *et al.*, 2001). Availability of light also influences the vermicomposting process as earthworms have a hostility to bright lights. Ultraviolet rays from intense sunlight can cause partial-to-complete paralysis and fatality of earthworms (Ibrahim *et al.*, 2016). It is noteworthy to mention that the process of vermicomposting is also dependent on its micro or internal environment (inside the compost pile), for which the process conditions/parameters have to be maintained separately with respect to the above-mentioned factors (Bhattacharya and Kim, 2016; Lim *et al.*, 2016; Ganti, 2018).

Although attempts have been made to understand the efficiency of vermicomposting on the biodegradation of different industrial wastes, the potentiality of different types of earthworms in the management of industrial wastes is yet to be fully explored. It is also necessary to understand the influence of various abiotic factors and bulking agents inextricably associated with the process and its process management for a successful implementation of the overall vermi-remediation process. Therefore, the present review was undertaken with the following objectives:

- i. Evaluate the influence of bulking agents, and abiotic factors, and different earthworm species on vermicomposting and its process management.
- ii. Understand the detoxifying mechanism employed by earthworms.

Vermicomposting: an empirical approach in industrial waste management

Bioconversion of industrial wastes or sludges by earthworms is an effective method as it decreases the toxicity of these wastes and may act as an effective alternative to the traditional composting process and other inexpensive techniques (Ndegwa and Thompson, 2001; Bhat *et al.*, 2017).

Importance of bulking agents

Bulking agents are mainly carbon-based particles which add structure to the compost pile and help in controlling the air supply, moisture content, and other vital composting parameters (*e.g.*, C:N ratio, pH, and temperature) (Adhikari *et al.*, 2008; Chang and Chen, 2010; Lim *et al.*, 2016; Karwal and Kaushik, 2020) (Table 1). Examples of some popular bulking agents include cow dung, poultry waste, rabbit manure, sawdust, rice bran, rice husk, sugarcane trash, grass clippings, biochar, and fruit and vegetable waste (Manish *et al.*, 2013). Various bulking agents have mainly shown to induce positive effects on the survivability and reproduction of earthworms during vermicomposting, for instance, Domínguez *et al.* (2000) reported that amendment of paper and carboard mixtures with sewage sludge induced better reproductive rates in *Eisenia andrei* as compared to the control (without bulking agent). Kumar Badhwar *et al.* (2020) demonstrated similar positive results, wherein the amendment of cow dung in the vermicomposting of paper mill sludge and tea waste reported an increased reproducibility rate of *Eisenia fetida.* Studies have also shown that amendment of cow dung and other bulking agents not only supports earthworm biomass and fecundity, but also enhances the quality of final vermicompost (Karmegam *et al.*, 2019).

Augmentation of bulking materials with industrial wastes/sludges have been reported to accelerate the vermicomposting process mainly because of maceration and mixing of such carbon-rich agents in the earthworm gut (Domínguez *et al.*, 1997). The bulking materials are capable of improving or stabilizing the C:N ratio by providing C and reducing the loss of N by ammonia volatilization, which consequently facilitates the bacterial activity during vermicomposting (Domínguez *et al.*, 2000; Rostami, 2011). Bulking agents such as cow dung and sawdust have shown to control the C:N ratio during composting (Singh and Kalamdhad, 2012;

Biruntha *et al.*, 2020). Bulking materials such as biogas slurry and wheat straw were observed to decrease the organic C content and increase the available NPK content in the final composted product (Suthar, 2010). Addition of biochar during composting has shown to reduce the loss of nitrogen content (Dias *et al.*, 2010). Bulking agents help in maintaining pH at an optimum range of 6-8 during composting (Chang and Chen, 2010). Amendment of sugarcane bagasse during the composting of crude oil showed 100% degradation of total petroleum hydrocarbons (TPHs) (Hamzah *et al.*, 2012).

Sl. No.	Bulking agents	Process	Effects	References
1.	Biochar	Composting	Reduction of nitrogen loss	(Dias <i>et al.</i> , 2010)
2.	Clinoptilolite	Composting	High intake of heavy metals and	(Zorpas and
2.	and saw dust	Composing	increase in humic substances	Loizidou, 2008)
3.	Cotton gin and	Composting	Control pH and temperature, and	(Madejón <i>et al</i> .,
	grape marc	composing	enhance compost quality	2001)
,	Cotton waste		Reduce nitrogen loss, enhance	
4.	and maize	Composting	nitrogen fixation, and production of	(Paredes <i>et al.</i> , 1996)
	straw		stabilized organic matter	(0:1111:1)
5.	Cow dung	Vermicomposting	Increase in worm biomass	(Gajalakshmi <i>et al.</i> ,
				2002) (Kaushik and Garg,
6.	Cow dung	Vermicomposting	Reduction in C:N ratio	(Kaushik and Garg, 2003)
		Composting and	Increase in enzymatic activity in	,
7.	Cow dung	vermicomposting	earthworms	(Pramanik, 2010)
		1 0	Stabilize pH, reduce heavy metal	(6 16
8.	Cow dung	Vermicomposting	content, and produce good quality	(Garg and Gupta, 2011a)
	0		compost	2011a)
9.	Cow dung	Vermicomposting	Increase growth and reproductive rate	(Kumar Badhwar <i>et</i>
).	Cow dung	verniteoniposting	in earthworms	<i>al.</i> , 2020)
10.	Cow dung	Vermicomposting	Reduction in C:N ratio and increase	(Biruntha <i>et al.</i> ,
10.	Ŭ	vernieomposeing	in NPK content	2020)
11.	Cow dung and	Composting	Control pH, bulk density, and carbon	(Singh and
	saw dust	1 8	content	Kalamdhad, 2012)
12.	Saw dust	Composting	Reduction of polyaromatic	(Oleszczuk, 2006)
			hydrocarbons	
13.	Grape stalk and olive leaf	Composting	Improve aeration, control temperature, regulate C:N ratio, and	(Alburquerque <i>et al.</i> ,
1.5.		Composing	control pH	2006)
			Reduction in C:N ratio and	(Abdullah <i>et al.</i> ,
14.	Onion peel	Composting	production of mature compost	2013)
		Constant 1	Reduction in pH, total organic	,
15.	Press mud	Composting and	carbon, C:N ratio, and favours growth	(Karwal and Kaushik, 2020)
		vermicomposting	and reproduction of earthworms	Kausiiik, 2020)
16.	Rice husk	Riss hash	Contrological	(Chang and Chen,
10.	KICC NUSK	Composting	Control temperature and moisture	2010)
17.	Rice straw Composting	Decrease in total organic carbon and	(Zhu, 2007)	
1/.	Nice straw	Composing	organic matter	
18.	Saw dust	Composting	Control pH, moisture, temperature,	(Adhikari <i>et al</i> .,
			bulk density, and aeration	2008)

Table 1. Effects of different bulking agents in the composting/vermicomposting process

Nath S et al. (2023). Not Sci Biol 15(2):11490

19.	Star grass and sugarcane bagasse	Composting	Improve pH, moisture, and total organic carbon	(Oviedo-Ocaña <i>et al.</i> , 2015)
20.	Sugarcane trash	Composting	Control pH, moisture, and carbon content	(Goyal <i>et al.</i> , 2005)
21.	Waste paper and plant residue	Composting	Decrease in organic matter, intake of trace metals, decrease in organic C and C:N ratio	(Tian <i>et al.</i> , 2012)

Composting of industrial sludges with amendment of saw dust reported reduction of polyaromatic hydrocarbons (PAHs) (Oleszczuk, 2006). Studies have shown that adding clinoptilolite (a natural zeolite) in the initial mixture helps in taking up of heavy metals, which warrants its efficiency as a bulking agent in the metal remediation of industrial sludges (Zorpas and Loizidou, 2008). Such favourable conditions induced by bulking agents promote the survival of earthworms (Manish *et al.*, 2013; Ibrahim *et al.*, 2016).

Influence of climatic factors

Apart from the influence of different bulking agents, abiotic factors like temperature, moisture/humidity, and light also play an important role in the quality of compost, as well as, the growth and reproductivity of earthworms (Gopal *et al.*, 2004; Tang *et al.*, 2007; Garg and Gupta, 2011b; Zhou *et al.*, 2021) (Table 2).

Abiotic factors	Process	Effects	References
	Composting	Increase in microbial population and efficiency of the process at high temperature	(Chinakwe <i>et al.</i> , 2019)
	Composting	Efficient degradation of tetracyclines and rapid composting at 70 °C	(Yu <i>et al.</i> , 2019)
	Composting	Higher TOC ratio and reduction in C:N ratio at high temperature (46 °C).	(Kianirad <i>et al.</i> , 2010)
	Composting	Higher decomposition activity of microbes and mass reduction of organic matter at mesophilic temperature (35 °C-37 °C)	(Tang <i>et al.</i> , 2007)
	Composting	High protein degradation and high bacterial activity at 54 °C	(Miyatake and Iwabuchi, 2005)
Tamparatura	Composting	Higher degradation of organic matter and conversion of volatile matter at 60 °C	(Nakasaki <i>et al</i> ., 1985)
Temperature	Vermicomposting	High enzymatic activity and increase in total nitrogen, total phosphorus, and total potassium content at 30 °C	(Zhou <i>et al.</i> , 2021)
	Vermicomposting	Decrease in organic matter, high electrical conductivity, and high nitrate content at 25 °C.	(Zhang <i>et al.</i> , 2020)
	Vermicomposting	High organic matter degradation, reduction in C:N ratio, increase in total Kjeldahl nitrogen in winter (low temperature)	(Garg and Gupta, 2011b)
	Vermicomposting	Better growth of earthworms and good quality compost in temperature range 15 °C-25 °C	(Rostami <i>et al.</i> , 2009)
	Vermicomposting	Better vermicompost turnover, number of earthworms (<i>Eudrilus</i> sp.) and worm biomass at low temperature	(Gopal <i>et al.</i> , 2004)

Table 2. Influence of abiotic factors on composting/vermicomposting process

Nath S et al.	(2023). Not Sci Bio	l 15(2):11490
---------------	---------------------	---------------

			(01
	Vermicomposting	Efficient life activity of <i>Eudrilus eugeniae</i> in	(Shagoti <i>et al.</i> ,
		temperature range 25 °C-28 °C	2001)
	Vermicomposting	Efficient activity and reproductivity capacity of	(Amoji <i>et al</i> .,
	vermicomposing	Eudrilus eugeniae at low temperature	1999)
		Decrease in total organic matter, increase in total	
	Composting	nitrogen and better compost quality at 53% moisture	(Li <i>et al.</i> , 2021)
		content	
	Composting	Efficient process activity at initial moisture content	(Yeh <i>et al.</i> , 2020)
	Composing	of 55-70%	
	Composting	High organic matter degradation at 70-75% initial	(Makan <i>et al</i> .,
	Composing	moisture content	2013)
	Composting	Better stability and maturity of the compost at 65-	(Guo <i>et al</i> .,
	Composing	75% moisture content	2012)
Moisture/	Composition	High microbial activity at high moisture content (≥	(Liang <i>et al</i> .,
Humidity	Composting	50%)	2003)
	17	High crude fibre degradation and increase in crude	(Hossen <i>et al</i> .,
	Vermicomposting	protein at 70% moisture content	2022)
	Vaniana	Better growth of earthworms and good quality	(Rostami <i>et al</i> .,
	Vermicomposting	compost in moisture content regime 65-75%	2009)
	V	Higher reduction in C:N ratio, decomposition rate,	(Palsania <i>et al</i> .,
	Vermicomposting	and kinetic reaction rate at $75 \pm 5\%$ moisture content	2008)
		Better vermicompost turnover, number of	(Constant of
	Vermicomposting	earthworms (<i>Eudrilus</i> sp.) and worm biomass at high	(Gopal <i>et al.</i> ,
		relative humidity	2004)
	V	Increase in earthworms' photophobic movement	(Lin <i>et al.</i> , 2018)
Light	Vermicomposting	with increase in light intensity	(LIII <i>et al.</i> , 2018)
		Higher cast productivity rate of <i>Hyperiodrilus</i>	
	Vermicomposting	africanus in red light colour and least emigration rate	(Owa <i>et al.</i> ,
ĩ	- 0	in dark light colour	2008)
		Reduced growth rate and reproductive rate of <i>Eisenia</i>	(Hamman <i>et al.</i> ,
	Vermicomposting	<i>fetida</i> in exposure to high frequency light (UV rays)	2003)
			- /

The investigation on the influence of temperature on vermicomposting showed that earthworms' gut enzymes exhibited higher activity at an optimum temperature of 30 °C. Consequent increment in total NPK was also observed at similar temperature (Zhou et al., 2021). Conversely, Zhang et al. (2020) reported that an optimum temperature of 25 °C is essential for better organic matter degradation, whereas increasing the temperature slightly accelerated the rate of decomposition, mineralization, and nitrification. Microbes identified in a compost pile (mainly Proteo-bacteria and fungi) had greater decomposition activity at mesophilic temperatures (35 °C-37 °C) (Tang et al., 2007). The effectiveness of vermicomposting also depends on seasons. It was observed that organic matter degradation by *Eisenia fetida* was higher in the winter as compared to the summer. Reports also suggested that Eudrilus eugeniae showed efficient activity and reproductive capacity during the colder seasons (Amoji et al., 1999). Gopal et al. (2004) investigated the influence of prevailing weather conditions on the growth and biomass of Eudrilus sp. and the produced vermicompost. It was observed that the vermicompost turnover, number of earthworms, and worm biomass were negatively corelated to atmospheric temperature. Rostami et al. (2009) demonstrated that temperatures maintained in a range of 15 °C-25 °C was optimum for the growth of earthworms as well as the decomposition process. Shagoti et al. (2001) reported that *E. eugeniae* demonstrated efficient life activity in optimum temperatures between 25 °C and 28 °C. A pile temperature below 10 °C might induce stress on the earthworms and result in their mortality.

Likewise, a significant increase in temperature might reduce the activity of the earthworms, resulting in reduced reproductive rate (Ganti, 2018). Hence, temperature should be within the earthworms' tolerance capacity to facilitate biodegradation of sludges (Bhattacharya and Kim, 2016) (Figure 1).

Liang *et al.* (2003) investigated the effect of moisture content on the compost microbial activity during the biodeterioration of sludges. Hossen *et al.* (2022) found that an initial moisture content of 70% was suitable for an efficient vermicomposting. Another study reported the influence of moisture content variation on the kinetic reaction rate of vermicomposting. It was observed that rate of vermicomposting and kinetic reaction rate was maximum at $75 \pm 5\%$ moisture content (Palsania *et al.*, 2008). Yeh *et al.* (2020) reported that an initial moisture regime of 55-70% was more suitable for an effective composting of the wastes. Guo *et al.* (2012) reported that moisture content in the regime of 65-75% was optimum for obtaining a stable and mature compost. Makan *et al.* (2013) also reported that an initial moisture content of 70-75% resulted in a high organic matter degradation during composting. Li *et al.* (2021) demonstrated that an initial moisture content of 53% resulted in a considerable decrease in total organic matter and further facilitated in production of good quality compost. The right amount of moisture can be maintained by employing coarse materials in the compost pile which can absorb oxygen (Ganti, 2018). An optimum moisture content in the regime of 40-55% inside the pile was suitable for vermicomposting of different wastes (Das *et al.*, 2020) (Figure 1). Composting of organic wastes requires a moisture content of 60-70% for successful results.

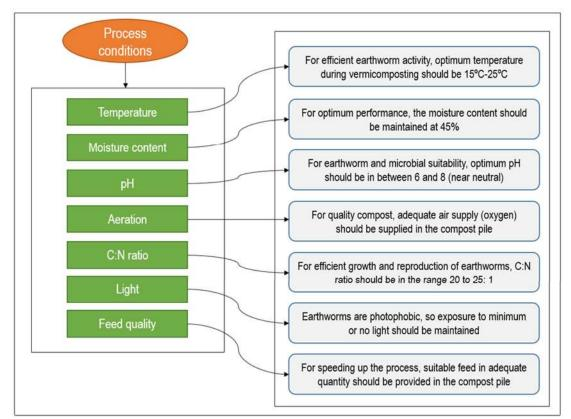


Figure 1. Process conditions maintained during vermicomposting process (modified from: (Bolong and Saad, 2020))

Earthworms are generally photo-sensitive to different light intensity and colour (Lin *et al.*, 2018). It was reported that exposure of *E. fetida* to ultra-violet radiations (high frequency light) resulted in a reduced growth rate and reproductive rate in the species and it significantly decreased cocoon fertility rate by 70% (Hamman

et al., 2003). Additionally, the effect of light colour on the cast productivity as well as the emigration rate of *Hyperiodrilus africanus* was investigated. The results showed that red light colour was the most suitable for cast productivity followed by blue, green, dark, and white. Also, the rate of emigration was least in dark light colour indicating the preference of this earthworm species for that particular colour (Owa *et al.*, 2008). Lin *et al.* (2018) investigated the effect of different monochromatic lights (white light, yellow light, green light, red light, and incandescent light) and light intensity (10 to 270 lx) on the photophobic reaction of earthworms and found that higher light intensity (270 lx) substantially affected the movement of earthworms. From the results, it can be inferred that exposure to high intensity light and different colours of light can considerably affect the movement of earthworms which consequently might affect the vermicomposting process of sludges and prolong its time period.

Process management

During vermicomposting, the process conditions or control measures inside the compost pile are also to be monitored to achieve efficient earthworm activity (Gurav and Pathade, 2011; Manyuchi and Phiri, 2013). Some of the process conditions which are maintained or monitored inside the compost pile include C:N ratio, pH, aeration, churning, pre-treatment etc. (Raut *et al.*, 2008; Getahun *et al.*, 2012; Manyuchi and Phiri, 2013; Das *et al.*, 2020) (Figure 1).

C:N ratio has to be in an appropriate balance to facilitate better degradation by enhancing the microbial activity during the process (Chen *et al.*, 2011). To enhance industrial sludges with low initial C:N ratio, bulking materials with high C:N ratio is often employed (Zhang and Sun, 2016). Ndegwa and Thompson (2000) reported that C:N ratio = 25:1 is optimum for vermicomposting of biosolids. Similarly, Biruntha *et al.* (2020) tested varied feedstocks (C:N ratio range 23 to 70) in an *E. eugenia* based vermicomposting system and found that C:N ratio in the range of 23-30 is adequate for earthworm proliferation and waste degradation. In this regard, vermicomposting of sludges is a scalable process as a lot of bulking agents with wide C:N ratios have often been utilized during the process (Manish *et al.*, 2013; Das *et al.*, 2020).

Most wastes result in an increase of acidic content of the compost pile during vermicomposting, which consequently affects the survival of earthworms (Katiyar *et al.*, 2017). However, earthworms have the ability to maintain the pH by neutralizing both acidic and alkaline feedstocks by producing alkaline exudates and organic acids respectively (Goswami *et al.*, 2014). Singh *et al.* (2005) reported that a high acidic initial substrate pH was unfavourable for vermicomposting, whereas initial substrate pH close to neutral favoured the most for waste stabilization. Amendment of bulking materials helps in maintaining a near neutral pH inside the compost pile (Adhikari *et al.*, 2008; Chang and Chen, 2010).

Maintaining proper air circulation in compost piles is a prerequisite for achieving an enhanced biodegradation rate (Das *et al.*, 2020). In a bench scale experiment, it was observed that augmenting air for a time period of 4-6 hours at a flow rate of 0.62 L/min per kg was ideal for vermicomposting (Palaniappan *et al.*, 2017). Earthworms also maintain themselves a proper aeration in vermibeds by regulating their movement through it (Kaur, 2020). In this regard, bedding helps in maintaining a proper amount of oxygen during the process (Ganti, 2018). Selection of bedding materials plays a crucial role in the vermicomposting process. Besides maintaining optimum oxygen levels, bedding materials provide protection from extremes in temperature, as well as, a consistency in moisture content (Munroe, 2004). They also affect the growth and fecundity of earthworms during vermicomposting, for instance, Abd Manaf *et al.* (2009) studied the influence of two bedding materials (saw dust and newspaper) using biological parameters such as growth rate, number of cocoons, and worm biomass. The results demonstrated that sawdust bedding was better for cocoon production and number of earthworms, while newspaper bedding was better for earthworm biomass production and growth rate.

For maintaining better aeration and transfer of materials in the vermibeds, churning (turning of compost pile) is a common practice which is to be followed. Churning influences the pile thermodynamics and also assist earthworm movement (Getahun *et al.*, 2012) (Figure 2). Abdoli *et al.* (2019) compared the composting efficiency in a static and frequently churned pile and found good microbial biomass and higher earthworm cocoon count in the latter. It also facilitates good porosity and reduces compaction in the vermibeds which is very essential for earthworm growth and proliferation (Bhattacharya and Kim, 2016).

Pre-treatment of sludges in vermicomposting can also influence the duration of the process, survival of earthworms, and nutrient availability. Pre-treatment reduces the process duration and eliminates the harmful pathogens (Ganti, 2018) (Figure 2). The conductivity of the sludges very much affects the process of vermicomposting as earthworms are known to be very sensitive to high conductivity (Gunadi *et al.*, 2002). Thus, sludges or waste materials containing higher salt content should be leached to reduce the salt content. This is mainly achieved by watering the sludges for some period of time during the pre-treatment phase (Kaur, 2020). Singh *et al.* (2021) observed that cellulolytic pre-treatment significantly lessened the earthworm incubation time and reduced C content but increased N availability in the waste. Alshehrei and Ameen (2021) reviewed the usage of chemical pre-treatment in municipal solid waste vermicomposting. Other pre-treatment options like microwave and thermal methods are also possible prior vermicomposting (Amiri *et al.*, 2017; Tayeh *et al.*, 2020).

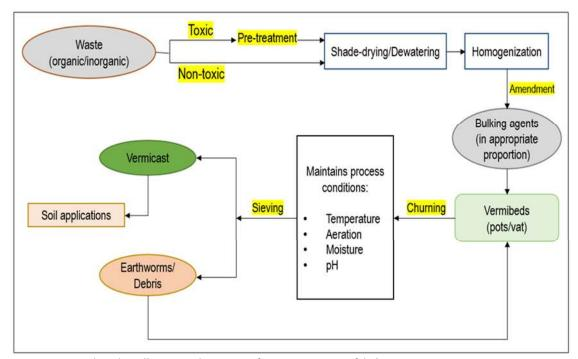


Figure 2. Flow chart illustrating the process of vermicomposting of sludges

Role of different earthworm species in vermiremediation

Often regarded as the intestines of Earth, earthworms play an important role in maintaining soil fertility and in the degradation of wastes (Martin, 1976). Earthworms are mainly categorized into three types depending on the portion of the soil profile that they inhabit, *viz.*, epigeic, endogeic, and anecic (Domínguez, 2018). With regards to vermicomposting, epigeic earthworms are mostly employed in the decomposition process followed by anecic earthworms (Table 3). However, the role of endogeic earthworms in soil organic matter dynamics cannot be overlooked (Das *et al.*, 2020). Generally, earthworms play two very important roles in vermicomposting, *i.e.*, 1) degradation of wastes and 2) production of quality vermicompost (Yadav and, Garg 2013). In this regard, the incorporation and influence of monoculture (use of one species) and polyculture (use of more than one species) techniques in vermicomposting have also been studied (Khwairakpam and Bhargava, 2010). The results of Khwairakpam and Bhargava (2010) demonstrated that the quality and stability of the produced vermicompost from polyculture technique were better than the vermicompost produced from monoculture reactors. Similar results were reported by Hussain *et al.* (2018) who compared the efficiency of kitchen waste vermicomposting by single species (*Eisenia fetida/Eudrilus eugeniae/Perionyx excavatus*) and three in combination. They found higher compost maturity, compost quality, microbial enrichment, and nutrient contents in the vermicompost prepared by polyculture technique.

Epigeic earthworms

Epigeic earthworms are mainly surface dwellers and live in the organic horizon and on or near the soil surface (Domínguez, 2018). They mainly feed on fresh organic matter found in forest litter, litter mound, vegetable and animal debris, etc. (Aira *et al.*, 2008; Domínguez 2018). They exhibit high metabolism and reproductive rates which help them to adapt and survive in changing environmental conditions (Domínguez, 2018). These earthworms play a very important role in degradation of organic matter and enhances the rate of decomposition as well as nutrient turnover (Gomez-Brandon *et al.*, 2011). The influence of epigeic earthworms on soil microbiota is widely varying as they can instigate either an increase or a decrease in microbial biomass (Medina-Sauza *et al.*, 2019).

When it comes to vermicomposting of sludges, epigeic species *E. fetida* have been employed extensively (Domínguez, 2018). Apart from this species, *E. eugeniae* and *Perionyx excavatus* have also been utilized in the vermicomposting process (Gajalakshmi *et al.*, 2001; Suthar, 2006; Ravindran *et al.*, 2015). Other lesser utilized epigeic earthworms include species such as *Dichogaster bolaui* (epi-endogeic species) and *Perionyx simlaensis* (Bhardwaj and Sharma, 2015). Vermicomposting of wastes employing *E. fetida* recorded a significant decrease in pH, organic carbon, C:N ratio, total K and an increase in total N, available P, total Ca, and Mg. Also, heavy metals such as such as Fe, Mn, Zn, Cu, Cr, and Ni in the final vermicompost material were under the permissible levels (Ahmed and Deka, 2022). Reduction of C:N ratio and humification index was reported during the vermicomposting of sludges by *E. fetida* (Boruah *et al.*, 2019). More studies on the vermicomposting potential of *E. fetida* for different sludges and other organic substances have been reported (Garg and Kaushik, 2005; Singh *et al.*, 2010; Hait and Tare, 2012; Bhat *et al.*, 2013; Hanc and Chadimova, 2014; Bhat *et al.*, 2016; Busato *et al.*, 2016; Cunha *et al.*, 2016; Huang *et al.*, 2016; Malińska *et al.*, 2016; Mupambwa *et al.*, 2016; Xie *et al.*, 2016; Ravindran and Mnkeni, 2017).

Reports have shown that *Eisenia andrei* could successfully reduce harmful pathogens such as *Escherichia coli* and *Salmonella* spp. during the vermicomposting of organic wastes (Procházková *et al.*, 2018). Vermicomposting potential of dairy sludge and paper mill sludge by *E. andrei* has been investigated (Elvira et al. 1998). Vermicomposting of lignocellulosic wastes by *E. eugeniae* showed reduction of C:N ratio in the final vermicompost (Pandit *et al.*, 2020). Pressmud vermicomposted by *E. eugeniae* showed a decrease in total organic carbon, C:N ratio, and C:P ratio in the vermicompost (Balachandar *et al.*, 2020). Various other investigations on the efficiency of *E. eugeniae* in vermicomposting of sludges/wastes have also been reported (Lalander *et al.*, 2015; Ravindran *et al.*, 2016; Taeporamaysamai and Ratanatamskul, 2016; Soobhany *et al.*, 2017; Biruntha *et al.*, 2020).

Epigeic species *P. excavatus* has also shown heavy metal accumulation potential for metals such as Cd, Cu, Pb, and Cr during the vermicomposting of sludges. The final produced vermicompost showed a decrease

in total organic carbon, C:N ratio, and C:P ratio and an increase in total NPK content (*Yuvaraj et al.*, 2018). More studies on the efficiency of *P. excavatus* in vermicomposting have been reported (Suthar, 2006; Ananthavalli *et al.* 2019). The potential of *Lumbricus rubellus* (epigeic) in vermicomposting of sludges has also been reported (Azizi et al. 2013; Shah et al. 2015) Vermicomposting of industrial sludges using consortia of different earthworm species has also been investigated. Yuvaraj *et al.* (2020) investigated the efficiency of vermicomposting of textile sludge using two earthworm species *E. eugeniae* and *P. excavatus* and reported good heavy metal accumulation by the earthworms and a significant increase in NPK content in the final product.

Endogeic earthworms

Endogeic earthworms, characterized by little pigmentation, low reproductive rates and long life cycles, live in deeper section of the soil profile and feed mainly on soils enriched with organic matter (Domínguez, 2018). With respect to disturbed soil conditions, they prove themselves to be highly resistant and can survive unfavourable conditions like drought and food shortage (Jouquet *et al.*, 2010; Domínguez, 2018; Das *et al.*, 2020). These earthworms are capable of ingesting a large amount of soil and assimilating greater soil organic matter (Bernard et al. 2012). They are highly diverse as they are found in urban soils to temperate soils (Schlaghamerský and Pižl, 2009; Glasstetter, 2012).

Endogeic earthworms are not extensively used in vermicomposting as compared to the epigeic and anecic earthworms. One possible reason could be that these earthworms are not detrivores for which they do not feed on litter or debris and mostly prefer to live in deeper soil profiles (Das *et al.*, 2020). However, a few studies on the vermicomposting potential of endogeic earthworms have been carried out. For instance, Das *et al.* (2016) investigated vermicomposting of sludges by endogeic species *Metaphire posthuma*. The results showed that there was increment in total NPK availability, stable humic acid C formation, fulvic acid C, and microbial biomass C in the final vermicompost produced. A decrease in total organic carbon and pH was also recorded. Sahariah *et al.* (2015) also investigated the efficiency of *M. posthuma* in vermicomposting of municipal sludges. The results showed that this species was potentially capable of accumulating heavy metals such as Pb, Zn, Mn, and Cu. Moreover, the final vermicompost product recorded an increase in total N and available P, K, and Fe content. Enhancement in humification rate and fulvic/humic acid C was also reported. Reports have also shown the vermicomposting potential of the endogeic species *Pheretima elongata* (Munnoli *et al.*, 2000).

Although other endogeic earthworm species have not been investigated extensively in vermicomposting, but they are equally resourceful when it comes to providing other services such as maintaining soil characteristics and in growth of different plant species (Doube *et al.*, 1997; Hallam *et al.*, 2021). For instance, Doube *et al.* (1997) investigated the ability of two endogeic species *Aporrectodea trapezoides* and *Aporrectodea rosea* in the growth of three crop plants - wheat, barley and faba beans. Bernard *et al.* (2012) reported that *Pontoscolex corethrurus* was capable of inducing a priming effect (stimulation of mineralization of soil organic matter) and subsequently enhancing soil respiration. Another species *Allolobophora chlorotica* has shown accumulation potential for the cationic analogue strontium (Sr) (Morgan et al. 2002). Van Vliet *et al.* (2006) reported that *A. chlorotica* and *Aporrectodea caliginosa* could efficiently accumulate heavy metals such as arsenic, cadmium, and zinc. Eck *et al.* (2015) investigated the priming effect of *A. caliginosa* on young rhizodeposits and old soil organic matter and found that this species induced strong priming effect on old soil organic matter.

Anecic earthworms

Anecic earthworms mainly live in the vertical galleries of the soil profile and feed on soil as well as litter and partially mineralized organic matter (Domínguez, 2018; Das *et al.*, 2020). They mainly come out to the surface at night to feed on surface litter and other partially decomposed matter (Kiyasudeen *et al.*, 2015). Anecic earthworms play a crucial role in accelerating the pedological processes by enhancing decomposition of soil organic matter, nutrient cycling, and soil formation (Kiyasudeen *et al.*, 2015; Gavinelli *et al.*, 2018). Bottinelli et al. (2021) demonstrated that anecic earthworms (Amynthas adexilis) could induce soil generation to counteract the effects of soil erosion. The influence of anecic species Lampito mauritii on soil enzymatic activity in cadmium-amended soils has also been studied, wherein this species by accumulating Cd in their gut reduced the Cd-induced stress in microorganisms resulting in an increased microbial enzymatic activity (Sivakumar et al., 2015). Anecic earthworms, even if not extensively like epigeic earthworms, have been utilized in vermicomposting (Das et al., 2020). Rajadurai et al. (2022) investigated the vermiremediation efficiency L. mauritii on engine oil contaminated soils. The results showed a total reduction of polyaromatic hydrocarbons (PAHs) and total petroleum hydrocarbons (TPHs) by 68.6% and 34.3% respectively. Also, the vermiremediated soils recorded an elevation in the NPK content. Prashija et al. (2017) recorded decrease in pH, organic carbon, C:N ratio, C:P ratio, lignin, cellulose, hemicellulose, and phenol content and increase in NPK and humic content in the final vermicompost produced from lignocellulosic wastes by L. mauritii. Goswami et al. (2014) reported efficient accumulation of heavy metals such as Mn, Zn, Cu, and As by L. mauritii during the vermicomposting of tea factory coal ash. The results also observed reduction of total organic C and pH to neutrality and increase in total N in the final vermicompost. Maity et al. (2008) found that L. mauritii was capable of immobilizing Pb²⁺ and Zn²⁺ in metal treated soils. The final vermicast showed reduction of C:N ratio as a result of reduction of organic C and nitrogen fixation. Available P and K content also increased as a result of worm activity. Banu et al. (2008) investigated the vermicomposting sludges by L. mauritii and found that organic carbon content decreased and total nitrogen increased in the final product. Tripathi and Bhardwaj (2004) studied the decomposition potential of L. mauritii and reported an increase in organic carbon, nitrogen, phosphorus, and potassium content by 14%, 102%, 33% and 42% respectively and decrease in C:N and C:P ratios by 43% and 14% respectively. Gajalakshmi et al. (2001) also investigated the vermicomposting potential of the anecic species Drawida willsi.

- 401	Table 5. Kole of different earthworms in vermicomposting of organic and morganic wastes			
Category	Earthworm species	Wastes (organic/inorga nic)	Effects	References
Epigeic	Eisenia fetida	Patchouli bagasse from oil industry	Decrease in organic C, C:N ratio, C:P ratio and total K, increase in total P and Ca, and heavy metal accumulation	(Ahmed and Deka, 2022)
	Eisenia fetida	Spent drilling fluid from Nature-gas industry	Decrease in total organic C, C:N ratio, and increase in total NPK content	(Wang <i>et al.</i> , 2021)
	Eisenia fetida	Paper mill sludge + citronella bagasse	Reduction of C:N ratio and humification index	(Boruah <i>et al.</i> , 2019)
<i>Eisenia fetida</i> Spent grains from brewery			Decrease in total organic C, and increase in total N and total humic substances	(Saba <i>et al.</i> , 2019)
	Eisenia fetida	Sewage sludge	-	(Malińska <i>et al.</i> , 2016)
	Eisenia fetida	Fruits and vegetable wastes	Decrease in total organic C and increase in total N	(Huang <i>et al</i> ., 2016)
	Eisenia fetida	Tannery sludge	-	(Cunha <i>et al</i> ., 2016)
	Eisenia fetida	Filter cake	Decrease in total organic C and total N	(Busato <i>et al.</i> , 2016)

Table 3. Role of different earthworms in vermicomposting of organic and inorganic wastes

Eisenia fe	etida	Wastewater sludge	Decrease in pH value, total organic C, and C:N ratio, and increase in total available P	(Xie <i>et al.</i> , 2016)
Eisenia fe	etida	Fly ash	Decrease in C:N ratio	(Mupambwa <i>et</i> <i>al.</i> , 2016)
Eisenia fe	etida	Press mud	Decrease in total organic C, C:N ratio, and K content, and increase in N, P, and Na content	(Bhat <i>et al</i> ., 2016)
Eisenia fe	etida	Apple pomace wastes	Increase in available nutrients such as N, P, K, and Mg	(Hanc and Chadimova, 2014)
Eisenia fe	etida	Dyeing sludge	Decrease in electrical conductivity, C:N ratio, organic C, and K content, and increase in N, P, and Na content	(Bhat <i>et al.</i> , 2013)
Eisenia fe	etida	Sewage sludge	Increase in total N and P content, and decrease in metal content	(Hait and Tare, 2012)
Eisenia fe	etida	Beverage sludge	Decrease in electrical conductivity, organic C, and K content, and increase in N, P, and Na content	(Singh <i>et al.</i> , 2010)
Eisenia fe	etida	Textile sludge	Reduction in C:N ratio and increase in N and P content.	(Garg and Kaushik, 2005)
Eisent andre		Apple pomace wastes	Reduction of pathogenic <i>Enterococci</i> and <i>E. coli</i>	(Procházková <i>et</i> <i>al.</i> , 2018)
Eiseni andre		Sewage sludge and kitchen wastes	-	(Hanc and Dreslova, 2016)
Eisent andre		Dairy sludge and paper mill sludge	Increase in N and P content, and low levels of heavy metals	(Elvira <i>et al.</i> , 1998)
Eudril eugeni.		Coir pith	Decrease in organic matter, total organic C, C:N ratio, C:P ratio and total phenolic content, and increase in electrical conductivity, total NPK and Ca content	(Jayakumar <i>et</i> <i>al.</i> , 2022)
Eudril eugeni		Lignocellulosic organic wastes	Stable C:N ratio (15:1)	(Pandit <i>et al</i> ., 2020)
Eudril eugeni		Pressmud	Decrease in pH, total organic carbon, C:N ratio, water-soluble organic C and C:P ratios, and increase in NPK content and microbial population	(Balachandar <i>et</i> <i>al.</i> , 2020)
Eudril eugeni		Biowastes	Decrease inorganic matter content, total organic C, lignin, cellulose, C:N ratio and C:P ratio, and increase in NPK content	(Biruntha <i>et al.</i> , 2020)
Eudril eugeni.		Municipal solid waste	Decrease in C:N ratio	(Soobhany <i>et</i> <i>al.</i> , 2017)
Eudril eugeni	us	Fermented tannery waste	Reduction in heavy metals, total organic C, and an increase in total Kjeldahl N	(Ravindran <i>et al.</i> , 2016)
Eudril eugeni.	lus	Kitchen waste	Decrease in organic matter and organic C, and increase in electrical conductivity and total N, P, and K content	(Taeporamaysa mai and Ratanatamskul, 2016)
Eudril eugeni		Food waste	Increase in total N and decrease in total K	(Lalander <i>et al</i> ., 2015)

	Eudrilus eugeniae	Tannery waste	Decrease in total organic C and C:N ratio	(Ravindran <i>et al.</i> , 2015)
	Perionyx excavatus	Seaweed	Decrease in organic C and increase in NPK content	(Ananthavalli <i>et</i> <i>al.</i> , 2019)
	Perionyx excavatus	Paper mill sludge	Decrease in pH, total organic C, C:N ratio and C:P ratio, and increase in electrical conductivity, total N, total P and total K	(Yuvaraj <i>et al.</i> , 2018)
	Perionyx excavatus	Guar gum industry waste	Decrease in organic C and increase in total N and P content	(Suthar, 2006)
	Perionyx simlaensis	Organic waste	Decrease in C:N ratio	(Bhardwaj and Sharma, 2015)
	Lumbricus rubellus	Sugarcane industry waste	Increase in essential nutrients like N, P, K, Ca, and Na	(Shah <i>et al</i> ., 2015)
	Lumbricus rubellus	Sewage sludge	Decrease in heavy metals Cr, Cd and Pb	(Azizi <i>et al.</i> , 2013)
	Eudrilus eugeniae + Perionyx excavatus	Textile mill wastewater sludge	Decrease in heavy metal content and increase in NPK content	(Yuvaraj <i>et al.</i> , 2020)
Epi- endogeic	Dichogaster bolaui	Organic waste	Decrease in C:N ratio	(Bhardwaj and Sharma, 2015)
Endogeic	Metaphire posthuma	Jute mill waste	Decrease in total organic C and pH, and increase in N, P, and K availability	(Das <i>et al.</i> , 2016)
	Metaphire posthuma	Municipal solid waste	Reduction in pH and total organic C and increase in total N and availability of P, K, and Fe	(Sahariah <i>et al.</i> , 2015)
	Metaphire posthuma	Organic waste	Decrease in C:N ratio	(Bhardwaj and Sharma, 2015)
	Pheretima elongata	Potato peels	-	(Munnoli <i>et al.</i> , 2000)
Anecic	Lampito mauritii	Lignocellulosic organic waste	Decrease in pH, organic C, C:N ratio, C:P ratio, lignin, cellulose, hemicellulose and phenol content, and increase in N, P, K content, dehydrogenase and humic acid	(Prashija <i>et al.</i> , 2017)
	Lampito mauritii	Tea factory coal ash	Decrease in total organic C and increase in total N content and heavy metal accumulation	(Goswami <i>et al.</i> , 2014)
	Lampito mauritii	Metal treated soil	Decrease in C:N ratio and increase in availability of P and K	(Maity <i>et al.</i> , 2008)
	Lampito mauritii	Sago sludge	Decrease in organic C and increase in N and P content	(Banu <i>et al.</i> , 2008)
	Lampito mauritii	Kitchen waste	Decrease in C:N ratio and C:P ratio and increase in N, P and K content	(Tripathi and Bhardwaj, 2004)

Underlying mechanism of earthworms in waste detoxification process

Earthworms are capable of crushing organic materials into smaller fragments with the help of their gut mediated processes. The gut extends from the mouth to the anus and consists of different sections like muscular pharynx, oesophagus, intestines, and associated digestive glands (Figure 3).

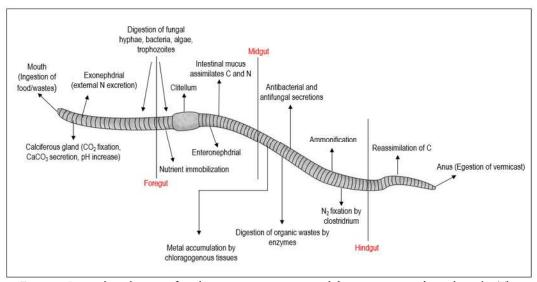


Figure 3. Internal mechanism of earthworms in organic material decomposition and metal uptake. The font in red colour designates the three major sections in an earthworm gut (foregut-frontal region; midgut-middle region, and hindgut-posterior region) (modified from: (Lemtiri *et al.*, 2014))

The gut usually consists of mucus and microbes such as bacteria, protozoa, and fungi which contribute to degradation of organic matter at accelerated rates (Munnoli *et al.*, 2010). The influential grinding mechanism of the earthworm's gut is brought about by the strong ligands produced in the gut and peristalsis (contraction and relaxation) which helps in the movement of food (Carpenter *et al.*, 2007). It is observed that the gut provides a suitable environment for the incubation of microbial colonies (Edwards and Lofty, 1977). The gut microbiota degrade the organic matter through secretion of hydrolytic enzymes (Swati and Hait, 2017). Several digestive enzymes such as protease, invertase, amylase, lipase, cellulase, chitinase, etc., present in the alimentary canal help in the process of decomposition (Edwards, 1988b). Such digestive enzymes decompose organic matter constituents such as cellulose, hemicellulose, lignin, and proteins (Garcia *et al.*, 1992; Lemtiri *et al.*, 2014).

The intestinal mucus of earthworms mainly consists of gluco-proteins and other glucosidic and proteic molecules (Morris, 1985). The nitrogenous compounds present in the mucus significantly enhances the gut microbial activity (Zhang *et al.*, 2000; Lemtiri *et al.*, 2014). The chemical changes of the ingested organic matter are brought about by enzymatic digestion (Sharma, 1994). As a consequence of these processes, aromatic protein compounds in the organic matter decrease, whereas humic acid-like and fulvic acid-like substances increase (Fernández-Gómez *et al.*, 2015). Ingestion of organic materials by earthworms increases the microbial count in the gut up to 1000-fold (Edwards, 1988a). These microbe species are primarily the N-fixing and decomposer type which are excreted out with nutrients as vermicasts (Singleton *et al.*, 2003). Reports suggested that the neutral pH and moist conditions of the foregut of earthworms promoted the growth of microbes capable of digesting cellulose (Lavelle and Gilot, 1994). Singleton *et al.* (2003) reported the presence of hydrocarbon degrading bacteria such as *Pseudomonas alcaligenes* and *Acidobacterium* in the gut of earthworms. Hussain *et al.* (2016) identified and isolated N-fixing and P-solubilizing bacterial strains of the genus *Bacillus, Serratia, Burkholderia*, and *Kluyvera* from the gut of earthworms.

Earthworms enhance the process of mineralization by mixing the fragmented organic matter with mineral particles and microorganisms (Parmelee, 1998). Higher mineralization in the produced vermicasts could be attributed to higher microbial activity and a higher concentration of labile compounds such as soluble carbon and lignin (Coq *et al.*, 2007). Even in the absence of sufficient gut enzymes, they are capable of digesting

organic matter by stimulating soil microbes (Khomyakov *et al.*, 2007; Nechitaylo *et al.*, 2010; Fujii *et al.*, 2012). Primarily, earthworms and microbes stay in a mutualism, wherein earthworms affect the diversity and metabolic activity of microbes and microbes constitute a part of the earthworm diet (Lemtiri *et al.*, 2014). Earthworms play a crucial role in nutrient cycling processes involving C and N (Lemtiri *et al.*, 2014). They play two contrasting roles in regulating organic C dynamics, *viz.*, a) enhancing organic C mineralization by stimulating microbial activity and b) stabilizing organic C by formation of micro and macro aggregates (Angst *et al.*, 2019). They are capable of converting organic matter with relatively wide C:N ratios into forms of lower C:N ratios, which resultantly enhances the nutrient cycling of N (Syers and Springett, 1984).

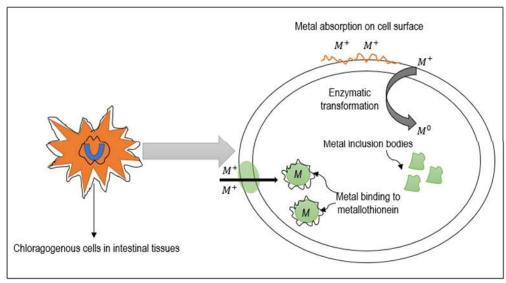


Figure 4. Bioaccumulation and biotransformation of metals in chloragogenous cells (modified from: (Swati and Hait, 2017))

Earthworms are capable of up-taking potentially toxic elements mainly through two pathways – dermal uptake and dietary uptake (Dominguez and Edwards, 2011; Xiao et al., 2021). A higher content of mobile metal fractions is resultantly produced as metals are unbounded from their ions and carbonates because of the digestion of degradable organic matter. These mobile fractions get accumulated in the cutaneous tissues as a stress response of the earthworms (Li et al., 2009; Swati and Hait, 2017). Organic wastes get mineralized and humified to form simpler or short chain organic acids during biodegradation. These newly formed organic acids form stable metal complexes and/or silicate fractions by binding to the available metal content (Hait and Tare, 2012). The earthworms have adapted to the process of metal accumulation by maintaining a balance between uptake and excretion. The rate of metal excretion increases in earthworms overcoming the metal uptake in tissues which helps them survive the metal induced stress conditions (Li et al., 2009; Swati and Hait, 2017). Various metals such as Cd, Pb, Hg, and Zn are stored in the chloragogenous tissues of earthworms (Figure 4) after their accumulation (Song et al., 2014; Goswami et al., 2016). Different factors like metal type and its exposure level, earthworm species and its physiology and age, production of metal chelating proteins, and substrate characteristics influence the metal accumulation potential and binding mechanism of earthworms (Nannoni et al., 2011). The chelation of metals is induced by a low molecular weight protein – metallothionein (MT), wherein this cysteine rich protein chelates metals with the help of their thiol groups and transport them to the chloragogenous tissues (Homa et al., 2016). It has been observed that exposure of earthworms to toxic elements like Cd and Hg up-regulates the expression of MT in the intestine (Maity et al., 2009; Colacevich et al., 2011). However, the metal accumulation potential of earthworms doesn't always correlate with the MT

induction in intestines (Goswami *et al.*, 2016). Interestingly, the induction of other non-MT proteins which are capable of accumulating such toxic elements has been reported, which explains why this incongruity exists (Hussain *et al.*, 2021). Earthworms also accumulate PAHs by dermal absorption and/or intestinal digestion, which are then bio-transformed or biodegraded into more stable harmless compounds (Sinha *et al.*, 2008).

Conclusions

The pollution of toxic constituents originating from industrial wastes or sludges has severely affected the environment and human health. Even though considerable progress has been made in bioremediation of such pollutants, the scope of vermicomposting in remediation of such pollutants is yet to be fully explored. As discussed in this review, several factors are inextricably associated with vermicomposting which could accelerate the biodegradation process of such toxic constituents and render it for large-scale implementation. Empirical studies have shown the positive effects of different bulking agents in vermicomposting which could help in chalking out the suitable bulking materials for vermiremediation of different industrial wastes/sludges. The influence of abiotic factors on vermicomposting and the role of different earthworm species also provides valuable insights for making it a more viable process. It can be suggested that vermiremediation can be made a more scalable process with proper knowledge and understanding of the various co-dependent factors. Thus, this study can be taken as an opportunity where further research investigations can be carried out to fill the gaps in developing the vermiremediation process in management of industrial wastes.

Authors' Contributions

SN: Manuscript writing, editing and review; AQ: Manuscript editing and review; SD: Conceptualization, manuscript editing and review. All authors read and approved the final manuscript.

Ethical approval (for researches involving animals or humans)

Not applicable.

Acknowledgements

The research received funding by University Grants Commission (UGC) of India (Ref: No.30-555/2021 (BSR)).

Conflict of Interests

The authors declare that there are no conflicts of interest related to this article.

References

- Abd Manaf L, Jusoh MLC, Yusoff MK, Ismail THT, Harun R, Juahir H, Jusoff K (2009). Influences of bedding material in vermicomposting process. International Journal of Biology 1(1):81. *https://doi.org/10.5539/ijb.v1n1p81*
- Abdoli MA, Omrani G, Safa M, Samavat S (2019). Comparison between aerated static piles and vermicomposting in producing co-compost from rural organic wastes and cow manure. International Journal of Environmental Science and Technology 16:1551-1562. *https://doi.org/10.1007/s13762-017-1607-5*
- Abdullah N, Chin NL, Mokhtar MN, Taip FS (2013). Effects of bulking agents, load size or starter cultures in kitchenwaste composting. International Journal of Recycling of Organic Waste in Agriculture 2:1-10. https://doi.org/10.1186/2251-7715-2-3
- Adhikari BK, Barrington S, Martinez J, King S (2008). Characterization of food waste and bulking agents for composting. Waste Management 28:795-804. *https://doi.org/10.1016/j.wasman.2007.08.018*
- Ahmed R, Deka H (2022). Vermicomposting of patchouli bagasse-A byproduct of essential oil industries employing *Eisenia fetida*. Environmental Technology & Innovation 25:102232. *https://doi.org/10.1016/j.eti.2021.102232*
- Aira M, Sampedro L, Monroy F, Domínguez J (2008). Detritivorous earthworms directly modify the structure, thus altering the functioning of a microdecomposer food web. Soil Biology and Biochemistry 40:2511-2516. https://doi.org/10.1016/j.soilbio.2008.06.010
- Alburquerque JA, Gonzálvez J, García D, Cegarra J (2006). Effects of bulking agent on the composting of "alperujo", the solid by-product of the two-phase centrifugation method for olive oil extraction. Process Biochemistry 41:127-132. https://doi.org/10.1016/j.procbio.2005.06.006
- Alshehrei F, Ameen F (2021). Vermicomposting: A management tool to mitigate solid waste. Saudi Journal of Biological Sciences 28:3284-3293. https://doi.org/10.1016/j.sjbs.2021.02.072
- Amiri L, Abdoli MA, Gitipour S, Madadian E (2017). The effects of co-substrate and thermal pretreatment on anaerobic
digestion performance. Environmental Technology 38:2352-2361.
https://doi.org/10.1080/09593330.2016.1260643
- Ananthavalli R, Ramadas V, John Paul JA, Selvi BK, Karmegam N (2019). Seaweeds as bioresources for vermicompost production using the earthworm, *Perionyx excavatus* (Perrier). Bioresource Technology 275:394-401. https://doi.org/10.1016/j.biortech.2018.12.091
- Angst G, Mueller CW, Prater I, Angst Š, Frouz J, Jílková V, ... Nierop KG (2019). Earthworms act as biochemical reactors to convert labile plant compounds into stabilized soil microbial necromass. Communications Biology 2:1-7.
- Azizi AB, Lim MPM, Noor ZM, Abdullah N (2013). Vermiremoval of heavy metal in sewage sludge by utilising *Lumbricus rubellus*. Ecotoxicology and Environmental Safety 90:13-20.
- Balachandar R, Baskaran L, Yuvaraj A, Thangaraj R, Subbaiya R, Ravindran B, ... Karmegam N (2020). Enriched pressmud vermicompost production with green manure plants using *Eudrilus eugeniae*. Bioresource Technolology 299:122578. https://doi.org/10.1016/j.biortech.2019.122578
- Banu RJ, Yeom IT, Esakkiraj KN, Lee YW, Vallinayagam S (2008). Biomanagement of sago-sludge using an earthworm, *Lampito mauritii*. Journal of Environmental Biology 29:753-757.
- Bernard L, Chapuis-Lardy L, Razafimbelo T, Razafindrakoto M, Pablo AL, Legname E, ... Chotte J (2012). Endogeic earthworms shape bacterial functional communities and affect organic matter mineralization in a tropical soil. The ISME Journal 6:213-222. https://doi.org/10.1038/ismej.2011.87
- Bhardwaj P, Sharma RK (2015). Vermicomposting efficiency of earthworm species from eastern Haryana. Journal of Entomology and Zoology Studies 3:191-195.
- Bhat SA, Singh J, Singh K, Vig AP (2017). Genotoxicity monitoring of industrial wastes using plant bioassays and management through vermitechnology: A review. Agriculture and Natural Resources 51:325-337. https://doi.org/10.1016/j.anres.2017.11.002
- Bhat SA, Singh J, Vig AP (2013). Vermiremediation of dyeing sludge from textile mill with the help of exotic earthworm *Eisenia fetida* Savigny. Environmental Science and Pollution Research 20:5975-5982. *https://doi.org/10.1007/s11356-013-1612-2*
- Bhat SA, Singh J, Vig AP (2016). Effect on growth of earthworm and chemical parameters during vermicomposting of pressmud sludge mixed with cattle dung mixture. Procedia Environmental Sciences 35:425-434. https://doi.org/10.1016/j.proenv.2016.07.025

- Bhattacharya SS, Kim K-H (2016). Utilization of coal ash: Is vermitechnology a sustainable avenue? Renewable and Sustainable Energy Reviews 58:1376-1386. *https://doi.org/10.1016/j.rser.2015.12.345*
- Bilal M, Iqbal HMN (2020). Microbial bioremediation as a robust process to mitigate pollutants of environmental concern. Case Studies in Chemical and Environmental Engineering 2:100011. https://doi.org/10.1016/j.cscee.2020.100011
- Biruntha M, Karmegam N, Archana J, Selvi BK, Paul JA, Balamuralikrishnan B, ... Ravindran B (2020). Vermiconversion of biowastes with low-to-high C/N ratio into value added vermicompost. Bioresource Technology 297:122398. https://doi.org/10.1016/j.biortech.2019.122398
- Biswas JK, Banerjee A, Majumder S, Bolan N, Seshadri B, Dash MC (2019). New extracellular polymeric substance producing enteric bacterium from earthworm, *Metaphire posthuma*: modulation through culture conditions. In Proceedings of the Zoological Society, Springer India 72:160-170.
- Biswas JK, Banerjee A, Sarkar B, Sarkar D, Sarkar SK, Rai M, Vithanage M (2020). Exploration of an extracellular polymeric substance from earthworm gut bacterium (*Bacillus licheniformis*) for bioflocculation and heavy metal removal potential. Applied Sciences 10(1):349. https://doi.org/10.3390/app10010349
- Bolong N, Saad I (2020). Characterization of university residential and canteen solid waste for composting and vermicomposting development. In: Green Engineering for Campus Sustainability. Springer, pp 193-206.
- Boruah T, Barman A, Kalita P, Lahkar J, Deka H (2019). Vermicomposting of citronella bagasse and paper mill sludge mixture employing *Eisenia fetida*. Bioresource Technology 294:122147. https://doi.org/10.1016/j.biortech.2019.122147
- Bottinelli N, Maeght JL, Pham RD, Valentin C, Rumpel C, Pham QV, ... Zaiss R (2021). Anecic earthworms generate more topsoil than they contribute to erosion – Evidence at catchment scale in northern Vietnam. CATENA 201:105186. https://doi.org/10.1016/j.catena.2021.105186
- Brockway DG, Urie DH (1983). Determining sludge fertilization rates for forests from nitrate-N in leachate and groundwater. American Society of Agronomy, Crop Science Society of America, and Soil Science Society of America 12:487-492.
- Busato JG, Papa G, Canellas LP, Adani F, de Oliveira AL, Leão TP (2016). Phosphatase activity and its relationship with physical and chemical parameters during vermicomposting of filter cake and cattle manure. Journal of the Science of Food and Agriculture 96:1223-1230. *https://doi.org/10.1002/jsfa.7210*
- Carpenter D, Hodson ME, Eggleton P, Kirk C (2007). Earthworm induced mineral weathering: preliminary results. European Journal of Soil Biology 43:S176-S183. *https://doi.org/10.1016/j.ejsobi.2007.08.053*
- Chang JI, Chen YJ (2010). Effects of bulking agents on food waste composting. Bioresource Technology 101:5917-5924. https://doi.org/10.1016/j.biortech.2010.02.042
- Chen L, De Haro MM, Moore A, Falen C (2011). The composting process: dairy compost production and use in Idaho CIS 1179. Univ Idaho.
- Chinakwe EC, Ibekwe VI, Ofoh MC, Nwogwugwu NU, Adeleye SA, Chinakwe PO, ... Ihejirika CE (2019). Effect of temperature changes on the bacterial and fungal succession patterns during composting of some organic wastes in greenhouse. Journal of Advances in Microbiology 15:1-10. http://dx.doi.org/10.9734/jamb/2019/v15i130075
- Colacevich A, Sierra MJ, Borghini F, Millán R, Sanchez-Hernandez JC (2011). Oxidative stress in earthworms short- and long-term exposed to highly Hg-contaminated soils. Journal of Hazardous Materials 194:135-143. https://doi.org/10.1016/j.jhazmat.2011.07.091
- Costa OY, Raaijmakers JM, Kuramae EE (2018). Microbial extracellular polymeric substances: ecological function and impact on soil aggregation. Frontiers in Microbiology 9:1636. https://doi.org/10.3389/fmicb.2018.01636
- Coq S, Barthès BG, Oliver R, Rabary B, Blanchart E (2007). Earthworm activity affects soil aggregation and organic matter dynamics according to the quality and localization of crop residues—an experimental study (Madagascar). Soil Biology and Biochemistry 39:2119-2128. http://dx.doi.org/10.1016/j.soilbio.2007.03.019
- Cunha AH, Brasil EP, Ferreira RB, Vieira JA, Araújo CS, Silva SM (2016). Vermicompost of tannery sludge and sewage as conditioners soil with grown tomato. African Journal of Agricultural Research 11:4086-4091. http://dx.doi.org/10.5897/AJAR2016.11530
- Da Silva S, Fernandes F, Soccol VT, Morita DM (2007). Main contaminants in sludge. In: Vitorio C, Von Sperling M, Fernandes F (Eds). Sludge Treatment and Disposal 6:31-47.

- Das S, Deka P, Goswami L, Sahariah B, Hussain N, Bhattacharya SS (2016). Vermiremediation of toxic jute mill waste employing *Metaphire posthuma*. Environmental Science and Pollution Research 23:15418-15431. https://doi.org/10.1007/s11356-016-6718-x
- Das S, Goswami L, Bhattacharya SS (2020). Vermicomposting: earthworms as potent bioresources for biomass conversion. In: Current Developments in Biotechnology and Bioengineering, Elsevier, pp 79-102.
- Dias BO, Silva CA, Higashikawa FS, Roig A, Sánchez-Monedero MA (2010). Use of biochar as bulking agent for the composting of poultry manure: Effect on organic matter degradation and humification. Bioresource Technology 101:1239-1246. https://doi.org/10.1016/j.biortech.2009.09.024
- Domínguez J (2018). Earthworms and vermicomposting. IntechOpen London (UK).
- Domínguez J, Briones MJI, Mato S (1997). Effect on the diet on growth and reproduction of *Eisenia andrei* (Oligochaeta, Lumbricidae). Pedobiologia (Jena) 41:566.
- Dominguez J, Edwards CA (2011). Biology and ecology of earthworm species used for vermicomposting. Vermiculture Technol earthworms, Organic waste Environmental Management CRC Press Boca Raton, pp 27-40.
- Domínguez J, Edwards CA, Webster M (2000). Vermicomposting of sewage sludge: Effect of bulking materials on the growth and reproduction of the earthworm *Eisenia andrei*. Pedobiologia (Jena) 44:24-32. https://doi.org/10.1078/S0031-4056(04)70025-6
- Doube BM, Williams PML, Willmott PJ (1997). The influence of two species of earthworm (Aporrectodea trapezoides and Aporrectoedea rosea) on the growth of wheat, barley and faba beans in three soil types in the greenhouse. Soil Biology and Biochemistry 29:503-509. *https://doi.org/10.1016/S0038-0717(96)00037-5*
- Eck T, Potthoff M, Dyckmans J, Wichern F, Joergensen RG (2015). Priming effects of *Aporrectodea caliginosa* on young rhizodeposits and old soil organic matter following wheat straw addition. European Journal of Soil Biology 70:38-45. https://doi.org/10.1016/j.ejsobi.2015.07.002
- Edwards CA, Lofty JR (1988a). Examines the earthworm through morphology, taxonomy, biology and look at its environmental role. Earthworms in waste and environmental management. SPB Academic Publ. Co, The Hague, 21-31.
- Edwards CA (1988b). Breakdown of animal, vegetable and industrial organic wastes by earthworms. Earthworms in waste and environmental management by Clive A Edwards Edward F Neuhauser.
- Edwards CA, Lofty JR (1977). Biology of Earthworms. Chapman and Hall. London, UK.
- Elvira C, Sampedro L, Benítez E, Nogales R (1998). Vermicomposting of sludges from paper mill and dairy industries with *Eisena andrei*: A pilot-scale study. Bioresource Technology 63:205-211. https://doi.org/10.1016/S0960-8524(97)00145-4.
- Fernández-Gómez MJ, Nogales R, Plante A, Plaza C, Fernández JM (2015). Application of a set of complementary techniques to understand how varying the proportion of two wastes affects humic acids produced by vermicomposting. Waste Management 35:81-88. https://doi.org/10.1016/j.wasman.2014.09.022
- Filali-Meknassi Y, Tyagi RD, Surampalli RY, Barata C, Riva MC (2004). Endocrine-disrupting compounds in wastewater, sludge-treatment processes, and receiving waters: overview. Practice Periodical of Hazardous, Toxic, and Radioactive Waste Management 8. https://doi.org/10.1061/(ASCE)1090-025X(2004)8:1(39)
- Fujii K, Ikeda K, Yoshida S (2012). Isolation and characterization of aerobic microorganisms with cellulolytic activity in the gut of endogeic earthworms. Int Microbiology 15:121-130. https://doi.org/10.2436/20.1501.01.165
- Gajalakshmi S, Ramasamy E V, Abbasi SA (2002). High-rate composting-vermicomposting of water hyacinth (*Eichhornia crassipes*, Mart. Solms). Bioresource Technology 83:235-239. https://doi.org/10.1016/S0960-8524(01)00216-4
- Gajalakshmi S, Ramasamy E V, Abbasi SA (2001). Potential of two epigeic and two anecic earthworm species in vermicomposting of water hyacinth. Bioresource Technology 76:177-181. https://doi.org/10.1016/s0960-8524(00)00133-4
- Ganti S (2018). Vermicomposting. International Journal of Waste Resources 08:8-11. https://doi.org/10.4172/2252-5211.1000342
- Garcia C, Hernandez T, Costa F, Ceccanti B, Ciardi C (1992). Changes in ATP content, enzyme activity and inorganic nitrogen species during composting of organic wastes. Canadian Journal of Soil Science 72:243-253. https://doi.org/10.4141/cjss92-023

- Garg VK, Gupta R (2011a). Optimization of cow dung spiked pre-consumer processing vegetable waste for vermicomposting using *Eisenia fetida*. Ecotoxicology and Environmental Safety 74:19-24. https://doi.org/10.1016/j.ecoenv.2010.09.015
- Garg VK, Gupta R (2011b). Effect of temperature variations on vermicomposting of household solid waste and fecundity of *Eisenia fetida*. Bioremediation Journal 15:165-172. *https://doi.org/10.1080/10889868.2011.598487*
- Garg VK, Kaushik P (2005). Vermistabilization of textile mill sludge spiked with poultry droppings by an epigeic earthworm *Eisenia foetida*. Bioresource Technology 96:1063-1071. https://doi.org/10.1016/j.biortech.2004.09.003
- Gavinelli F, Barcaro T, Csuzdi C, Blakemore RJ, Marchan DF, De Sosa I... Toniello V (2018). Importance of large, deepburrowing and anecic earthworms in forested and cultivated areas (vineyards) of northeaster Italy. Applied Soil Ecology 123:751-774. http://dx.doi.org/10.1016/j.apsoil.2017.07.012
- Getahun T, Nigusie A, Entele T, Van Gerven T, Van der Bruggen B (2012). Effect of turning frequencies on composting biodegradable municipal solid waste quality. Resources, Conservation and Recycling 65:79-84. https://doi.org/10.1016/j.resconrec.2012.05.007
- Glasstetter M (2012). Earthworm diversity in urban habitats of Basel (North-western Switzerland) (Oligochaeta: Lumbricidae). Zoology in the Middle East 58:95-102. *https://doi.org/10.1080/09397140.2012.10648989*
- Gomez-Brandon M, Aira M, Lores M, Domínguez J (2011). Epigeic earthworms exert a bottleneck effect on microbial communities through gut associated processes. PLoS One 6:e24786. https://doi.org/10.1371/journal.pone.0024786
- Gopal M, Gupta A, Thomas G V (2004). Optimum weather conditions for efficient vermicomposting of coconut leaves by *Eudrilus* sp. in coastal tract of Kerala.
- Goswami L, Pratihar S, Dasgupta S, Bhattacharyya P, Mudoi P, Bora J, ... Kim KH (2016). Exploring metal detoxification and accumulation potential during vermicomposting of Tea factory coal ash: sequential extraction and fluorescence probe analysis. Scientific Reports 6:1-13. https://doi.org/10.1038/srep30402
- Goswami L, Sarkar S, Mukherjee S, Das S, Barman S, Raul P... Bhattacharya SS (2014). Vermicomposting of Tea Factory Coal Ash: Metal accumulation and metallothionein response in *Eisenia fetida* (Savigny) and *Lampito mauritii* (Kinberg). Bioresourve Technology 166:96-102. https://doi.org/10.1016/j.biortech.2014.05.032
- Goyal S, Dhull SK, Kapoor KK (2005). Chemical and biological changes during composting of different organic wastes and assessment of compost maturity. Bioresource Technology 96:1584-1591. https://doi.org/10.1016/j.biortech.2004.12.012
- Gruber C, Stürzenbaum S, Gehrig P, Sack R, Hunziker P, Berger B, Dallinger R (2000). Isolation and characterization of a self-sufficient one-domain protein. European Journal of Biochemistry 267:573-582. https://doi.org/10.1046/j.1432-1327.2000.01035.x
- Gunadi B, Blount C, Edwards CA (2002). The growth and fecundity of *Eisenia fetida* (Savigny) in cattle solids precomposted for different periods. Pedobiologia 46(1):15-23. https://doi.org/10.1078/0031-4056-00109
- Guo R, Li G, Jiang T, Schuchardt F, Chen T, Zhao Y, Shen Y (2012). Effect of aeration rate, C/N ratio and moisture content on the stability and maturity of compost. Bioresource Technology 112:171-178. https://doi.org/10.1016/j.biortech.2012.02.099
- Gurav M V, Pathade GR (2011). Production of vermicompost from temple waste (Nirmalya): A case study. Universal Journal of Environmental Research and Technology 1:182-192.
- Hait S, Tare V (2012). Transformation and availability of nutrients and heavy metals during integrated composting– vermicomposting of sewage sludges. Ecotoxicology and Environmental Safety 79:214-224. https://doi.org/10.1016/j.ecoenv.2012.01.004
- Hallam J, Holden J, Robinson DA, Hodson ME (2021). Effects of winter wheat and endogeic earthworms on soil physical and hydraulic properties. Geoderma 400:115126. *https://doi.org/10.1016/j.geoderma.2021.115126*
- Hamman A, Momo FR, Duhour A, Falco L, Sagario MC, Cuadrado ME (2003). Effect of UV radiation on *Eisenia fetida* populations: The 7th international symposium on earthworm ecology · Cardiff · Wales · 2002. Pedobiologia (Jena) 47:842-845. *https://doi.org/10.1078/0031-4056-00269*
- Hamzah A, Md salleh S, Lee S, Sarmani S (2012). Bioaugmentation of microbial consortia and supplementation of bulking agents in removal of crude oil from soil. In: Microbes in Applied Research: Current Advances and Challenges. pp 39-43.

- Hanc A, Chadimova Z (2014). Nutrient recovery from apple pomace waste by vermicomposting technology. Bioresource Technology 168:240-244. https://doi.org/10.1016/j.biortech.2014.02.031
- Hanc A, Dreslova M (2016). Effect of composting and vermicomposting on properties of particle size fractions. Bioresource Technology 217:186-189. https://doi.org/10.1016/j.biortech.2016.02.058
- Harper EH (1905). Reactions to light and mechanical stimuli in the earthworm *Perichaeta bermudensis* (Beddard). Biological Bulletin 10:17-34. *https://doi.org/10.2307/1535582*
- Hickman ZA, Reid BJ (2008). Earthworm assisted bioremediation of organic contaminants. Environment International 34:1072-1081. *https://doi.org/10.1016/j.envint.2008.02.013*
- Homa J, Stürzenbaum SR, Kolaczkowska E (2016). Metallothionein 2 and heat shock protein 72 protect Alloloophora chlorotica from cadmium but not nickel or copper exposure: body malformation and coelomocyte functioning. Archives of Environmental Contamination and Toxicology 71:267-277. https://doi.org/10.1007/s00244-016-0276-6
- Hossen MS, Khan MR, Azad MA, Hashem MA, Bhuiyan MK, Rahman MM (2022). Effects of moisture content on the quality of vermicompost produced from cattle manure. Bangladesh Journal of Animal Science 51:40-46. https://doi.org/10.3329/bjas.v51i2.60493
- Huang K, Xia H, Li F, Wei Y, Cui G, Fu X, Chen X (2016). Optimal growth condition of earthworms and their vermicompost features during recycling of five different fresh fruit and vegetable wastes. Environmental Science and Pollution Research 23:13569-13575. https://link.springer.com/article/10.1007/s11356-016-6848-1
- Hussain N, Chatterjee SK, Maiti TK, Goswami L, Das S, Deb U, Bhattacharya SS (2021). Metal induced nonmetallothionein protein in earthworm: A new pathway for cadmium detoxification in chloragogenous tissue. Journal of Hazardous Materials 401:123357. https://doi.org/10.1016/j.jhazmat.2020.123357
- Hussain N, Das S, Goswami L, Das P, Sahariah B, Bhattacharya SS (2018). Intensification of vermitechnology for kitchen vegetable waste and paddy straw employing earthworm consortium: assessment of maturity time, microbial community structure, and economic benefit. Journal of Cleaner Production 182:414-26. https://doi.org/10.1016/j.jclepro.2018.01.241
- Hussain N, Singh A, Saha S, Kumar MV, Bhattacharyya P, Bhattacharya SS (2016). Excellent N-fixing and P-solubilizing traits in earthworm gut-isolated bacteria: a vermicompost based assessment with vegetable market waste and rice straw feed mixtures. Bioresource Technology 222:165-174. https://doi.org/10.1016/j.biortech.2016.09.115
- Ibrahim MH, Quaik S, Ismail SA (2016). Optimal conditions and environmental factors involved in breeding earthworms for vermicomposting. In: Prospects of Organic Waste Management and the Significance of Earthworms. Springer, pp 147-165. http://dx.doi.org/10.1007/978-3-319-24708-3_7
- Jayakumar M, Emana AN, Subbaiya R, Ponraj M, Kumar KK, Muthusamy G, Kim W, Karmegam N (2022). Detoxification of coir pith through refined vermicomposting engaging *Eudrilus eugeniae*. Chemosphere 291:132675. https://doi.org/10.1016/j.chemosphere.2021.132675
- Johnson OA, Affam AC (2019). Petroleum sludge treatment and disposal: A review. Environmental Engineering Research 24:191-201. https://doi.org/10.4491/EER.2018.134
- Jouquet P, Plumere T, Thu TD, Rumpel C, Duc TT, Orange D (2010). The rehabilitation of tropical soils using compost and vermicompost is affected by the presence of endogeic earthworms. Applied Soil Ecology 46:125-133. http://dx.doi.org/10.1016/j.apsoil.2010.07.002
- Karmegam N, Vijayan P, Prakash M, Paul JAJ (2019). Vermicomposting of paper industry sludge with cow dung and green manure plants using *Eisenia fetida*: A viable option for cleaner and enriched vermicompost production. Journal of Cleaner Production 228:718-728. http://dx.doi.org/10.1016/j.jclepro.2019.04.313
- Karwal M, Kaushik A (2020). Co-composting and vermicomposting of coal fly-ash with press mud: changes in nutrients, micro-nutrients and enzyme activities. Environmental Technology & Innovation 18:100708. https://doi.org/10.1016/j.eti.2020.100708
- Katiyar RB, Suresh S, Sharma AK (2017). A review on vermicomposting of different leaf litters. In: Biofuels and Bioenergy (BICE2016) International Conference, Bhopal, India, 23-25 February 2016. Springer International Publishing., pp 305-312. http://dx.doi.org/10.1007/978-3-319-47257-7_28
- Kaur T (2020). Vermicomposting: An effective option for recycling organic wastes. Organic Agriculture 1-10. https://doi.org/10.5772/intechopen.91892

- Kaushik P, Garg VK (2003). Vermicomposting of mixed solid textile mill sludge and cow dung with the epigeic earthworm *Eisenia foetida*. Bioresource Technology 90:311-316. *https://doi.org/10.1016/S0960-8524(03)00146-9*
- Khan MB, Cui X, Jilani G, Lazzat U, Zehra A, Hamid Y, ... He Z (2019). *Eisenia fetida* and biochar synergistically alleviate the heavy metals content during valorization of biosolids via enhancing vermicompost quality. Science of the Total Environment 684:597-609. *https://doi.org/10.1016/j.scitotenv.2019.05.370*
- Khare NSA, Bhargava DS, Bhattacharya S (2005). Effect of initial substrate pH on vermicomposting using *Perionyx* excavatus (Perrier, 1872). Applied Ecology and Environmental Research 4:85-97. http://dx.doi.org/10.15666/aeer/0401_085097
- Khomyakov NV, Kharin SA, Nechitailo TY, Golyshin PN, Kurakov AV, Byzov BA, Zvyagintsev DG (2007). Reaction of microorganisms to the digestive fluid of earthworms. Microbiology 76:45-54. https://doi.org/10.1134/S0026261707010079
- Khwairakpam M, Bhargava R (2010). Vermicomposting of cattle manure using mono-and polycultures of three earthworm species. Dynamic Soil, Dynamic Plant 4(1):89-95.
- Kianirad M, Muazardalan M, Savaghebi G, Farahbakhsh M, Mirdamadi S (2010). Effects of temperature treatment on corn cob composting and reducing of composting time: a comparative study. Waste Management Resource 28:882-887. https://doi.org/10.1177/0734242x09342359
- Kiyasudeen K, Ibrahim MH, Quaik S, Ismail SA (2015). Prospects of organic waste management and the significance of earthworms. Springer.
- Kommineni S, Zoeckler J, Stocking A, Liang PS, Flores A, Rodriguez R, Brown T, Brown A (2000). 3.0 Advanced oxidation processes. Centre for groundwater restoration and protection national water research institute.
- Krishnan S, Zulkapli NS, Kamyab H, Taib SM, Din MF, Abd Majid Z, ... Chelliapan S (2021). Current technologies for recovery of metals from industrial wastes: An overview. Environmental Technology & Innovation 22:101525. https://doi.org/10.1016/j.eti.2021.101525
- Kumar Badhwar V, Singh S, Singh B (2020). Biotransformation of paper mill sludge and tea waste with cow dung using vermicomposting. Bioresource Technology 318:124097. *https://doi.org/10.1016/j.biortech.2020.124097*
- Lalander CH, Komakech AJ, Vinnerås B (2015). Vermicomposting as manure management strategy for urban smallholder animal farms-Kampala case study. Waste Management 39:96-103. https://doi.org/10.1016/j.wasman.2015.02.009
- Lavelle P, Gilot C (1994). Priming effects of macroorganisms on microflora: a key process of soil function. Beyond the Biomass 176-181.
- Lee LH, Wu TY, Shak KP, Lim SL, Ng KY, Nguyen MN, Teoh WH (2018). Sustainable approach to biotransform industrial sludge into organic fertilizer via vermicomposting: A mini-review. Journal of Chemical Technology & Biotechnology 93:925-935. https://doi.org/10.1002/jctb.5490
- Lemtiri A, Colinet G, Alabi T, Cluzeau D, Zirbes L, Haubruge É, Francis F (2014). Impacts of earthworms on soil components and dynamics. A review. Biotechnol Agron Société Environ 18.
- Li L, Wu J, Tian G, Xu Z (2009). Effect of the transit through the gut of earthworm (*Eisenia fetida*) on fractionation of Cu and Zn in pig manure. Journal of Hazardous Materials 167:634-640. https://doi.org/10.1016/j.jhazmat.2009.01.013
- Li MX, He XS, Tang J, Li X, Zhao R, Tao YQ, Wang C, Qiu ZP (2021). Influence of moisture content on chicken manure stabilization during microbial agent-enhanced composting. Chemosphere 264:128549. https://doi.org/10.1016/j.chemosphere.2020.128549
- Liang C, Das KC, McClendon RW (2003). The influence of temperature and moisture contents regimes on the aerobic microbial activity of a biosolids composting blend. Bioresource Technology 86:131-137. https://doi.org/10.1016/S0960-8524(02)00153-0
- Lim SL, Lee LH, Wu TY (2016). Sustainability of using composting and vermicomposting technologies for organic solid waste biotransformation: recent overview, greenhouse gases emissions and economic analysis. Journal of Cleaner Production 111:262-278. https://doi.org/10.1016/j.jclepro.2015.08.083
- Lin J, Liu Z, Xing H, Luo S, Yuan Q, Cao H (2018). Earthworm photophobic movement under different light conditions and quantitative analysis of mechanical separating vermicompost parameters. Transactions of the Chinese Society of Agricultural Engineering 34:235-241. http://dx.doi.org/10.11975/j.issn.1002-6819.2018.02.032

- Liu L, Bilal M, Duan X, Iqbal HMN (2019). Mitigation of environmental pollution by genetically engineered bacteria Current challenges and future perspectives. Science of the Total Environment 667:444-454. https://doi.org/10.1016/j.scitotenv.2019.02.390
- Madejón E, Díaz MJ, López R, Cabrera F (2001). Co-composting of sugarbeet vinasse: influence of the organic matter nature of the bulking agents used. Bioresource Technology 76:275-278. https://doi.org/10.1016/s0960-8524(00)00126-7
- Maity S, Bhattacharya S, Chaudhury S (2009). Metallothionein response in earthworms *Lampito mauritii* (Kinberg) exposed to fly ash. Chemosphere 77:319-324. *https://doi.org/10.1016/j.chemosphere.2009.07.011*
- Maity S, Padhy PK, Chaudhury S (2008). The role of earthworm *Lampito mauritii* (Kinberg) in amending lead and zinc treated soil. Bioresource Technology 99:7291-7298. *https://doi.org/10.1016/j.biortech.2007.12.079*
- Makan A, Assobhei O, Mountadar M (2013). Effect of initial moisture content on the in-vessel composting under air pressure of organic fraction of municipal solid waste in Morocco. Iranian Journal of Environmental Health Science & Engineering 10:1-9. https://doi.org/10.1186%2F1735-2746-10-3
- Malińska K, Zabochnicka-Świątek M, Cáceres R, Marfa O (2016). The effect of precomposted sewage sludge mixture amended with biochar on the growth and reproduction of *Eisenia fetida* during laboratory vermicomposting. Ecological Engineering 90:35-41. *https://doi.org/10.1016/j.ecoleng.2016.01.042*
- Manish B, Richa G, Archana T (2013). Implementation of bulking agents in composting: a review. J Journal of Bioremediation and Biodegradation 4:7. *http://dx.doi.org/10.4172/2155-6199.1000205*
- Manyuchi MM, Phiri A (2013). Vermicomposting in solid waste management: a review. International Journal of Scientific Engineering and Technology 2:1234-1242.
- Manzetti S, van der Spoel D (2015). Impact of sludge deposition on biodiversity. Ecotoxicology 24:1799-1814. https://doi.org/10.1007/s10646-015-1530-9
- Martin NA (1976). Effect of four insecticides on the pasture ecosystem: V. Earthworms (Oligochaeta: Lumbricidae) and arthropoda extracted by wet sieving and salt flotation. New Zealand Journal of Agricultural Research 19:111-115. https://doi.org/10.1080/00288233.1976.10421053
- Medina-Sauza RM, Álvarez-Jiménez M, Delhal A, Reverchon F, Blouin M, Guerrero-Analco JA, ... Barois I (2019). Earthworms building up soil microbiota, a review. Frontiers in Environmental Science 7:81. https://doi.org/10.3389/fenvs.2019.00081
- Minelgaité A, Liobikiené G (2019). Waste problem in European Union and its influence on waste management behaviours. Science of the Total Environment 667:86-93. *https://doi.org/10.1016/j.scitotenv.2019.02.313*
- Miyatake F, Iwabuchi K (2005). Effect of high compost temperature on enzymatic activity and species diversity of culturable bacteria in cattle manure compost. Bioresource Technology 96:1821-1825. https://doi.org/10.1016/j.biortech.2005.01.005
- Morgan JE, Richards SPG, Morgan AJ (2002). Contrasting accumulative patterns of two cationic analogues, Ca and Sr, in ecophysiologically contrasting earthworm species (*Aporrectodea longa* and *Allolobophora chlorotica*) from the field. Applied Soil Ecology 21:11-22. http://dx.doi.org/10.1016/S0929-1393(02)00041-0
- Morris GM (1985). Secretory cells in the clitellar epithelium of *Eisenia foetida* (Annelida, Oligochaeta): a histochemical and ultrastructural study. Journal of Morphology 185:89-100. https://doi.org/10.1002/jmor.1051850107
- Munnoli PM, Arora JK, Sharma SK (2000). Organic waste management through vermiculture: A case study of Pepsi Foods Channoo Punjab. Waste Resour Recycl Dev World, Sapana Print Work Kolkatta 203-208.
- Munnoli PM, Da Silva JAT, Saroj B (2010). Dynamics of the soil-earthworm-plant relationship: a review. Dynamic Soil, Dynamic Plant 4:1-21.
- Munroe G (2007) Manual of on-farm vermicomposting and vermiculture. Organic Agriculture Centre of Canada 39:40.
- Mupambwa HA, Ravindran B, Mnkeni PNS (2016). Potential of effective micro-organisms and *Eisenia fetida* in enhancing vermi-degradation and nutrient release of fly ash incorporated into cow dung-paper waste mixture. Waste Management 48:165-173. *https://doi.org/10.1016/j.wasman.2015.10.001*
- Naimpally G, Nayak R (1978). Effect of coloured light on earthworms. Current Science 47:116-118.
- Nakasaki K, Shoda M, Kubota H (1985). Effect of temperature on composting of sewage sludge. Applied and Environmental Microbiology 50:1526-1530. *https://doi.org/10.1128%2Faem.50.6.1526-1530.1985*

- Nam SN, Lee MY, Yeon J, Jeon T, Shin SK (2012). Polycyclic aromatic hydrocarbons in industrial organic sludge from wastewater treatment facilities in Korea. Journal of Korean Society of Environmental Engineers 34(8):574-582. https://doi.org/10.4491/KSEE.2012.34.8.574
- Nannoni F, Protano G, Riccobono F (2011). Fractionation and geochemical mobility of heavy elements in soils of a mining area in northern Kosovo. Geoderma 161:63-73. *https://doi.org/10.1016/j.geoderma.2010.12.008*
- Ndegwa PM, Thompson SA (2001). Integrating composting and vermicomposting in the treatment and bioconversion of biosolids. Bioresource Technology 76:107-112. https://doi.org/10.1016/s0960-8524(00)00104-8
- Ndegwa PM, Thompson SA (2000). Effects of C-to-N ratio on vermicomposting of biosolids. Bioresource Technology 75:7-12. https://doi.org/10.1016/S0960-8524(00)00038-9
- Nechitaylo TY, Yakimov MM, Godinho M, Timmis KN, Belogolova E, Byzov BA, ... Golyshin P (2010). Effect of the earthworms *Lumbricus terrestris* and *Aporrectodea caliginosa* on bacterial diversity in soil. Microbial Ecology 59:574-587. https://doi.org/10.1007/s00248-009-9604-y
- Oh J-Y, Choi S-D, Kwon H-O, Lee S-E (2016). Leaching of polycyclic aromatic hydrocarbons (PAHs) from industrial wastewater sludge by ultrasonic treatment. Ultrasonics Sonochemistry 33:61-66. https://doi.org/10.1016/j.ultsonch.2016.04.027
- Oleszczuk P (2006). Influence of different bulking agents on the disappearance of polycyclic aromatic hydrocarbons (PAHs) during sewage sludge composting. Water, Air, and Soil Pollution 175:15-32. https://doi.org/10.1007/s11270-006-9105-2
- Oviedo-Ocaña R, Marmolejo-Rebellón LF, Torres-Lozada P, Daza M, Andrade M, Torres-López WA, Abonia-Gonzalez R (2015). Effect of adding bulking materials over the composting process of municipal solid biowastes. Chilean Journal of Agricultural Research 75:472-480. *http://dx.doi.org/10.4067/S0718-58392015000500013*
- Owa SO, Peters S, Dedeke GA, Aladesida A (2008). Effects of light colour and oscillator frequency on earthworm bioactivity. African Journal of Agricultural Research 3:29-36.
- Palaniappan S, Alagappan M, Ramesh R (2017). Influence of aeration on vermicomposting of pre-processed vegetable waste. Indian Journal of Science and Technology 10:12. *http://dx.doi.org/10.17485/ijst/2017/v10i12/109200*
- Palsania J, Sharma R, Srivastava JK, Sharma D (2008). Effect of moisture content variation over kinetic reaction rate during vermicomposting process. Applied Ecology and Environmental Research 6:49-61. http://dx.doi.org/10.15666/aeer/0602_049061
- Pandit L, Sethi D, Pattanayak SK, Nayak Y (2020). Bioconversion of lignocellulosic organic wastes into nutrient rich vermicompost by Eudrilus eugeniae. Bioresource Technology Reports 12:100580. https://doi.org/10.1016/j.biteb.2020.100580
- Paredes C, Bernal MP, Roig A, Cegarra J, Sánchez-Monedero MA (1996). Influence of the bulking agent on the degradation of olive-mill wastewater sludge during composting. International Biodeterioration & Biodegradation 38:205-210. https://doi.org/10.1016/S0964-8305(96)00052-2
- Parmelee RW (1998). Earthworms and nutrient cycling processes: integrating across the ecological hierarchy. Earthworm Ecology 123-141.
- Pramanik P (2010). Changes in enzymatic activities and microbial properties in vermicompost of water hyacinth as affected by pre-composting and fungal inoculation: A comparative study of ergosterol and chitin for estimating fungal biomass. Waste Management 30:1472-1476. https://doi.org/10.1016/j.wasman.2010.02.026
- Prashija K V, Ameer Basha S, Parthasarathi K (2017). *Lampito mauritii (*Kinberg)–A potential indigenous earthworm for vermicomposting lingocellulosic waste resources. International Journal Modern Research and Reviews 5:1639-1646.
- Procházková P, Hanč A, Dvořák J, Roubalová R, Drešlová M, Částková T, ... Bilej M (2018). Contribution of *Eisenia* andrei earthworms in pathogen reduction during vermicomposting. Environmental Science and Pollution Research 25:26267-26278. https://doi.org/10.1007/s11356-018-2662-2
- Raghunandan K, Kumar A, Kumar S, Permaul K, Singh S (2018). Production of gellan gum, an exopolysaccharide, from biodiesel-derived waste glycerol by *Sphingomonas* spp. 3 Biotech 8:71. https://doi.org/10.1007/s13205-018-1096-3.
- Raghunandan K, Mchunu S, Kumar A, Kumar KS, Govender A, Permaul K, Singh S (2014). Biodegradation of glycerol using bacterial isolates from soil under aerobic conditions. Journal of Environmental Science and Health Part A 49:85-92. https://doi.org/10.1080/10934529.2013.824733

- Rajadurai M, Karmegam N, Kannan S, Yuvaraj A, Thangaraj R (2022). Vermiremediation of engine oil contaminated soil employing indigenous earthworms, *Drawida modesta* and *Lampito mauritii*. Journal of Environmental Management 301:113849. https://doi.org/10.1016/j.jenvman.2021.113849
- Raut MP, William SP, Bhattacharyya JK, Chakrabarti T, Devotta S (2008). Microbial dynamics and enzyme activities during rapid composting of municipal solid waste–a compost maturity analysis perspective. Bioresource Technology 99:6512-6519. https://doi.org/10.1016/j.biortech.2007.11.030
- Ravindran B, Contreras-Ramos SM, Sekaran G (2015). Changes in earthworm gut associated enzymes and microbial diversity on the treatment of fermented tannery waste using epigeic earthworm *Eudrilus eugeniae*. Ecological Engineering 74:394-401. https://doi.org/10.1016/j.ecoleng.2014.10.014
- Ravindran B, Mnkeni PNS (2017). Identification and fate of antibiotic residue degradation during composting and vermicomposting of chicken manure. International Journal of Environmental Science and Technology 14:263-270. https://doi.org/10.1007/s13762-016-1131-z
- Ravindran B, Wong JWC, Selvam A, Sekaran G (2016). Influence of microbial diversity and plant growth hormones in compost and vermicompost from fermented tannery waste. Bioresource Technology 217:200-204. https://doi.org/10.1016/j.biortech.2016.03.032
- Rostami R (2011). Vermicomposting. In: Integrated Waste Management. Volume II. pp 12. Intech Open. https://doi.org/10.5772/16449
- Rostami R, Nabaey A, Eslami A (2009). Survey of optimal temperature and moisture for worms growth and operating vermicompost production of food wastes. Iranian Journal of Health and Environment 1:105-112.
- Saba S, Zara G, Bianco A, Garau M, Bononi M, Deroma M, Pais A, Budroni M (2019). Comparative analysis of vermicompost quality produced from brewers' spent grain and cow manure by the red earthworm *Eisenia fetida*. Bioresource Technology 293:122019. https://doi.org/10.1016/j.biortech.2019.122019
- Sahariah B, Goswami L, Kim KH, Bhattacharyya P, Bhattacharya SS (2015). Metal remediation and biodegradation potential of earthworm species on municipal solid waste: A parallel analysis between *Metaphire posthuma* and *Eisenia fetida*. Bioresource Technology 180:230-236. https://doi.org/10.1016/j.biortech.2014.12.062
- Sandberg M, Klockars K, Wilén K (2019). Green growth or degrowth? Assessing the normative justifications for environmental sustainability and economic growth through critical social theory. Journal of Cleaner Production 206:133-141. https://doi.org/10.1016/j.jclepro.2018.09.175
- Schlaghamerský J, Pižl V (2009). Enchytraeids and earthworms (Annelida: Clitellata: Enchytraeidae, Lumbricidae) of parks in the city of Brno, Czech Republic. Soil Organisms 81:145-173.
- Shagoti UM, Amoji SD, Biradar VA, Biradar PM (2001). Effect of temperature on growth and reproduction of the epigeic earthworm, *Eudrilus eugeniae* (Kinberg). Journal of Environmental Biology 22:213-217.
- Shah RU, Abid M, Qayyum MF, Ullah R (2015). Dynamics of chemical changes through production of various composts/vermicompost such as farm manure and sugar industry wastes. International Journal of Recycling of Organic Waste in Agriculture 4:39-51. https://doi.org/10.1007/s40093-015-0083-5
- Sharma N (1994). Recycling of organic wastes through earthworms: An alternate source of organic fertilizer for crop growth in India. Energy Conversion and Management 35:25-50. https://doi.org/10.1016/0196-8904(94)90080-9
- Sharma R, Sharma R, Sharma V (2013). The impact of incinerators on human health and environment. Reviews on Environmental Health 28(1):67-72. https://doi.org/10.1515/reveh-2012-0035
- Shomar B (2007). Sources of adsorbable organic halogens (AOX) in sludge of Gaza. Chemosphere 69:1130-1135. https://doi.org/10.1016/j.chemosphere.2007.03.074
- Singh J, Kalamdhad AS (2012). Concentration and speciation of heavy metals during water hyacinth composting. Bioresource Technology 124:169-179. *https://doi.org/10.1016/j.biortech.2012.08.043*
- Singh J, Kaur A, Vig AP, Rup PJ (2010). Role of *Eisenia fetida* in rapid recycling of nutrients from bio sludge of beverage industry. Ecotoxicology and Environmental Safety 73:430-435. https://doi.org/10.1016/j.ecoenv.2009.08.019
- Singh NK, Shahi K, Kumar K, Suthar S (2021). Enhanced vermicomposting of leaf litter by white-rot fungi pretreatment and subsequent feeding by *Eisenia fetida* under a two-stage process. Bioresour Technology Reports 13:100609. https://doi.org/10.1016/j.biteb.2020.100609

- Singleton DR, Hendrix PF, Coleman DC, Whitman WB (2003). Identification of uncultured bacteria tightly associated with the intestine of the earthworm *Lumbricus rubellus* (Lumbricidae; Oligochaeta). Soil Biology and Biochemisty 35:1547-1555. https://doi.org/10.1016/S0038-0717(03)00244-X
- Sinha RK, Bharambe G, Ryan D (2008). Converting wasteland into wonderland by earthworms—a low-cost nature's technology for soil remediation: a case study of vermiremediation of PAHs contaminated soil. Environmentalist 28:466-475. https://doi.org/10.1007/s10669-008-9171-7
- Sivakumar S, Prabha D, Barathi S, Nityanandi D, Subbhuraam CV, Lakshmipriya T, ... Yi PI (2015). The influence of the earthworm *Lampito mauritii* (Kinberg) on the activity of selected soil enzymes in cadmium-amended soil. Environmental Monitoring and Assessment 187:1-8. https://doi.org/10.1007/s10661-014-4253-0
- Song X, Liu M, Wu D, Qi L, Ye C, Jiao J, Hu F (2014). Heavy metal and nutrient changes during vermicomposting animal manure spiked with mushroom residues. Waste Management 34:1977-1983. https://doi.org/10.1016/j.wasman.2014.07.013
- Soobhany N, Gunasee S, Rago YP, Joyram H, Raghoo P, Mohee R, Garg VK (2017). Spectroscopic, thermogravimetric and structural characterization analyses for comparing Municipal Solid Waste composts and vermicomposts stability and maturity. Bioresource Technology 236:11-19. https://doi.org/10.1016/j.biortech.2017.03.161
- Stoeva K, Alriksson S (2017). Influence of recycling programmes on waste separation behaviour. Waste Management 68:732-741. https://doi.org/10.1016/j.wasman.2017.06.005
- Su M, Kong L, Liao C, Chen D, Shih K (2019). Stabilization of cadmium in industrial sludge—Generation of crystalline products. In: Industrial and Municipal Sludge. Elsevier, pp 503-524. http://dx.doi.org/10.1016/B978-0-12-815907-1.00022-2
- Suthar S (2006). Potential utilization of guar gum industrial waste in vermicompost production. Bioresource Technology 97:2474-2477. https://doi.org/10.1016/j.biortech.2005.10.018
- Suthar S (2010). Pilot-scale vermireactors for sewage sludge stabilization and metal remediation process: Comparison with small-scale vermireactors. Ecological Engineering 36:703-712. *https://doi.org/10.1016/j.ecoleng.2009.12.016*
- Swati A, Hait S (2017). Fate and bioavailability of heavy metals during vermicomposting of various organic wastes—A review. Process Safety and Environmental Protection 109:30-45. *https://doi.org/10.1016/j.psep.2017.03.031*
- Świerk K, Bielicka A, Bojanowska I, Maćkiewicz Z (2007). Investigation of heavy metals leaching from industrial wastewater sludge. Polish Journal of Environmental Studies 16:3.
- Syers JK, Springett JA (1984). Earthworms and soil fertility. In: Biological processes and soil fertility. Springer, pp 93-104. https://doi.org/10.1007/978-94-009-6101-2_8
- Taeporamaysamai O, Ratanatamskul C (2016). Co-composting of various organic substrates from municipal solid waste using an on-site prototype vermicomposting reactor. International Biodeterioration & Biodegradation 113:357-366. http://dx.doi.org/10.1016/j.ibiod.2016.05.009
- Tang J-C, Shibata A, Zhou Q, Katayama A (2007). Effect of temperature on reaction rate and microbial community in composting of cattle manure with rice straw. Journal of Bioscience and Bioengineering 104:321-328. https://doi.org/10.1263/jbb.104.321
- Tayeh HNA, Azaizeh H, Gerchman Y (2020). Circular economy in olive oil production–olive mill solid waste to ethanol and heavy metal sorbent using microwave pretreatment. Waste Management 113:321-328. https://doi.org/10.1016/j.wasman.2020.06.017
- Tchnobauoglous G, Theisen H, Uigil S (1993). Evolution of solid waste management. In: Integrated Solid Waste Management. McGraw Hill Book. Intern Ed.
- Tian Y, Chen L, Gao L, Michel Jr FC, Keener HM, Klingman M, Dick WA (2012). Composting of waste paint sludge containing melamine resin and the compost's effect on vegetable growth and soil water quality. Journal of Hazard Materials 243:28-36. https://doi.org/10.1016/j.jhazmat.2012.09.013
- Tornero V, Hanke G (2016). Chemical contaminants entering the marine environment from sea-based sources: A review with a focus on European seas. Marine Pollution Bulletin 112:17-38. https://doi.org/10.1016/j.marpolbul.2016.06.091
- Tripathi G, Bhardwaj P (2004). Decomposition of kitchen waste amended with cow manure using an epigeic species (*Eisenia fetida*) and an anecic species (*Lampito mauritii*). Bioresource Technology 92:215-218. https://doi.org/10.1016/j.biortech.2003.08.013

- Van Vliet PCJ, Didden WAM, Van der Zee S, Peijnenburg W (2006). Accumulation of heavy metals by enchytraeids and earthworms in a floodplain. European Journal of Soil Biology 42:S117-S126. https://doi.org/10.1016/j.ejsobi.2006.09.005
- Verma S, Kuila A (2019). Bioremediation of heavy metals by microbial process. Environmental Technology and Innovation 14:100369. https://doi.org/10.1016/j.eti.2019.100369
- Wang X, Chen J, Yan X, Wang X, Zhang J, Huang J, Zhao J (2015). Heavy metal chemical extraction from industrial and municipal mixed sludge by ultrasound-assisted citric acid. Journal of Industrial and Engineering Chemistry 27:368-372. https://doi.org/10.1016/j.jiec.2015.01.016
- Wang Z, Chen Z, Niu Y, Ren P, Hao M (2021). Feasibility of vermicomposting for spent drilling fluid from a nature-gas industry employing earthworms *Eisenia fetida*. Ecotoxicology and Environmental Safety 214:111994. https://doi.org/10.1016/j.ecoenv.2021.111994
- Wani AK, Akhtar N, Naqash N, Chopra C, Singh R, Kumar V...Américo-Pinheiro JH (2022). Bioprospecting culturable and unculturable microbial consortia through metagenomics for bioremediation. Cleaner Chemical Engineering 2:100017. https://doi.org/10.1016/j.clce.2022.100017
- Wever LA, Lysyk TJ, Clapperton MJ (2001). The influence of soil moisture and temperature on the survival, aestivation, growth and development of juvenile Aporrectodea tuberculata (Eisen)(Lumbricidae). Pedobiologia (Jena) 45:121-133. http://dx.doi.org/10.1078/0031-4056-00074
- Xiao R, Liu X, Ali A, Chen A, Zhang M, Li R, Chang H, Zhang Z (2021). Bioremediation of Cd-spiked soil using earthworms (*Eisenia fetida*): Enhancement with biochar and *Bacillus megatherium* application. Chemosphere 264:128517. https://doi.org/10.1016/j.chemosphere.2020.128517
- Xie D, Wu W, Hao X, Jiang D, Li X, Bai L (2016). Vermicomposting of sludge from animal wastewater treatment plant mixed with cow dung or swine manure using *Eisenia fetida*. Environmental Science and Pollution Research 23:7767-7775. https://doi.org/10.1007/s11356-015-5928-y
- Yadav A, Garg VK (2013). Nutrient recycling from industrial solid wastes and weeds by vermiprocessing using earthworms. Pedosphere 23:668-677. *https://doi.org/10.1016/S1002-0160(13)60059-4*
- Yang W, Dong Q, Liu S, Xie H, Liu L, Li J (2012). Recycling and disposal methods for polyurethane foam wastes. Procedia Environmental Sciences 16:167-175. *https://doi.org/10.1016/j.proenv.2012.10.023*
- Yeh CK, Lin C, Shen HC, Cheruiyot NK, Camarillo ME, Wang CL (2020). Optimizing food waste composting parameters and evaluating heat generation. Applied Sciences 10:2284. https://doi.org/10.3390/app10072284
- Yu Y, Chen L, Jia X, Chen J (2019). High temperatures can effectively degrade residual tetracyclines in chicken manure through composting. Journal of Hazardous Materials 380:120862. https://doi.org/10.1016/j.jhazmat.2019.120862
- Yuvaraj A, Karmegam N, Thangaraj R (2018). Vermistabilization of paper mill sludge by an epigeic earthworm *Perionyx* excavatus: mitigation strategies for sustainable environmental management. Ecological Engineering 120:187-197. https://doi.org/10.1016/j.ecoleng.2018.06.008
- Yuvaraj A, Karmegam N, Tripathi S, Kannan S, Thangaraj R (2020). Environment-friendly management of textile mill wastewater sludge using epigeic earthworms: Bioaccumulation of heavy metals and metallothionein production. Journal of Environmental Management 254:109813. https://doi.org/10.1016/j.jenvman.2019.109813
- Zhang BG, Li GT, Shen TS, Wang JK, Sun Z (2000). Changes in microbial biomass C, N, and P and enzyme activities in soil incubated with the earthworms *Metaphire guillelmi* or *Eisenia fetida*. Soil Biology and Biochemisty 32:2055-2062. https://doi.org/10.1016/S0038-0717(00)00111-5
- Zhang H, Li J, Zhang Y, Huang K (2020). Quality of vermicompost and microbial community diversity affected by the contrasting temperature during vermicomposting of dewatered sludge. International Journal of Environmental Research and Public Health 17:1748. https://doi.org/10.3390%2Fijerph17051748
- Zhang L, Sun X (2016). Influence of bulking agents on physical, chemical, and microbiological properties during the twostage composting of green waste. Waste Management 48:115-126. http://dx.doi.org/10.1016/j.wasman.2015.11.032
- Zhou Y, Zhang D, Zhang Y, Ke J, Chen D, Cai M (2021). Evaluation of temperature on the biological activities and fertility potential during vermicomposting of pig manure employing *Eisenia fetida*. Journal of Cleaner Production 302:126804. https://doi.org/10.1016/j.jclepro.2021.126804

- Zhu N (2007). Effect of low initial C/N ratio on aerobic composting of swine manure with rice straw. Bioresource Technology 98:9-13. *https://doi.org/10.1016/j.biortech.2005.12.003*
- Zorpas AA, Loizidou M (2008). Sawdust and natural zeolite as a bulking agent for improving quality of a composting product from anaerobically stabilized sewage sludge. Bioresource Technology 99:7545-7552. https://doi.org/10.1016/j.biortech.2008.02.014
- Zouboulis AI, Moussas PA, Psaltou SG (2019). Groundwater and Soil Pollution: Bioremediation. In: Nriagu JBT-E (Ed). Elsevier, Oxford, pp 369-381. *https://doi.org/10.1016/B978-0-444-52272-6.00035-0*



The journal offers free, immediate, and unrestricted access to peer-reviewed research and scholarly work. Users are allowed to read, download, copy, distribute, print, search, or link to the full texts of the articles, or use them for any other lawful purpose, without asking prior permission from the publisher or the author.



License - Articles published in *Notulae Scientia Biologicae* are Open-Access, distributed under the terms and conditions of the Creative Commons Attribution (CC BY 4.0) License.

© Articles by the authors; Licensee SMTCT, Cluj-Napoca, Romania. The journal allows the author(s) to hold the copyright/to retain publishing rights without restriction.

Notes:

- Material disclaimer: The authors are fully responsible for their work and they hold sole responsibility for the articles published in the journal.
- Maps and affiliations: The publisher stay neutral with regard to jurisdictional claims in published maps and institutional affiliations.
- <u>Responsibilities</u>: The editors, editorial board and publisher do not assume any responsibility for the article's contents and for the authors' views expressed in their contributions. The statements and opinions published represent the views of the authors or persons to whom they are credited. Publication of research information does not constitute a recommendation or endorsement of products involved.