# Investigating the Electronic Structure of Prospective Water-splitting Oxide BaCe<sub>0.25</sub>Mn<sub>0.75</sub>O<sub>3- $\delta$ </sub> Before and After Thermal Reduction

Subhayan Roychoudhury§, Sarah Shulda¶, Anuj Goyal¶, Robert Bell¶, Sami Sainio‡, Nicholas Strange‡, James Eujin Park#, Eric N. Coker#, Stephan Lany¶, David Ginley¶, and David Prendergast§

§ The Molecular Foundry, Lawrence Berkeley National Laboratory, Berkeley CA 94720, USA

¶National Renewable Energy Laboratory, Golden, Colorado 80401, USA ‡SLAC National Accelerator Laboratory, Menlo Park, CA 94025 #Sandia National Laboratories, Albuquerque, New Mexico 87185, USA

## **Abstract**

BaCe<sub>0.25</sub>Mn<sub>0.75</sub>O<sub>3- $\delta$ </sub> (BCM), a non-stoichiometric oxide closely resembling a perovskite crystal structure, has recently emerged as a prospective contender for application in renewable energy harvesting by solar thermochemical hydrogen generation. Using solar energy, oxygen-vacancies can be created in BCM and the reduced crystal so obtained can, in turn, produce H<sub>2</sub> by stripping oxygen from H<sub>2</sub>O. Therefore, a first step toward understanding the working mechanism and optimizing the performance of BCM, is a thorough and comparative analysis of the electronic structure of the pristine and the reduced material. In this paper, we probe the electronic structure of BCM using the combined effort of first-principles calculations and experimental O *K*-edge x-ray absorption spectroscopy (XAS). The computed projected density-of-states (PDOS) and orbital-plots are used to propose a simplified model for orbital-mixing between the oxygen and the ligand atoms. With the help of state-of-the-art simulations, we are able to find the origins of the XAS peaks and to categorize them on the basis of contribution from Ce and Mn. For

the reduced crystal, the calculations show that, as a consequence of dielectric screening, the change in electron-density resulting from the reduction is strongly localized around the oxygen vacancy. Our experimental studies reveal a marked lowering of the first O K-edge peak in the reduced crystal which is shown to result from a diminished O-2p contribution to the frontier unoccupied orbitals, in accordance with the tight-binding scheme. Our study paves the way for investigation of the working-mechanism of BCM and for computational and experimental efforts aimed at design and discovery of efficient water-splitting oxides.

#### **Introduction:**

The quest for developing advanced mechanisms capable of harvesting energy in a renewable, sustainable and environment-friendly manner is one of the grand challenges of modern technological research. One such example is the production of solar fuel by splitting H<sub>2</sub>O or CO<sub>2</sub> through a reversible two-step cycle involving reduction and re-oxidation of metal oxides. In particular, in one of its most promising approaches, the process of Solar Thermochemical Hydrogen generation (STCH)<sup>1-3</sup> entails, as a first step, the removal of oxygen atoms from a metal oxide at a high temperature generated using solar irradiation under inert atmosphere. This is then followed by a re-oxidation of the oxide by exposing it to H<sub>2</sub>O, resulting in the production of hydrogen. For efficient water-splitting, the oxide must be structurally stable to withstand a large number of redox cycles. Additionally, it must be reducible at relatively low temperature and undergo re-oxidation in spite of the presence of H<sub>2</sub> in the steam feed. The efficacy of an oxide in the STCH operation is governed by its chemical properties, which, in turn are primarily dictated by its electronic structure. Being able to decipher and manipulate the electronic structure of prospective water-splitting oxides with dedicated theoretical and experimental investigation is, therefore, of paramount importance in gaining a deeper understanding of their working-mechanism as well as in the discovery, design and performance-optimization of such materials.

Owing to their stability against decomposition and phase-change under the extreme environment of a thermochemical reactor, non-stoichiometric oxides have recently received substantial attention in this regard<sup>4</sup>. In particular, non-

stoichiometric ceria ( $CeO_2$ ) is generally recognized as the frontrunner among the prospective candidates<sup>5,6</sup> since, besides possessing other beneficial attributes, it is capable of stripping oxygen from  $H_2O$  even under an extremely unfavorable  $H_2O:H_2$  ratio<sup>4</sup>. However, contrary to the ease of the re-oxidation step, the reduction step for ceria poses a major disadvantage since it requires a temperature above  $1500^{\circ}C^{7,8}$ , which necessitates non-standard materials and becomes prohibitively expensive under standard industrial conditions.

As a consequence, the last few years have witnessed the search for alternative oxides that can undergo reduction at a lower temperature, with significant attention being devoted toward perovskite-based structures  $^{9-15}$ . Recently, the nonstoichiometric perovskite compound  $BaCe_{0.25}Mn_{0.75}O_{3-\delta}$  (BCM) has been proposed as a contender for the STCH application  $^{16}$ . In addition to high chemical stability and tunability of the point-defect thermodynamics, BCM is shown to offer nearly a three-fold improvement over ceria in hydrogen production at a reduction temperature below  $1400^{\circ}C$ . Additionally, like ceria, BCM is also capable of operating under unfavorable  $H_2O:H_2$  ratio. Therefore, as a first step toward gaining a detailed understanding of the factors responsible for its performance, a thorough exploration of the electronic structure of BCM is necessary. In particular, it is imperative that such a study addresses the change in the electronic structure induced by the reversible removal of oxygen atom from the compound.

On the experimental front, investigation of the electronic structure of materials is performed most commonly using core-level spectroscopy. For example, x-ray absorption spectroscopy (XAS) produces an element-specific spectrum of the absorption intensity plotted as a function of photon-energy. However, in order to decipher the details of electronic structure from such a plot, the experimental efforts must often be complemented with theoretical studies. The aim of such theoretical calculations is then to be able to gain insight into the origin of the spectral features by assigning electronic processes and orbitals to them. For several decades, *ab initio* computation of electronic properties has been performed most commonly with the help of density-functional theory (DFT), thanks to its convenient balance between accuracy and expense. However, in addition to such first-principles simulations, simplified quantum-mechanical models can be extremely helpful in elucidating the electronic properties of most materials.

With these considerations, in this paper we present a detailed combined theoretical and experimental investigation of the electronic structure of BCM. The information obtained with first-principles DFT calculations are presented mostly in the form of partial density-of-states (PDOS) and real-space representation of single-electron energy eigenstates, referred to as electronic orbitals hereafter. The computational studies are then complemented with crystal-field theory (CFT)-based models of orbital mixing which corroborate the first-principles results qualitatively. Experimental O *K*-edge XAS is performed to probe the electronic excitations before and after oxygen-removal from the compound. The absorption spectra so obtained are compared with their simulated counterparts obtained using an accurate many-body method. In particular, prominent changes in the experimental spectrum upon oxygen removal are replicated by the computational results which, in turn, are shown to follow from simplified models.

## **Computational Formalism:**

Experimental and computational details, along with the crystal structure, are included in the Supplementary Materials. However, since a major portion of the paper deals with the analysis of x-ray absorption spectra, in order to facilitate the discussion, here we provide a brief outline of the computational framework employed in the spectroscopic simulations. The O K-edge spectra have been simulated using the Many-Body X-ray Absorption Spectroscopy (MBXAS)<sup>17,18</sup> formalism which, for an electronic excitation from the initial ground state (GS)  $|\Psi_{GS}\rangle$  to some final core-excited state  $|\Psi_f\rangle$ , evaluates the transition amplitude  $A_{GS\to f}$  as

$$A_{GS \to f} = \langle \Psi_f | \hat{O} | \Psi_{GS} \rangle$$

where  $\widehat{O}$  is the many-body transition operator, which, in these calculations, is approximated by the dipole term.  $|\Psi_{GS}\rangle$  is approximated by a Slater determinant (SD) composed of the occupied Kohn-Sham (KS) orbitals of the DFT GS. The SD for  $|\Psi_f\rangle$ , on the other hand, is constructed by populating KS orbitals of a different self-consistent field – that of a core-ionized state with an empty core orbital on a specific atom, which we refer to as the full core-hole¹ (FCH) KS system. A specific final state,  $|\Psi_f\rangle$ , refers to a SD comprising the valence occupied orbitals of the FCH system together with the specific (previously unoccupied) orbital indexed by f (within the so-called  $f^{(1)}$  approximation).

<sup>&</sup>lt;sup>1</sup> Lowest energy state of the system corresponding to core-ionization of the relevant atom.

# **Results and Discussions:**

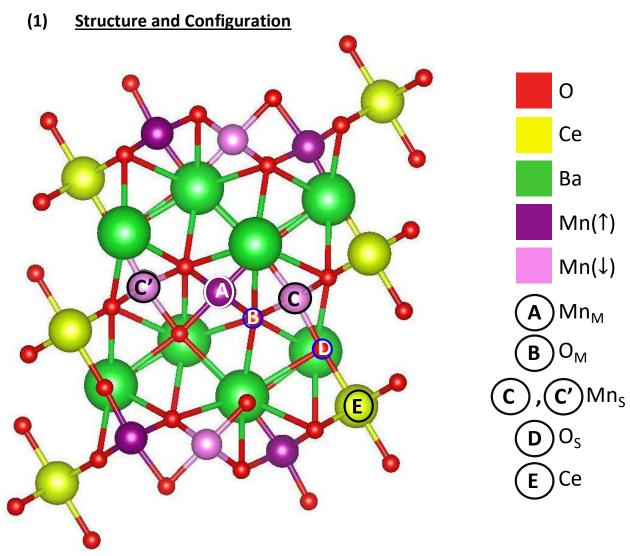


Fig. 1 The structure of a pristine 12R-BCM crystal. The atoms labeled A, B, C (also C'), D and E are representatives of a  $Mn_M$ ,  $O_M$ ,  $Mn_S$ ,  $O_S$  and Ce atom, respectively. Atoms C', A and C collectively constitute a representative triple of Mn atoms, as mentioned in the text. Each triple of Mn atom contains two  $Mn_S$  atoms of identical magnetic moment (C and C', for this particular triple) and an  $Mn_M$  atom which has a magnetic moment in the opposite direction (A, for this particular triple).

As shown in Fig. 1, 12R-BCM has a rhombohedral crystal structure<sup>2</sup> (R-3m, #166), with each of Ba, Mn, and O occupying the two unique Wyckoff sites and Ce a single Wyckoff site. Within the standard perovskite notation (not to be confused with the notation used in Fig. 1), the Ba atoms occupy the 'A' sites while Mn and Ce share the 'B' sites. Both Mn and Ce atoms exhibit six-fold coordination to neighboring O atoms. O atoms are present in two inequivalent coordinations each with two-fold coordination: O<sub>M</sub> refers to a ``Middle" O atom, which is coordinated by two Mn atoms while O<sub>S</sub> refers to a "Side" O atom which is coordinated by a single Mn and a single Ce atom. Similarly, the Mn atoms exhibit two inequivalent coordinations in the lattice: those with a Ce atom as a second nearest-neighbor are hereafter labeled Mn<sub>s</sub>, while those with two other Mn atoms as second nearest neighbors are labeled Mn<sub>M</sub>. The Mn-O coordination environment is not perfectly octahedral because of the unequal Mn-O angles and bond lengths: 1.89 Å for Mn<sub>S</sub>-O<sub>S</sub> and 1.99 Å (1.93 Å) for Mn<sub>S</sub>-O<sub>M</sub> (Mn<sub>M</sub>-O<sub>M</sub>). Ce-O bonds are arranged in a perfect octahedral symmetry with a Ce-O bond length (2.23 Å) larger than the Mn-O bond length. Notably, the difference in the Mn-O<sub>s</sub> and the Ce-O<sub>s</sub> bond lengths (2.23 Å -1.89 Å , i.e., 0.34 Å) is exactly equal to the difference in the ionic radius of Ce<sup>4+</sup> (1.01 Å)<sup>3</sup> and Mn<sup>4+</sup> (0.67 Å)<sup>4</sup>.

The Mn atoms, which are in the  $Mn^{4+}$  oxidation state, have strong net magnetic moments due to the  $3d^3$  valence occupancy and are arranged in triples (groups of three neighbors). In our DFT calculations, we simulate the lowest energy antiferromagnetic spin configuration of Mn atoms in the rhombohedral structure such that, in terms of the magnetic moment, the Mn atoms follow an alternating arrangement. Within every triple of Mn atoms, if the  $Mn_M$  site has a net up (down) magnetic moment, then both of the  $Mn_S$  sites will have the opposite down (up) magnetic moment, resulting, for each triple, in a net magnetic moment with the direction dictated by the 2:1 majority of  $Mn_S$  constituents. In the particular antiferromagnetic arrangement in our chosen supercells, all triples within a given layer are spin-polarized along the same direction while triples belonging to neighboring layers have opposite spin-polarizations. The calculated ground-state total energy

<sup>&</sup>lt;sup>2</sup> The crystal structure is provided in the supplementary materials.

<sup>&</sup>lt;sup>3</sup> https://www.webelements.com/cerium/atom\_sizes.html

<sup>&</sup>lt;sup>4</sup> https://www.webelements.com/manganese/atom\_sizes.html

of such a polarization-arrangement is seen to be lower than that of others: e.g., the ferromagnetic arrangement where all Mn atoms are polarized along the same direction or the anti-ferromagnetic one in which neighboring triples differ in their net spin-polarization but within a given triple, all Mn atoms are polarized along the same direction.

# (2) <u>Electronic structure of the pristine crystal</u>

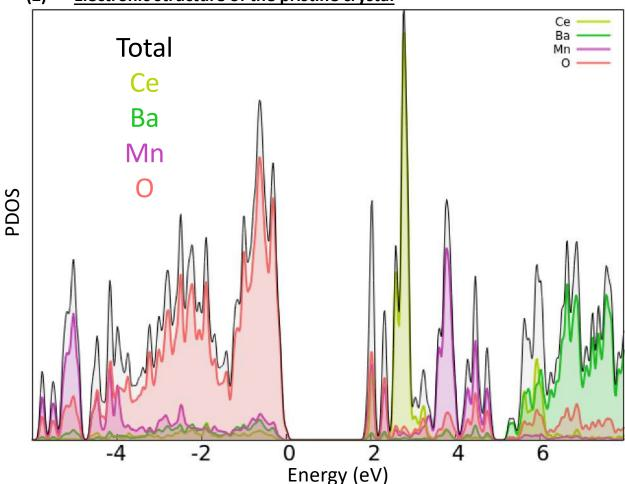


Fig. 2 The total and partial DOS of the pristine BCM crystal. The energy of the VBM is set at zero.

Fig. 2 shows the density of states (DOS) of the pristine BCM crystal, along with the projected DOS (PDOS) contributions from the different species. The small contribution of Ce-4f in the occupied PDOS indicates that these orbitals do not partake significantly in mixing with O-2p orbitals. The Ce-4f states are mostly

unoccupied, with significant peaks appearing above the Fermi level, and highly localized in energy; confined within 1.5 eV on the energy axis with peak value around 0.75 eV above the CBM. In fact, the PDOS at the LUMO energy shows comparable contributions from O-p, Mn-3d and Ce-4f orbitals. The energy of the Ce-4f band is relatively similar across the two spin channels because Ce in the Ce<sup>4+</sup> charge state has an empty valence 4f orbital.

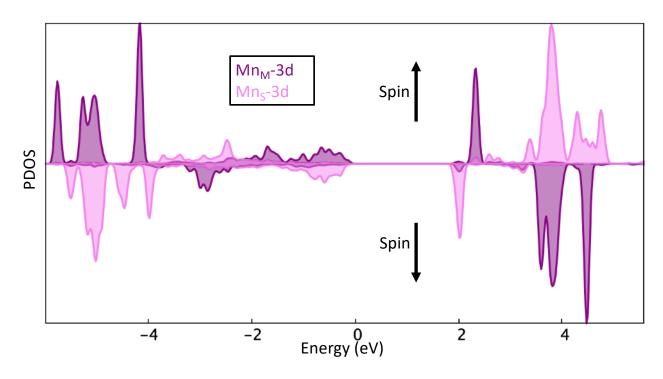


Fig. 3 PDOS plot of an  $Mn_M$  and an  $Mn_S$  atom belonging to the same triple. In this representative triple, the  $Mn_M$  and  $Mn_S$  atoms have a net up and down spin-polarization, respectively [see, for example, the triple consisting of the atoms C', A and C in Fig. 1]. On the energy axis, O corresponds to the VBM.

The magnitude of Lowdin polarization is seen to be lower ( $\pm 3.13$ ) for Mn<sub>M</sub> than it is for Mn<sub>S</sub> ( $\pm 3.19$ ), as reported in Tab. 1. This can be associated with the exchange interaction of Mn<sub>M</sub> with electrons from the second nearest-neighbors, both of which are Mn<sub>S</sub> atoms with magnetic moments in the direction opposite to that of the Mn<sub>M</sub> atom. Note from Fig. 3, which shows the 3-*d* PDOS of a Mn<sub>M</sub> and a Mn<sub>S</sub> atom (which are constituents of the same triple and therefore, are spin-polarized

along opposite directions) that, in their respective majority spin channels, the CBM in the PDOS of  $Mn_M$  is at a higher energy compared to that of  $Mn_S$ . This trend, however, is reversed for the lowest unoccupied peaks of their respective minority channels. Noting that a larger polarization typically corresponds to a larger exchange-splitting, which, in turn, would result, in accordance with the tight-binding formalism, in a larger energy-difference between the unoccupied levels of the two spin-channels, we can attribute the aforementioned property of the PDOS to the relatively higher (lower) local magnetic moment of  $Mn_M$  ( $Mn_S$ ).

We can begin to understand the electronic structure by making some initial simplifications. If we assumed a local octahedral coordination, the Mn 3d-orbitals for each spin channel would split into  $e_g$  and  $t_{2g}$  orbitals. The former would occupy a higher energy subspace as a consequence of increased electronic repulsion resulting from the alignment along the octahedral Mn-O bonding-axes, while the latter would be oriented between the bonding-axes and consequently, would have lower energy.

- (i) In our attempt at deciphering the electronic structure, as a first approximation, we can neglect all orbital-mixing between the Mn and the O atoms. Since the Mn atoms have a  $3d^3$  configuration, under such a hypothetical, fully-ionic Mn<sup>4+</sup> scenario, then, in the majority spin channel, we would expect each  $t_{2g}$  orbital to be occupied with parallel spins (according to Hund's rule) with the  $e_g$  orbitals remaining unoccupied. In the minority spin channel, the Mn 3d orbitals would have higher energy due to exchange splitting and therefore all the minority d-orbitals would be completely empty, giving rise to a net absolute atomic magnetic moment of 3  $\mu_B$  for each Mn atom.
- (ii) Introducing a further layer of complexity, in accordance with the concepts of ligand-field theory within the solid state  $^{19}$ , we can take into account the mixing between the Mn-e $_{\rm g}$  and the O-2p orbitals, while retaining the non-bonding nature of the Mn t $_{\rm 2g}$  orbitals since the latter are not oriented along the bonding axes. The mixed (Mn-e $_{\rm g}$  + O-2p) orbitals would then split into occupied bonding and unoccupied anti-bonding orbitals. Thus, in the majority spin-channel, the occupied orbitals would exhibit either a bonding (Mn-e $_{\rm g}$  + O-2p) nature or a non-bonding Mn-t $_{\rm 2g}$  nature, with the VBM consisting predominantly of the former. The unoccupied orbitals can

be expected to show (Mn- $e_g$  + O-2p) nature. In the minority spin channel, all occupied orbitals would show exclusively (Mn- $e_g$  + O-2p) bonding character while in the unoccupied subspace, there would be anti-bonding (Mn- $e_g$  + O-2p) and non-bonding Mn- $t_{2g}$  orbitals.

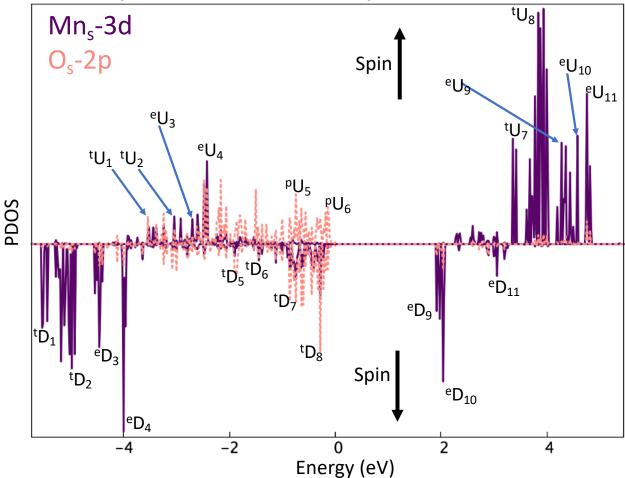


Fig. 4 The PDOS of an  $Mn_S$  and a neighboring  $O_S$  atom, showing their 3d and 2p contributions, respectively. As in Fig. 3, the  $Mn_S$  atom has a majority of down spin electrons. Certain peaks in the up (U) and down (D) spin channels of the PDOS are labeled for further analysi of the corresponding orbitalss, as shown with isovalue plots in Fig. 5 and Fig. 6. In the labels, the superscript t and e, refers to an orbital showing appreciable mixing of O-2p with Mn-  $t_{2g}$  and Mn-  $e_g$ , respectively, while the superscript p refers to an orbital having predominantly O-2p character.

In order to test the validity of two orbital mixing approximation, we analyze the 2p orbital PDOS of an  $O_S$  atom and the 3d orbital PDOS of the adjacent  $Mn_S$  atom in

Fig. 4. Note that, in contrast with  $O_M$ ,  $O_S$  is coordinated with atoms of two separate species: an  $Mn_S$  and a Ce, the latter of which shows much weaker mixing with O p-orbitals in comparison with the  $Mn_S$  (as evident from the low contribution of Ce 4f in the occupied PDOS shown in Fig. 2), making the PDOS analysis of  $O_S$ -2p comparatively simpler. A low numerical broadening (2.86 meV) has been used to facilitate the assignment of electronic orbitals to the PDOS features in Fig. 4. Fig. 5 and Fig. 6, present the isovalue plots of the KS orbitals contributing to various salient peaks of the PDOS for the up (U) and the down (D) spin channels, respectively. Notice, for example, that, in contrast with the aforementioned prediction of ligand-field theory, in the majority, i.e., down spin-channel, the PDOS around the VBM is dominated by orbitals exhibiting mixed ( $Mn_S$ - $t_{2g}$  +  $t_{2g}$  +  $t_{2g}$  +  $t_{2g}$  character [e.g.  $t_{2g}$  +  $t_{2g}$  +  $t_{2g}$  while orbitals at much lower energy (-4 eV) show distinct ( $t_{2g}$  +  $t_{2g}$  +  $t_{2g}$  +  $t_{2g}$  ) mixing [e.g.  $t_{2g}$  +  $t_{2g}$ 

(iii) we propose in Fig. 7, an alternative mixing scheme consistent with the orbital-characteristics observed in Fig. 5 and Fig. 6 which accounts for the possibility of mixing between the Mn<sub>S</sub> -t<sub>2g</sub> and the O<sub>s</sub>-2p orbitals, which is possible, especially due to the fact that the Mn-O coordination environment is not perfectly octahedral. This additional mixing leads to splitting of the Mn<sub>S</sub> -t<sub>2g</sub> manifold into: a lower energy band of what would be called non-bonding orbitals under the mixing scheme (ii) outlined above, but which here exhibit some mixing with O<sub>s</sub>-2p; and a higher energy band, the anti-bonding counterpart, which, depending on the spin channel, may be occupied (down spin, majority) or not (up spin, minority).

Fig. 5 also shows significant  $O_S$ -2p (non-bonding) character near the up-spin VBM [ ${}^pU_5$  and  ${}^pU_6$ ]. Additionally, from Fig. 6, we can notice substantial presence of Ce-4f in the KS orbitals  ${}^eD_{10}$  and  ${}^eD_{11}$ , which is consistent with the PDOS plot shown in Fig. 2. Overall, the schematic picture in Fig. 7 provides a consistent view of the ultimate electronic structure observed in our simulations.

In summary, we have seen that the Ba orbitals have very little presence in the frontier PDOS. The Ce-4f orbitals, which show weak mixing with O-2p, are predominantly localized near the conduction band edge. The Mn-3d orbitals, on

the other hand, mix substantially with O-2p, generating bonding and antibonding levels across a wide energy range, as shown schematically in Fig. 7.

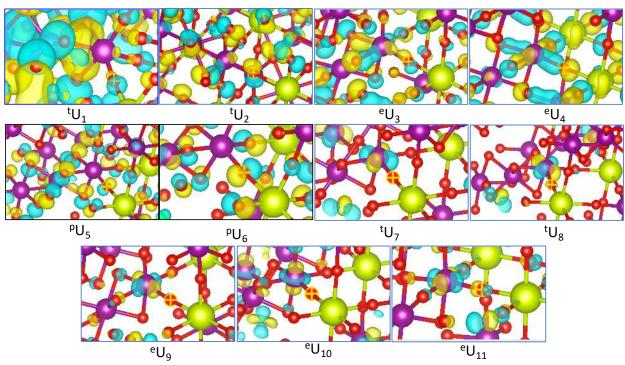


Fig. 5 Isovalue plots of up spin KS orbitals having significant contributions to the peaks labeled in Fig. 4. The relevant  $O_S$  atom is marked with a "+" symbol.

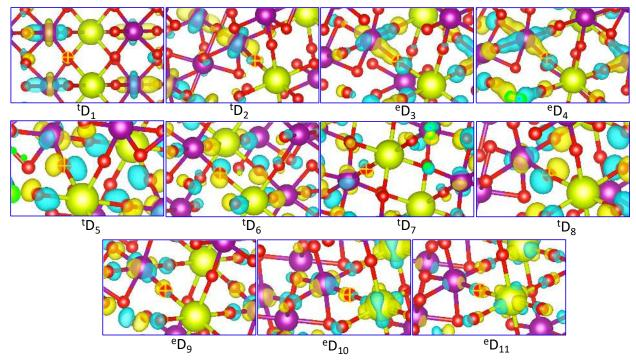


Fig. 6 Isovalue plots of down spin KS orbitals having significant contributions to the peaks labeled in Fig. 4. The relevant  $O_S$  atom is marked with a "+" symbol.

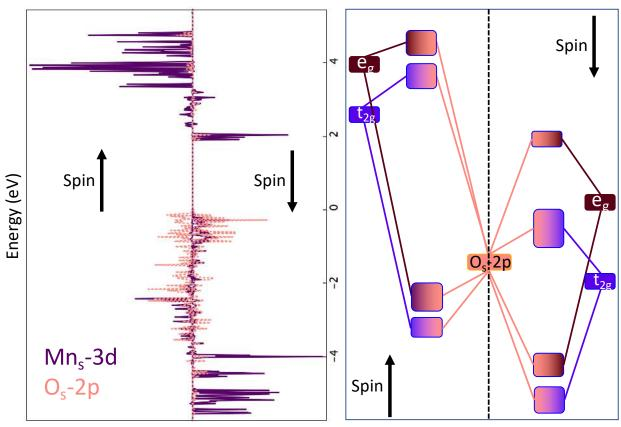


Fig. 7 PDOS of  $Mn_S$ -3d and  $O_S$ -2p, along with a schematic detailing the bonding scheme in accordance with the LCAO formalism. Note that the down (up) spin channel corresponds to majority (minority) spins.

# (3) O K-edge XAS of the Pristine Crystal

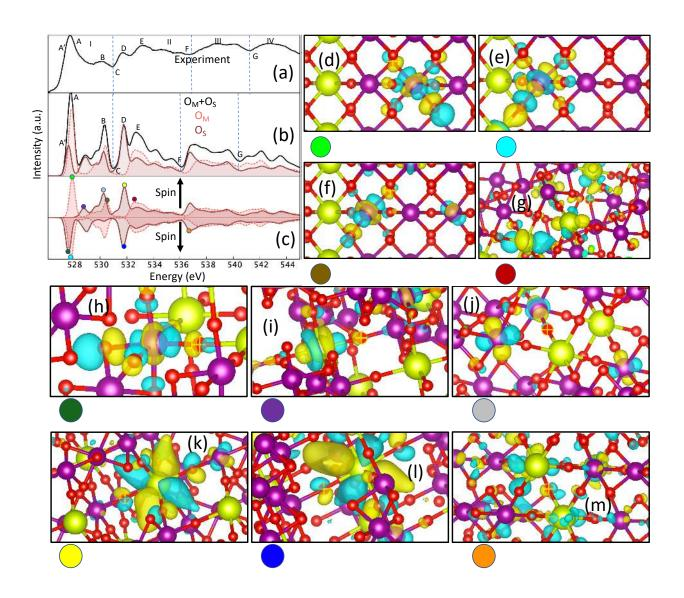


Fig. 8 Top left panel shows the O K-edge XAS of the pristine BCM crystal. Panel (a) shows the experimental spectrum while the panel (b) shows the resultant simulated spectrum, along with the individual contributions from  $O_S$  and  $O_M$ . In order to facilitate comparison, the spectra have been divided into four regions along the energy axis and the salient crests and troughs have been labeled. Panel (c) shows, for both of the oxygen atoms, the contribution of the up and the down spin channels to the net spectrum. The rest of the panels show isovalue plots of orbitals of the promoted electron in the excited-states resulting from core-excitation of an  $O_M$  (panels (d)-(g)) or an  $O_S$  atom (panels (h)-(m)). The core-excited atom is marked by a "+" symbol. The XAS peak marked by circle of a given color in panel (c) has

substantial contributions from a final (core-excited) state in which the excited electron resides in the orbital labeled by the same color in the isovalue-plots.

One of the most efficacious avenues for experimental investigation of electronic structure is the element-specific X-ray spectroscopy. In the following, we present a detailed experimental and theoretical account of the O K-edge X-ray absorption spectra (XAS) associated with exciting a 1s core electron of an O atom. Since the BCM unit cell contains an equal number of O<sub>M</sub> and O<sub>S</sub> atoms, the final spectrum will be the resultant of contributions from both of these atoms. Notably, the final state created by the process of X-ray absorption differs from the GS in that it has a missing 1s electron (a hole) localized on a specific oxygen atom. In addition, the core-hole creation results in a significant modification of electron-density in the vicinity of the excited atom  $O^{(x)}$ , resulting, in accordance with the tight-binding framework, in an enhanced contribution to the occupied PDOS and a downward shift in the energy of those orbitals, due to strong, attractive Coulomb interactions with the core hole. Concomitantly, the contributions of the excited atom to the unoccupied PDOS, due to orbitals of mixed character with neighboring atomic sites may be reduced. A comparison of the PDOS of individual atoms corresponding to the ground and the FCH state is presented in Fig.S1. The FCH state is defined above and is the foundational self-consistent field from which the core-excited Kohn-Sham orbitals are obtained.

The experimental O K-edge spectrum of BCM is presented in Fig. 8(a). As mentioned in the introduction, the goal then, is to extract meaningful electronic-structure information from the spectrum by associating electronic excitations to the salient spectral features. As a first step to this end, in Fig. 8(b) we show the simulated resultant O K-edge spectrum, as well as the individual contributions from  $O_M$  and  $O_S$ . As expected,  $O_M$ , which is coordinated by two Mn atoms with opposite magnetic moments of comparable magnitude, produces relatively symmetric contributions to the absorption spectrum for the two spin channels (Fig. 8(c)). On the other hand, the spectral contributions of  $O_S$ , which is coordinated by a Mn and a Ce atom having significant and negligible magnetic moments respectively, differ considerably between the spin channels. This asymmetry leads to a lower intensity of the first

XAS peak in the resultant spectrum of  $O_s$ . From Table 2,  $O_s$  can be seen to have a slightly higher Lowdin magnetic moment, indicating a stronger spin-polarization, than O<sub>M</sub>. The exchange interaction arising from this higher spin-polarization lowers the conduction orbitals of the majority spin channel associated with O<sub>S</sub>, as evident from the slightly lower energy of the first XAS peak of  $O_S$  (compared to  $O_M$ ) in the down spin channel. It is important to note that the appearance of the simulated spectrum is heavily dependent on the broadening used for generating it. A spectral peak which is well-separated in energy from the rest of the features will typically experience a substantial lowering of intensity with increment in broadening. In Fig. 8 (b)-(c), a uniform broadening of 0.2 eV is used, while the spectra simulated with higher broadening energies are shown in Fig. S2 in the Supplementary Materials. In particular, Fig. S2 reveals that the relative intensities of the net simulated spectrum depend on the broadening. For higher broadening values, the relative intensity of the intense peak A diminishes in comparison with the others. Additionally, the features at 528.9 eV and 529.7 eV, which are present between A and B in in the simulated spectrum (black line in Fig. 8(b)), but not visible in the experimental counterpart (Fig. 8(a)), vanish for higher values of broadening.

Peak	O atom	Ligand atom	Note		
A'	Os	Mn <sub>S</sub>	(O <sub>S</sub> -2p+Mn <sub>S</sub> -3d) orbital in		
			majority spin-channel		
Α	O <sub>M</sub>	Mn	$(O_M-2p+Mn-3d)$ orbital in majority spin-channel. Both up and down orbitals contribute, since $O_M$ has two		
			neighboring Mn atoms with		
			opposite spin-polarization.		
В	0	Mn	(O <sub>S</sub> -2p+Mn <sub>S</sub> -3d) orbital in the		
			minority channel. (O <sub>M</sub> -		
			2p+Mn-3d) orbital in both		
			spin channels.		
D	Os	Ce, Mn	O <sub>s</sub> -2p orbital mixed with Ce-4f		
			and Mn-3d		
Е	0	Ce	Highly delocalized orbital		
			showing mostly (O-2p+Ce-4f)		
			character.		

Table 1 The characteristics of the excited-electron giving rise to the salient peaks in the experimental O K-edge spectrum. Mn/O atom without a subscript indicates substantial contribution from both "middle" (M) and "side" (S) atoms.

The utility of computation in the analysis of x-ray spectroscopy can be appreciated from Table 1 which maps the low-energy spectral peaks to the orbitals of the excited electron. The peaks in region I of the spectrum (see Fig. 8(a)) arise mostly from mixing of O-2p with Mn-3d orbitals while the contribution of Ce-4f is noticed in region II.

A more detailed visual description of the associated orbitals is provided by the relevant isovalue plots of Fig. 8(d)-(m). The orbital plot in panel (d) of Fig. 8 reveals that, in accordance with our theoretical model, the first peak of the O<sub>M</sub> K-edge (contributing to peak A) in the up spin channel originates from a final state where the excited electron resides in an orbital with substantial contribution from the 3d orbital of Mn<sub>M</sub>, which has a net positive spin-polarization. Panel (e) shows that the down spin counterpart essentially involves the 3d orbital of the neighboring Mn<sub>s</sub> atom, which has a net negative spin-polarization. Similar to the intense first peak, for O<sub>M</sub>, the feature at ~530.5 eV (contributing to peak B) can be associated with an orbital with mixed O-2p and Mn-3d character (panel (f)) which, for brevity, has been plotted for the up-spin channel only. However, unlike the orbital associated with the first peak (i.e., panel (d)), this orbital corresponds to the minority spin channel of the relevant Mn atom and consequently has a higher energy, more delocalization and lower intensity. Note that, while both panel(d) and (f) correspond to peaks in the up-spin spectrum, the contributing Mn atom for panel (d) is the Mn<sub>M</sub>, which has a positive spin-polarization while that for panel (f) is the Mns, which has a negative spin-polarization. The orbital associated with the higher energy peak at ~532.2 eV (panel (g), peak E), which shows even more delocalization, can be seen to contain appreciable contribution from the Ce-4f orbitals.

Similar to the  $O_M$  spectrum, the first peak of the  $O_S$  spectrum (contributing to peak A') in the down spin channel originates from mixing of O-2p with the 3d orbital of the neighboring Mn<sub>S</sub> atom, which has a negative spin-polarization (panel (h) in Fig. 8). By contrast, for the up spin contributions in the  $O_S$  spectrum, as already shown in Fig. 3 and Fig. 7, the lack of exchange interaction pushes the minority (up) spin Mn<sub>S</sub>-3d orbitals to higher energy, and the first  $O_S$  K-edge peak in this spin-channel (at ~529 eV, between A and B), in fact, arises primarily from an unoccupied orbital with heavy contributions from Ce-4f, as evident from panel (i) in Fig. 8. This explains

the relatively higher energy and lower intensity of this peak, in comparison with the down-spin counterpart. The up-spin peak at  $^{\sim}530.4$  eV originates from an orbital similar in characteristics to the one responsible for the peak at  $^{\sim}530.5$  eV for the  $O_M$  spectrum, as can be seen by noting the similarity between panels (f) and (j).

The higher-energy resultant peak at  $\sim$ 531.8 eV (peak D) contains appreciable contribution from both spin channels of the O<sub>S</sub> XAS spectrum. The comparability of the energy and the intensity of these two peaks corresponding to different spin channels can be attributed to the fact that they are associated with unoccupied orbitals containing contributions mostly of 4f orbitals of the neighboring Ce atom, which has negligible magnetic moment (panels (k) and (l)).

Panels (d), (e) and (h) reveal that all of the intense low-energy XAS peaks contain substantial contribution from a 3d orbital of a Mn atom coordinated with the coreexcited oxygen  $O^{(x)}$  [note that in panels (d) and (e), this is an  $O_M$  atom while in panel (h), this is an  $O_S$  atom]. However, the 2p contribution of  $O^{(x)}$  is noticeably lower than that of other (i.e., not core-excited) O atoms coordinated with the aforementioned Mn. This result is somewhat counterintuitive, since we might expect the core-hole to attract the promoted electron mostly to the O<sup>(x)</sup> atom. However, as a purely quantum-mechanical effect, the presence of a core-hole would lower the onsite energy of O<sup>(x)</sup>, resulting in a reduction of its relative contribution to the antibonding orbitals responsible for these spectral peaks. By contrast, we see the largest 2p contribution for the O atom on the opposite side of the Mn atom from the core-excited O<sup>(x)</sup>, due to its farther distance from the core hole [evident in panels (d), (e) and (h)]. Notably, the MBXAS method captures the contributions of both the excited and occupied valence orbitals to these spectral features and leads to strong XAS intensities which would be underestimated with single-particle corehole approaches.

In short, the O K-edge spectrum of the pristine BCM crystal is generated from a non-trivial combination of contribution from the two different spin-channels of the two inequivalent O sites:  $O_M$  and  $O_S$ . As summarized in Table 1, the low-energy features result mostly from promoting the O 1s electron to orbitals of mixed O-2p and Mn-3d character, while the presence of Ce-4f is noticed at relatively higher energies.

#### (4) The Reduced BCM Crystal

As mentioned in the introduction, for the STCH operation, BCM is exposed to high-temperature in an inert atmosphere, resulting in removal of oxygen atoms and it is this reduced phase that takes part in  $H_2$  generation by splitting the  $H_2O$  molecule. This prompts us to investigate the electronic structure of the thermally-reduced BCM crystal. In particular, owing to the high electronegativity of the O atom, bonding between O and metallic ligands typically involves concentration of electronic population around the former. It is then instructive to probe how the excess electronic population available in the system as a result of the oxygen-removal, arranges itself. On the experimental front, as shown in Fig. 13, O K-edge XAS reveals a marked reduction in the first-peak intensity in the reduced crystal in comparison with the pristine counterpart. A detailed theoretical analysis is required to shed light on the origin of such reduction.

For a vacancy at the  $O_M$  site, the formation energy (2.7 eV) is seen to be lower than that for a vacancy at the  $O_S$  site (3.3 eV), which indicates a higher probability for oxygen-removal from the  $O_M$  site. This conclusion is also supported by experimental XAS studies presented in ref.<sup>20</sup>, which reports substantial change in the Mn *L*-near-edge spectrum as a function of temperature, implying a progressive reduction of the Mn atom. On the contrary, no major energy-shift is noted in the Ce *M*-edge spectrum. Therefore, in the rest of the paper, the theoretical treatment of electronic structure and XAS will be limited to a reduced structure with a vacancy at the  $O_M$  site.

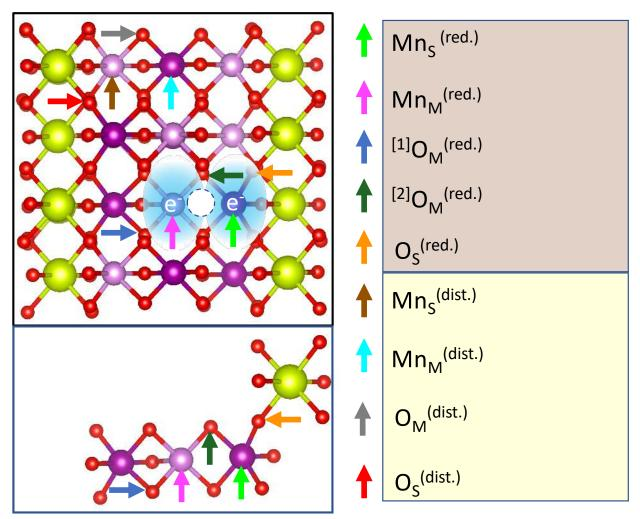


Fig. 9 Top left panel shows a diagrammatic representation of the reduced crystal structure with the oxygen-vacancy at an  $O_M$  site indicated by a dashed circle. The Mn atoms affected most drastically by the removal of  $O_M$  are marked by 'e-', indicating the presence of excess electronic population (i.e., they are nominally reduced to  $Mn^{3+}$ ). The bottom left panel shows, for clarity, the relative positions of atoms close to the vacancy. Various atoms, which are subjected to further analysis, have been marked by colored arrows with labels in the right-hand-side panel. In the labels, the superscript red., which is short for "reduced" (dist., which is short for "distant") denotes an atom located near (far from) the  $O_M$  vacancy.

The structure of the reduced crystal (provided in the Supplementary Materials) is obtained by relaxing the ionic coordinates in presence of the oxygen vacancy. From Table 2 and Figure 9, it can be seen that the electronic population and the spin-polarization of the atoms nearest the oxygen vacancy (both Mn and O) are noticeably larger than their counterparts in the pristine crystal. We label the

corresponding Mn atoms as  $Mn_S^{(red.)}$  and  $Mn_M^{(red.)}$ . Due to the vacancy, they are coordinated with 5 (as opposed to 6) oxygen atoms. We would expect that the removal of an O atom would leave behind two electrons on Mn sites. In fact, it is these neighboring Mn atoms, as well as the O atoms coordinated with them which gain electron density (Table 2), and so, we label them as reduced (red.). On the other hand, the more distant (dist.) atoms in the supercell show much smaller deviations in their electron populations. Thus, the excess electronic population available in the system as a result of oxygen-removal, remains local to the site of reduction. A combination of localized orbitals and dielectric screening leads to the effect of the oxygen-vacancy diminishing with increasing distance.

Atom	Total	Spin Up	Spin Down	Polarization		
	Population					
Pristine						
Mn <sub>s</sub> [C]	13.4731	5.1401	8.3330	-3.1929		
Mn <sub>M</sub> [A]	13.5225	8.3287	5.1938	3.1350		
O <sub>S</sub> [D]	6.5212	3.2817	3.2394	0.0423		
O <sub>M</sub> [B]	6.5680	3.2969	3.2711	0.0258		
Reduced						
Mn <sub>S</sub> (dist.)	13.4734	5.1408	8.3325	-3.1917		
Mn <sub>M</sub> (dist.)	13.5217	8.3308	5.1909	3.1398		
O <sub>S</sub> (dist.)	6.5165	3.2822	3.2343	0.0479		
O <sub>M</sub> (dist.)	6.5658	3.2948	3.2710	0.0237		
Mn <sub>S</sub> <sup>(red.)</sup>	13.5232	4.8637	8.6595	-3.7958		
Mn <sub>M</sub> <sup>(red.)</sup>	13.5875	8.6647	4.9228	3.7419		
O <sub>S</sub> (red.)	6.5559	3.2970	3.2589	0.0381		
[1]O <sub>M</sub> (red.)	6.6015	3.3209	3.2806	0.0403		
[2]O <sub>M</sub> (red.)	6.6192	3.3203	3.2988	0.0215		

Table 2 For various atoms of the pristine and the reduced crystal (column 1), the total electron population (column 2), spin-up population (column 3), spin-down population (column 3) and polarization (column 4) of valence electrons, calculated using Lowdin's scheme of population analysis. For the pristine crystal, the atoms

are labeled (A-D) in accordance with Fig. 1 while for the reduced structure, the color-convention used in Fig. 11 is maintained.

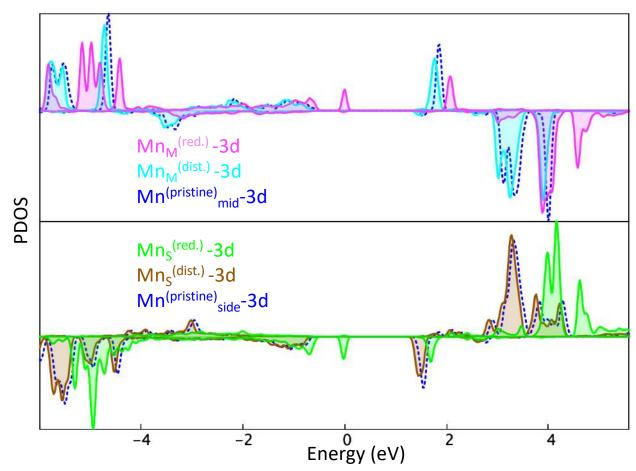


Fig. 10 Mn-3d PDOS plots contrasting contributions of atoms from the reduced crystal to those of atoms from the pristine one. The top (bottom) panel corresponds to the middle, i.e. M (side, i.e. S) site. The VBM is set to zero.

Fig. 10 showcases a comparison of the 3d PDOS of different Mn atoms:  $Mn_M^{(red.)}$  and  $Mn_S^{(red.)}$  ( $Mn_M^{(dist.)}$ ) present at the site of reduction (distant from the site of reduction). As expected, the PDOS of the distant atoms,  $Mn_M^{(dist.)}$  and  $Mn_S^{(dist.)}$ , bear noticeable resemblance with their counterparts from the pristine structure, while those of the reduced atoms,  $Mn_M^{(red.)}$  and  $Mn_S^{(red.)}$ , differ appreciably. From Table 2, it can be noted that, owing to their coordination with

fewer O atoms, the reduced Mn atoms have higher valence electronic population. This enhanced occupation elevates the unoccupied orbitals to higher energy and shifts their weight off the reduced Mn sites, as evident from the higher energy and lower intensity of the relevant Mn PDOS-peaks, respectively. For the pristine crystal, Fig. 3 reveals that for both of the Mn sites (i.e., Mn<sub>M</sub> and Mn<sub>S</sub>), the unoccupied edge of the PDOS corresponds to the respective majority spin channels. Therefore, after the thermal reduction, the excess electron available to  $Mn_M^{(red.)}$  and  $Mn_S^{(red.)}$  can be expected to go to the majority spin channel. This is consistent with Table 2, which shows that the absolute values of the polarization of the reduced Mn atoms are higher than those of the pristine counterparts. In Fig. 10, this can be associated with the isolated PDOS contribution in the majority spin channel at the Fermi level (0 eV).

#### (5) O K-edge XAS of the reduced structure

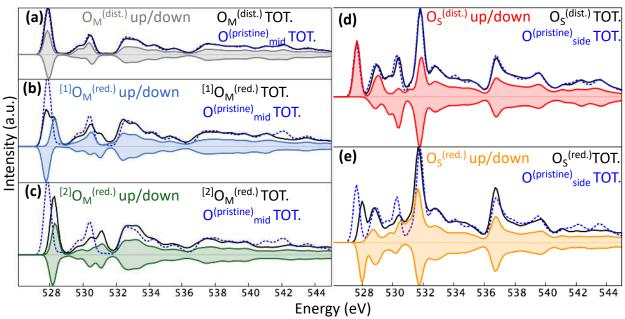


Fig. 11 O K-edge XAS of different oxygen sites of the reduced crystal. The left (right) panels correspond to  $O_M$  ( $O_S$ ) sites. In each panel, the shaded plots show the up and down spin contributions of the relevant O atom, the solid black line shows the spin-summed spectrum, while the broken blue line represents the spectrum of an  $O_M/O_S$  atom from the pristine crystal.

O K-edge X-ray absorption spectra corresponding to core-excitation of different inequivalent oxygen sites is displayed in Fig. 11, along with counterparts from the pristine crystal, to facilitate comparison. Once again, the spectra of the distant atoms are very similar to those from the pristine crystal while those of O atoms close to the vacancy-site differ substantially. For <sup>[2]</sup>O<sub>M</sub><sup>(red.)</sup>, the up and down-spin spectra do not display any drastic asymmetry since both of its neighboring Mn atoms are 5-fold coordinated due to the neighboring vacancy (i.e., they are Mn<sub>s</sub> (red.) and Mn<sub>M</sub><sup>(red.)</sup>). However, the increased electron population on these reduced Mn atoms raises the energy of their 3d orbitals, leading to a higher energy-difference between the corresponding Mn-3d and the O-2p levels, effectively making the bonding more ionic (due to decreased orbital mixing). In accordance with the tightbinding formalism, this results in a reduced O-2p contribution to the anti-bonding orbitals (see schematic in Fig. 12). Therefore, the intensity of the resultant [2]O<sub>M</sub>(red.) spectrum is lower than the  $O_M$  counterpart from the pristine crystal. On the other hand, the [1]O<sub>M</sub>(red.) atom is coordinated with two Mn atoms among which, only Mn<sub>M</sub><sup>(red.)</sup>, which has a positive spin-polarization, experiences a major enhancement in electron population. Mixing between  $^{[1]}O_{M}^{(red.)}-2p$  and  $Mn_{M}^{(red.)}-3d$  orbitals is primarily responsible for the up-spin spectrum of [1]O<sub>M</sub>(red.). Therefore, for [1]O<sub>M</sub>(red.), the first peak of the up-spin spectrum exhibits a noticeably higher energy and lower intensity compared to the down-spin counterpart. The energy-shift between the first peaks corresponding to these two spin-channels leads to a substantial reduction in the intensity of the resultant peak for [1]O<sub>M</sub>(red.), as can be seen by comparing the panels (a) and (b) of Fig. 11. The peak intensity for O<sub>S</sub><sup>(red.)</sup> is also lowered in comparison with that of pristine O<sub>S</sub>, although this lowering is less pronounced since, in the pristine as well as in the reduced crystal, only the first peak originates from mixing with Mn orbitals. The second peak, which corresponds to a different spin channel and is much lower in intensity, results mostly from mixing with Ce orbitals and therefore, does not experience any major change upon reduction. The up-spin peak of [1]O<sub>M</sub>(red.), the down-spin peak of O<sub>S</sub>(red.), and both peaks of [2]O<sub>M</sub>(red.) are associated with orbitals resulting from the mixing of O-2p with the 3d orbital of the reduced (i.e., 5 fold coordinated) Mn atom(s). The blueshift of these peaks, with respect to their counterparts in the pristine spectrum is consistent with previous reports<sup>21</sup> and expected from the tight-binding consideration.

As discussed above, for all three O atoms near the site of reduction, i.e., for atoms  ${}^{[1]}O_{M}{}^{(red.)}$ ,  ${}^{[2]}O_{M}{}^{(red.)}$  and  $O_{S}{}^{(red.)}$ , the first peak of the spectrum shows a reduction in

intensity. Therefore, the resultant O K-edge spectrum of the reduced crystal should exhibit lowering of the first peak intensity, although the exact ratio can be expected to depend on the percentage of oxygen-vacancies formed in the crystal. However, as shown in Fig. 13, at least in qualitative terms, the experimental O K-edge spectrum of reduced BCM corroborates the aforementioned conclusion of intensity-lowering.

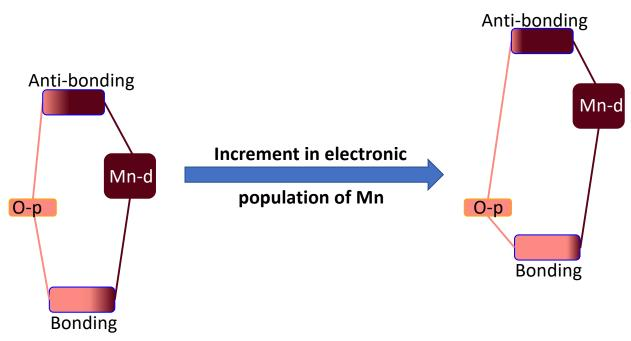


Fig 12 Schematic diagram showing a reduction in the O-p contribution to the antibonding orbital resulting from a higher population of Mn. To facilitate comparison, the O-p level is kept at the same energy. This effect is further exaggerated by the core-excited state, which draws down the O 2p orbital energies and enhances the ionicity, further reducing O character in the antibonding orbital.

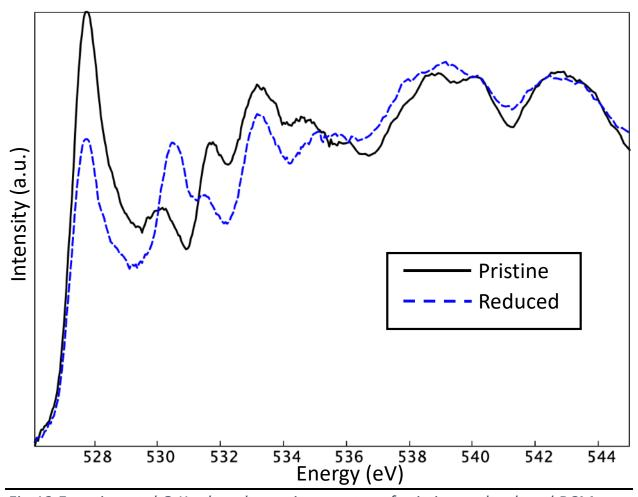


Fig 13 Experimental O K-edge absorption spectra of pristine and reduced BCM.

As a consequence of the reduction, in general the electronic population increases in the vicinity of the site of reduction. From the consideration of classical Coulombic interaction, this can be expected to result in a diminished contribution from the local DOS of these atoms to the low-energy conduction orbitals of the system. However, as we have seen in the case of the pristine crystal, quantum mechanical effects associated with orbital-mixing (within the tight-binding framework) can play a crucial role in deciding the character of the final orbital. In order to investigate further how the interplay of the O-2p and Mn-3d orbitals results in a reduction in the peak intensities for the O<sup>(red.)</sup> atoms, we compare, for the reduced crystal,

- A. the PDOS of  $Mn_S^{(dist.)}$ -3d and  $O_S^{(dist.)}$ -2p as a consequence of coreexciting the  $O_S^{(dist.)}$  atom (note that Fig. 11 indicates that this should be relatively similar to the pristine counterpart).
- B. the PDOS of  $Mn_S^{(red.)}$ -3d and  $O_S^{(red.)}$ -2p as a consequence of core-excitation of the  $O_S^{(red.)}$  atom, against

For the final core-excited state corresponding to case [A], (case[B]), let us denote the KS orbital responsible for generating the peak at 9.94 eV (10.34 eV) as  $\phi^A$  ( $\phi^B$ ). Further, let <sup>[A]</sup>C[Mn] and <sup>[A]</sup>C[O] (<sup>[B]</sup>C[Mn] and <sup>[B]</sup>C[O]) denote, respectively, the contribution from the Lowdin-orthogonalized Mn<sub>S</sub>(red.)-3d and O<sub>S</sub>(red.)-2p (Mn<sub>S</sub>(dist.)-3d and O<sub>S</sub>(dist.)-2p) atomic-orbitals to  $\phi^A$  ( $\phi^B$ ). Note that the O<sub>S</sub>(red.)-2p and the O<sub>S</sub>(dist.)-2p orbitals are responsible for the corresponding first-peaks in the absorption spectra shown in Fig. 11. The computed values of the aforementioned contributions reveal that

$$\frac{{}^{[A]}C[Mn]}{{}^{[B]}C[Mn]}=0.86 \text{ while } \frac{{}^{[A]}C[O]}{{}^{[B]}C[O]}=2.3.$$

In other words, creation of the oxygen-vacancy results in a lowering of the contribution of the 2p orbital of the core-excited O<sub>S</sub> atom at the conduction bandedge. Conversely, the contribution of the Mn<sub>s</sub> 3d orbital is enhanced. We note here that the difference in the Lowdin population of the Mn<sub>s</sub><sup>(red.)</sup> atom in case [B] (i.e., after core-excitation of O<sub>S</sub>(dist.) and the Mn<sub>S</sub>(dist.) atom in case [A] (i.e., after coreexcitation of  $O_S^{\text{(red.)}}$ ) is 0.06 while that between the corresponding core-excited oxygens is 0.01. The higher contribution of the 2p orbital of the excited oxygen far from the site of oxygen-vacancy essentially points to the fact that, owing to the higher electronic population of Mn<sup>(red.)</sup> [see Tab. 2], the difference in the onsite energy between Mns<sup>(red.)</sup>-3d and core-excited Os<sup>(red.)</sup>-2p in case [A] is higher than that between Mn<sub>S</sub><sup>(dist.)</sup>-3d and core-excited O<sub>S</sub> <sup>(dist.)</sup>-2p in case [B]. Therefore, in accordance with the tight-binding prescription, in an anti-bonding orbital with mixed  $Mn_S-3d$  and  $O_S-2p$  character, the  $O_S-2p$  contribution would be relatively lower in case [A]. This effect is demonstrated schematically in Fig. 12. The lower O<sub>S</sub>-2p contribution in case [A] would, in turn, result in a reduction in the intensity of the corresponding XAS peak.

To summarize, a qualitative theoretical analysis combining first-principles calculations and a tight-binding model reveals that the lowering of the first-peak intensity in the reduced crystal originates from a combination of two effects:

- 1. Lifting of degeneracy between the up and the down spin peaks for  $^{[1]}O_{M}^{(red.)}$ , as shown in Fig. 11, and
- 2. Reduction in the O-2*p* contribution to the unoccupied orbitals, as illustrated schematically in Fig. 12.

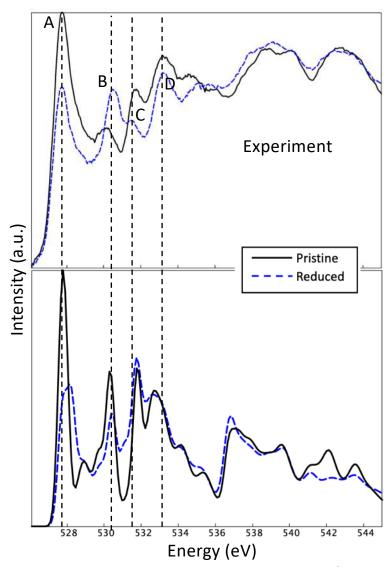


Fig. 14 Top panel shows the experimental O K-edge spectra of the pristine and the reduced crystal (same as Fig. 13). Bottom panel shows the simulated spectrum of the pristine crystal in black solid line (same as that shown in black line in Fig. 8(b). The broken blue line in the bottom panel shows a model spectrum calculated approximately for the reduced triple. Further details are provided in the text

Fig. 14 shows, along with the experimental counterparts, the simulated O K-edge spectrum for pristine BCM and a model spectrum for the reduced crystal. In the

latter, we have accounted, in an approximate manner, only for the O atoms coordinating the reduced triple (see Fig. 9 in the main manuscript). More specifically, this is calculated as (1/11) x  $\left[3 \times I(O_S^{(dist.)}) + 3 \times I(O_S^{(red.)}) + 3 \times I(I_S^{(red.)})\right]$ )+ 2 x I( $^{[2]}O_{M}^{(red.)}$ ), where I( $O_{m}$ ) denotes the spectrum of the  $O_{m}$  atom. Note that the actual spectrum of the reduced crystal will contain contributions from all O atoms present in the crystal, not just the O atoms coordinating the reduced triple. The contributions coming from all O atoms occupying inequivalent sites in the reduced crystal will, in principle, be different. Therefore, the final spectrum will depend, in a complicated manner, not only on the density but also on the distribution of the defects. If the thermal reduction results in removal of two oxygens coordinating the same triple, the spectra would likely be significantly different. Note, for example, that the first-peak of the experimental absorption spectra for the pristine and the reduced crystal are coincident on the energy-axis. On the other hand, in the O K-edge EELS spectra reported in Ref.<sup>20</sup>, a noticeable blueshift is reported with increasing thermal reduction, especially at 700° C. As discussed in section (5), such a blueshift is expected in the spectral contribution of the O<sup>(red.)</sup> atoms. Similarly, owing to the change in the anti-bonding orbital as well as spin-splitting, the O<sup>(red.)</sup> K-edge spectra will experience a reduction in the intensity of the first peak. The degree of prominence of such features in the net experimental spectrum will, however, be dictated by the density and distribution of the oxygen vacancies and by the probe-depth and resolution of the experiment. Notably, the measured overall red-shift in the spectral features at and above 536 eV is reproduced in our simulations.

# **Conclusion**

In conclusion, with a combination of theoretical and experimental studies, in this paper we present a detailed description of the electronic structure of the  $BaCe_{0.25}Mn_{0.75}O_{3-\delta}$  crystal in its pristine and reduced form. The electronic structure is probed experimentally with the help of O K-edge XAS, which shows a substantial reduction in the first-peak intensity as a result of oxygen-removal. On the theory front, DFT based first-principles calculations are performed to obtain the PDOS and to plot, in real-space, the occupied and the unoccupied orbitals. On the basis of these ab initio results, we propose a simple scheme of orbital-mixing between the O and the ligand orbitals consistent with the tight-binding model and the crystal field theory. Furthermore, using state-of-the-art spectroscopic simulations using

the MBXAS method, we provide an in-depth analysis of the O *K*-edge spectrum by associating the spectral peaks with the relevant unoccupied electronic orbitals. We show that the low-energy peaks can mostly be attributed to O-2*p* and Mn-3*d* mixing, while the presence of Ce-4*f* orbitals are observed only at relatively higher energy. For the reduced crystal, our calculations reveal that, owing to dielectric screening, the change in electron-density is heavily localized around the site of reduction. At atomic sites distant from the oxygen-vacancy, the density is practically identical to that of the pristine counterpart. Finally, the simulated spectra replicate the qualitative lowering of the *K*-edge intensity for O atoms close to the vacancy-site. Within the tight-binding formalism, this can be explained in terms of the reduction in the relative contribution of these O atoms to the frontier unoccupied orbitals.

- (1) Rao, C. N. R.; Dey, S. Solar Thermochemical Splitting of Water to Generate Hydrogen. *Proc. Natl. Acad. Sci. U.S.A.* **2017**, *114* (51), 13385–13393. https://doi.org/10.1073/pnas.1700104114.
- (2) Nakamura, T. Hydrogen Production from Water Utilizing Solar Heat at High Temperatures. *Solar Energy* **1977**, *19* (5), 467–475. https://doi.org/10.1016/0038-092X(77)90102-5.
- (3) Steinfeld, A. Solar Thermochemical Production of Hydrogen—a Review. *Solar Energy* **2005**, 78 (5), 603–615. https://doi.org/10.1016/j.solener.2003.12.012.
- (4) McDaniel, A. H. Renewable Energy Carriers Derived from Concentrating Solar Power and Nonstoichiometric Oxides. *Current Opinion in Green and Sustainable Chemistry* **2017**, *4*, 37–43. https://doi.org/10.1016/j.cogsc.2017.02.004.
- (5) Chueh, W. C.; Falter, C.; Abbott, M.; Scipio, D.; Furler, P.; Haile, S. M.; Steinfeld, A. High-Flux Solar-Driven Thermochemical Dissociation of CO <sub>2</sub> and H <sub>2</sub> O Using Nonstoichiometric Ceria. *Science* **2010**, *330* (6012), 1797–1801. https://doi.org/10.1126/science.1197834.
- (6) Chueh, W. C.; Haile, S. M. A Thermochemical Study of Ceria: Exploiting an Old Material for New Modes of Energy Conversion and CO <sub>2</sub> Mitigation. *Phil. Trans. R. Soc. A.* **2010**, *368* (1923), 3269–3294. https://doi.org/10.1098/rsta.2010.0114.
- (7) Siegel, N. P.; Miller, J. E.; Ermanoski, I.; Diver, R. B.; Stechel, E. B. Factors Affecting the Efficiency of Solar Driven Metal Oxide Thermochemical Cycles. *Ind. Eng. Chem. Res.* **2013**, 52 (9), 3276–3286. https://doi.org/10.1021/ie400193q.
- (8) Cheng, W.-H.; de la Calle, A.; Atwater, H. A.; Stechel, E. B.; Xiang, C. Hydrogen from Sunlight and Water: A Side-by-Side Comparison between Photoelectrochemical and Solar Thermochemical Water-Splitting. *ACS Energy Lett.* **2021**, *6* (9), 3096–3113. https://doi.org/10.1021/acsenergylett.1c00758.
- (9) McDaniel, A. H.; Miller, E. C.; Arifin, D.; Ambrosini, A.; Coker, E. N.; O'Hayre, R.; Chueh, W. C.; Tong, J. Sr- and Mn-Doped LaAlO3–δ for Solar Thermochemical H2 and CO Production. Energy Environ. Sci. 2013, 6 (8), 2424. https://doi.org/10.1039/c3ee41372a.
- (10) Yang, C.-K.; Yamazaki, Y.; Aydin, A.; Haile, S. M. Thermodynamic and Kinetic Assessments of Strontium-Doped Lanthanum Manganite Perovskites for Two-Step Thermochemical

- Water Splitting. *J. Mater. Chem. A* **2014**, *2* (33), 13612–13623. https://doi.org/10.1039/C4TA02694B.
- (11) Sai Gautam, G.; Stechel, E. B.; Carter, E. A. Exploring Ca–Ce–M–O (M = 3d Transition Metal) Oxide Perovskites for Solar Thermochemical Applications. *Chem. Mater.* **2020**, *32* (23), 9964–9982. https://doi.org/10.1021/acs.chemmater.0c02912.
- (12) Emery, A. A.; Saal, J. E.; Kirklin, S.; Hegde, V. I.; Wolverton, C. High-Throughput Computational Screening of Perovskites for Thermochemical Water Splitting Applications. *Chem. Mater.* **2016**, *28* (16), 5621–5634. https://doi.org/10.1021/acs.chemmater.6b01182.
- (13) McDaniel, A. H.; Ambrosini, A.; Coker, E. N.; Miller, J. E.; Chueh, W. C.; O'Hayre, R.; Tong, J. Nonstoichiometric Perovskite Oxides for Solar Thermochemical H2 and CO Production. *Energy Procedia* **2014**, *49*, 2009–2018. https://doi.org/10.1016/j.egypro.2014.03.213.
- (14) Vieten, J.; Bulfin, B.; Huck, P.; Horton, M.; Guban, D.; Zhu, L.; Lu, Y.; Persson, K. A.; Roeb, M.; Sattler, C. Materials Design of Perovskite Solid Solutions for Thermochemical Applications. *Energy Environ. Sci.* 2019, 12 (4), 1369–1384. https://doi.org/10.1039/C9EE00085B.
- (15) Barcellos, D. R.; Coury, F. G.; Emery, A.; Sanders, M.; Tong, J.; McDaniel, A.; Wolverton, C.; Kaufman, M.; O'Hayre, R. Phase Identification of the Layered Perovskite Ce <sub>x</sub> Sr <sub>2-x</sub> MnO <sub>4</sub> and Application for Solar Thermochemical Water Splitting. *Inorg. Chem.* **2019**, *58* (12), 7705–7714. https://doi.org/10.1021/acs.inorgchem.8b03487.
- (16) R. Barcellos, D.; Sanders, M. D.; Tong, J.; McDaniel, A. H.; O'Hayre, R. P. BaCe <sub>0.25</sub> Mn <sub>0.75</sub> O <sub>3-δ</sub> —a Promising Perovskite-Type Oxide for Solar Thermochemical Hydrogen Production. Energy Environ. Sci. 2018, 11 (11), 3256–3265. https://doi.org/10.1039/C8EE01989D.
- (17) Liang, Y.; Prendergast, D. Quantum Many-Body Effects in x-Ray Spectra Efficiently Computed Using a Basic Graph Algorithm. *Phys. Rev. B* **2018**, *97* (20), 205127. https://doi.org/10.1103/PhysRevB.97.205127.
- (18) Liang, Y.; Vinson, J.; Pemmaraju, S.; Drisdell, W. S.; Shirley, E. L.; Prendergast, D. Accurate X-Ray Spectral Predictions: An Advanced Self-Consistent-Field Approach Inspired by Many-Body Perturbation Theory. *Phys. Rev. Lett.* **2017**, *118* (9), 096402. https://doi.org/10.1103/PhysRevLett.118.096402.
- (19) Hoffmann, R. How Chemistry and Physics Meet in the Solid State. *Angew. Chem. Int. Ed. Engl.* **1987**, *26* (9), 846–878. https://doi.org/10.1002/anie.198708461.
- (20) Trindell, J. A.; McDaniel, A. H.; Ogitsu, T.; Ambrosini, A.; Sugar, J. D. Probing Electronic and Structural Transformations during Thermal Reduction of the Promising Water Splitting Perovskite BaCe <sub>0.25</sub> Mn <sub>0.75</sub> O <sub>3</sub>. *Chem. Mater.* **2022**, acs.chemmater.2c00731. https://doi.org/10.1021/acs.chemmater.2c00731.
- (21) Roychoudhury, S.; Qiao, R.; Zhuo, Z.; Li, Q.; Lyu, Y.; Kim, J.-H.; Liu, J.; Lee, E.; Polzin, B. J.; Guo, J.; Yan, S.; Hu, Y.; Li, H.; Prendergast, D.; Yang, W. Deciphering the Oxygen Absorption Pre-Edge: A Caveat on Its Application for Probing Oxygen Redox Reactions in Batteries. *ENERGY & ENVIRONMENTAL MATERIALS* **2021**, *4* (2), 246–254. https://doi.org/10.1002/eem2.12119.

# Supplementary Materials for "Investigating the Electronic Structure of Prospective Water-splitting Oxide BaCe<sub>0.25</sub>Mn<sub>0.75</sub>O<sub>3-δ</sub> Before and After Thermal Reduction"

Subhayan Roychoudhury§, Sarah Shulda¶, Anuj Goyal¶, Robert Bell¶, Sami Sainio‡, Nicholas Strange‡, James Eujin Park#, Eric N. Coker#, Stephan Lany¶, David Ginley¶, and David Prendergast§

§ The Molecular Foundry, Lawrence Berkeley National Laboratory, Berkeley CA 94720, USA

¶National Renewable Energy Laboratory, Golden, Colorado 80401, USA ‡SLAC National Accelerator Laboratory, Menlo Park, CA 94025 #Sandia National Laboratories, Albuquerque, New Mexico 87185, USA

# **Details of XAS Experiment:**

X-Ray absorption spectroscopy data was acquired at the Stanford Synchrotron Radiation Lightsource (SSRL). For analysis of the oxygen K-edge, collected on beam line 10-1, a thin layer of BCM powder was spread on carbon tape. Total fluorescence yield spectra were obtained with a silicon diode AXUV100. An oxygen reference spectrum was collected simultaneously with data collection at the oxygen edge for both (reduced and oxidized) samples. The sample data was put on an absolute energy grid for direct comparison by aligning the refence spectra and shifting the sample data correspondingly. Specific to this beamline, an agglomerate of chemical species resides permanently within the beam path for reference collection. Two spectra at three different spots were collected and averaged for each sample. Alignment and averaging were carried out in Athena¹. Normalization was carried out with Igor Pro (Wavemetrics, Lake Oswego, OR, USA). O1s spectra were base line corrected by subtracting the minimum pre-edge value to bring preedge to 0 and then were divided by the average of the region after the main

features (after 547eV). In-situ heating experiments at the Mn K-edge and Ce L-edges were carried out on beamline 4-1 using an in-situ chamber fabricated at Sandia National Laboratory. All data was collected in fluorescence using a Ge array fluorescence detector. Three spectra were collected, normalized, aligned, and then averaged for each sample. For normalization, the pre-edge was fit to a line and the extended region fit to a 3-term quadratic polynomial. Reference foils were collected simultaneously with sample data acquisition to enable accurate alignment of all spectra (to place all spectra on an absolute energy grid). Data normalization, alignment, and averaging was carried out in Athena<sup>1</sup>.

#### **Computational Details:**

DFT based first-principles calculations of electronic structure are performed with the Quantum Espresso software package. Plane-wave energy cutoff of 35 eV and 280 eV are used for wavefunction and energy, respectively. PBE exchangecorrelation functional and Ultrasoft pseudopotentials have been used throughout. In calculations of the x-ray excited states, the core-excited oxygen atom is represented by a modified pseudopotential which encodes the effects of the corehole. Hubbard U values of 3.9 eV and 5.4 eV are used for the Mn-3d orbitals and the Ce-4f orbitals, respectively. In order to mitigate the effects of the interaction between the periodic images of the core-excited atom, we use a large supercell in our XAS calculations (parameters provided below). Therefore, the self-consistent field calculations are performed at the k=0 point only. A uniform (i.e., independent of the incident frequency) broadening of 0.2 eV is used to generate the spectra. Results obtained using other energies for broadening are shown in Fig. S2. The relative alignment of the spectra of different O atoms is determined with the help of the total energies of the FCH states and the energies of the lowest unoccupied orbitals. If, for the FCH state corresponding to core-excitation of the i-th (j-th) O atom,  $E_i$  ( $E_i$ ) is the sum of the total energy and the KS energy of the lowest unoccupied orbital, then the onset-energy for the spectrum of the i-th O atom will be higher than that of the *j*-th O atom by  $(E_i - E_j)$ .

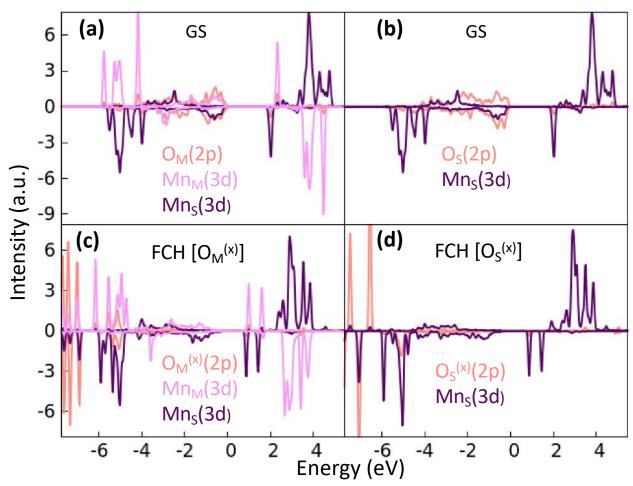


Fig. S1 Figure showing the PDOS of Mn and O atoms before and after the X-ray absorption process. Panel (a) and panel (b) show, respectively, the GS 2p PDOS of an  $O_M$  and an  $O_S$  atom along with the 3d PDOS of the neighboring atoms. Panel (c) (panel(d)) shows, for the FCH state obtained by core-exciting an  $O_M$  ( $O_S$ ) atom, the 2p PDOS of the core-excited atom  $O_M$  ( $O_S$ ), along with the 3d PDOS of the neighboring Mn atoms.

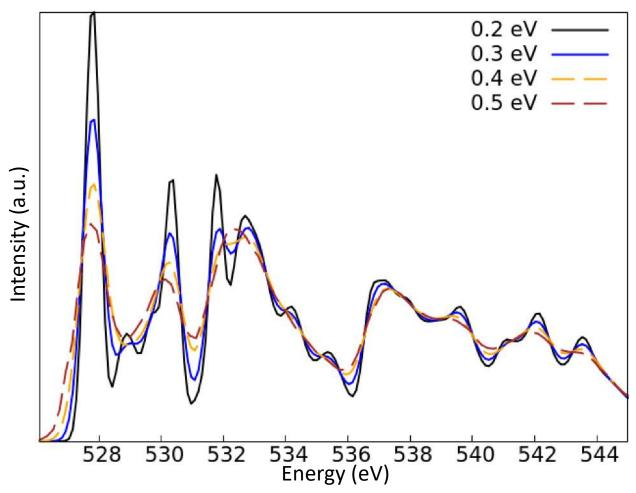


Fig. S2 O K-edge spectrum of the pristine BCM crystal using different energies for broadening.

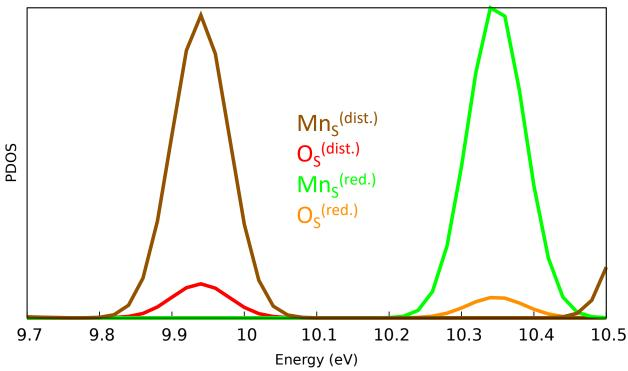


Fig. S3 The green and orange lines show, at the conduction band edge, the PDOS, respectively, of  $Mn_S^{(red.)}$ -3d and  $O_S^{(red.)}$ -2p corresponding to the SCF resulting from core-excitation of the  $O_S^{(red.)}$  atom. The brown and the red lines show the conduction band-edge PDOS of  $Mn_S^{(dist.)}$ -3d and  $O_S^{(dist.)}$ -2p for the SCF resulting from core-excitation of the  $O_S^{(dist.)}$  atom. The  $O_S^{(red.)}$ -2p orbital generates the first-peak in the  $O_S^{(red.)}$  K-edge spectrum shown in Fig. 11 (bottom right panel) while the  $O_S^{(dist.)}$ -2p orbital is responsible for the  $O_S^{(dist.)}$  K-edge first-peak in Fig. 11 (top tight panel).

## **Structure of the Crystal**

## **Superell Parameters**

Lattice Parameter, a<sub>0</sub>: 38.5438 a.u.

Crystal axes in units of  $a_0$ a(1) = (0.500000 - 0.866025 - 0.000065)

```
a(2) = (0.500041 \ 0.288699 \ 0.000000)
a(3) = (-0.166698 \ 0.288729 \ 0.953047)
```

<u>Ionic coordinates of the pristine crystal in Angstrom (Mn1 and Mn2 atoms are spin-polarized along opposite directions)</u>:

```
3.3992982800040
                      -5.8877571473726
                                          5.9030879974125
Ba
Ba
    1.6992753014839
                      -2.9432306153339
                                         15.6224917664166
Ba
    8.4988409553240
                      -2.9435347977983
                                          5.9030879992436
    6.7988179768038
                       0.0009917342405
                                         15.6224917682477
Ba
    8.4984193486792
                      -14.7196939519691
                                           5.9024215079341
Ba
    6.7983963701591
                      -11.7751674199303
                                          15.6218252769381
Ba 13.5979620239991
                      -11.7754716023947
                                           5.9024215097652
Ba 11.8979390454790
                      -8.8309450703559
                                         15.6218252787692
                       0.0003224297127
                                          5.9034212430673
    3.3995090833264
Ba
    1.6994861048063
                       2.9448489617515
                                         15.6228250120713
                                          5.9034212448984
    8.4990517586464
                       2.9445447792871
    6.7990287801262
Ba
                       5.8890713113259
                                         15.6228250139024
Ba
    8.4986301520016
                      -8.8316143748837
                                          5.9027547535889
    6.7986071734815
                      -5.8870878428449
                                         15.6221585225929
Ba
Ba 13.5981728273215
                      -5.8873920253093
                                          5.9027547554200
Ba 11.8981498488014
                      -2.9428654932706
                                         15.6221585244240
Ba
    5.0991316821485
                      -2.9435103526960
                                          3.8153160382894
    3.3991087036284
                                         13.5347198072935
                       0.0010161793427
Ba 10.1986743574684
                       0.0007119968783
                                          3.8153160401205
   8.4986513789483
                       2.9452385289171
                                         13.5347198091246
Ba 10.1982527508237
                      -11.7754471572924
                                           3.8146495488110
   8.4982297723035
                      -8.8309206252537
                                         13.5340533178150
Ba 15.2977954261436
                      -8.8312248077181
                                          3.8146495506421
Ba 13.5977724476235
                      -5.8866982756793
                                         13.5340533196461
    5.0993424854709
                       2.9445692243894
                                          3.8156492839442
    3.3993195069508
                       5.8890957564281
                                         13.5350530529482
Ba
Ba 10.1988851607908
                       5.8887915739637
                                          3.8156492857753
    8.4988621822707
                       8.8333181060025
                                         13.5350530547793
Ba 10.1984635541461
                      -5.8873675802071
                                          3.8149827944658
    8.4984405756259
                      -2.9428410481683
                                         13.5343865634698
Ba 15.2980062294660
                      -2.9431452306327
                                          3.8149827962969
Ba 13.5979832509459
                       0.0013813014061
                                         13.5343865653009
    5.0990564182092
                      -2.9433798354133
                                          8.2066141932703
Ba
Ba
    3.3990334396890
                       0.0011466966254
                                         17.9260179622743
Ba 10.1985990935291
                       0.0008425141610
                                          8.2066141951014
   8.4985761150090
                       2.9453690461998
                                         17.9260179641054
Ba 10.1981774868843
                      -11.7753166400098
                                           8.2059477037918
   8.4981545083642
                      -8.8307901079710
                                         17.9253514727959
Ba 15.2977201622043
                      -8.8310942904354
                                          8.2059477056229
Ba 13.5976971836841
                      -5.8865677583966
                                         17.9253514746270
Ba
    5.0992672215316
                       2.9446997416720
                                          8.2069474389250
Ba
    3.3992442430114
                       5.8892262737108
                                         17.9263512079291
```

```
Ba 10.1988098968515
                       5.8889220912464
                                          8.2069474407561
    8.4987869183314
                       8.8334486232852
                                         17.9263512097602
   10.1983882902067
                      -5.8872370629244
                                          8.2062809494466
    8.4983653116866
                      -2.9427105308856
                                         17.9256847184506
Ba 15.2979309655267
                      -2.9430147133500
                                          8.2062809512777
Ba 13.5979079870065
                       0.0015118186888
                                         17.9256847202818
Ba
    3.3995843472658
                       0.0001919124300
                                          1.5121230880864
Ba
    1.6995613687456
                       2.9447184444688
                                         11.2315268570905
    8.4991270225857
                       2.9444142620044
                                          1.5121230899175
Ba
Ba
    6.7991040440656
                       5.8889407940432
                                         11.2315268589216
                      -8.8317448921664
                                          1.5114565986080
Ra
    8.4987054159409
    6.7986824374208
                      -5.8872183601276
                                         11.2308603676121
  13.5982480912609
                      -5.8875225425920
                                          1.5114566004391
   11.8982251127407
                      -2.9429960105533
                                         11.2308603694432
Ba
    3.3993735439434
                      -5.8878876646553
                                          1.5117898424317
Ba
    1.6993505654232
                      -2.9433611326166
                                         11.2311936114357
Ra
    8.4989162192633
                      -2.9436653150810
                                          1.5117898442628
Ba
    6.7988932407432
                       0.0008612169578
                                         11.2311936132668
Ba
    8.4984946126185
                      -14.7198244692518
                                           1.5111233529532
Ba
    6.7984716340984
                      -11.7752979372130
                                          11.2305271219573
  13.5980372879385
                      -11.7756021196774
                                           1.5111233547844
Ba 11.8980143094183
                      -8.8310755876386
                                         11.2305271237884
Ce
    0.0000000000000
                       0.00000000000000
                                          0.00000000000000
Ce -1.7000229785201
                       2.9445265320388
                                          9.7194037690040
Ce
    5.0995426753199
                       2.9442223495743
                                          0.0000000018311
Ce
    3.3995196967998
                       5.8887488816131
                                          9.7194037708351
Ce
    5.0991210686751
                      -8.8319368045964
                                         -0.0006664894784
Ce
    3.3990980901550
                      -5.8874102725576
                                          9.7187372795256
Ce 10.1986637439951
                      -5.8877144550221
                                         -0.0006664876473
Ce
    8.4986407654750
                      -2.9431879229833
                                          9.7187372813567
Ce
    5.0993318719975
                      -2.9438572275110
                                         -0.0003332438237
Ce
    3.3993088934774
                       0.0006693045277
                                          9.7190705251804
Ce 10.1988745473175
                       0.0003651220633
                                         -0.0003332419926
Ce
    8.4988515687973
                       2.9448916541021
                                          9.7190705270115
Ce 10.1984529406727
                      -11.7757940321075
                                          -0.0009997333021
    8.4984299621526
                      -8.8312675000687
                                          9.7184040357019
Ce 15.2979956159926
                      -8.8315716825331
                                         -0.0009997314710
Ce 13.5979726374725
                      -5.8870451504943
                                          9.7184040375331
Mn1
     1.6997598483999
                        2.9443744408066
                                           4.8597018854176
Mn1 -0.0002631301202
                        5.8889009728453
                                          14.5791056544216
Mn1
     6.7993025237198
                        5.8885967903809
                                           4.8597018872487
Mn1
     5.0992795451997
                        8.8331233224197
                                          14.5791056562527
Mn1
     6.7988809170751
                       -5.8875623637899
                                           4.8590353959391
                       -2.9430358317511
Mn1
     5.0988579385549
                                          14.5784391649432
Mn1 11.8984235923950
                       -2.9433400142155
                                           4.8590353977702
Mn1 10.1984006138749
                        0.0011865178233
                                          14.5784391667743
Mn1
     6.7990941696678
                        0.0005130610966
                                           7.3894409247774
Mn1
     5.0990711911476
                        2.9450395931354
                                          17.1088446937815
Mn1 11.8986368449877
                        2.9447354106709
                                           7.3894409266085
Mn1 10.1986138664676
                        5.8892619427097
                                          17.1088446956126
```

```
Mn1 11.8982152383429
                       -8.8314237434998
                                           7.3887744352990
Mn1 10.1981922598228
                       -5.8868972114611
                                          17.1081782043030
Mn1 16.9977579136629
                       -5.8872013939255
                                           7.3887744371301
Mn1 15.2977349351427
                       -2.9426748618867
                                          17.1081782061342
Mn1
     1.6995465958072
                       -2.9437009840799
                                           2.3292963565793
Mn1 -0.0004763827130
                        0.0008255479589
                                          12.0487001255833
Mn1
     6.7990892711271
                        0.0005213654945
                                           2.3292963584104
Mn1
     5.0990662926070
                        2.9450478975332
                                          12.0487001274144
Mn1
     6.7986676644823
                       -11.7756377886763
                                            2.3286298671008
Mn1
     5.0986446859622
                       -8.8311112566375
                                          12.0480336361049
Mn1 11.8982103398023
                       -8.8314154391020
                                           2.3286298689320
Mn1 10.1981873612821
                       -5.8868889070632
                                          12.0480336379360
Mn2
     1.6995490450775
                       -2.9437051362788
                                           4.8593686397628
Mn2 -0.0004739334426
                        0.0008213957600
                                          14.5787724087668
Mn2
     6.7990917203974
                        0.0005172132955
                                           4.8593686415939
Mn2
     5.0990687418773
                        2.9450437453343
                                          14.5787724105979
Mn2
     6.7986701137527
                       -11.7756419408752
                                            4.8587021502844
Mn2
     5.0986471352325
                       -8.8311154088365
                                          14.5781059192884
Mn2 11.8982127890726
                       -8.8314195913009
                                           4.8587021521155
Mn2 10.1981898105525
                       -5.8868930592621
                                          14.5781059211195
     1.6997622976702
Mn2
                        2.9443702886076
                                           7.3897741686011
Mn2 -0.0002606808499
                                          17.1091779376051
                        5.8888968206464
Mn2
     6.7993049729902
                        5.8885926381820
                                           7.3897741704322
Mn2
     5.0992819944700
                        8.8331191702207
                                          17.1091779394362
Mn2
     6.7988833663454
                       -5.8875665159888
                                           7.3891076791227
Mn2
     5.0988603878252
                       -2.9430399839500
                                          17.1085114481267
Mn2 11.8984260416653
                       -2.9433441664144
                                           7.3891076809538
Mn2 10.1984030631452
                        0.0011823656243
                                          17.1085114499578
Mn2
     6.7988784678047
                       -5.8875582115909
                                           2.3289631127556
Mn2
     5.0988554892846
                       -2.9430316795521
                                          12.0483668817597
Mn2 11.8984211431247
                       -2.9433358620166
                                           2.3289631145867
Mn2 10.1983981646045
                        0.0011906700222
                                          12.0483668835908
                       -14.7194950161873
Mn2 11.8979995364799
                                            2.3282966232772
Mn2 10.1979765579597
                       -11.7749684841486
                                           12.0477003922812
Mn2 16.9975422117998
                       -11.7752726666130
                                            2.3282966251083
Mn2 15.2975192332797
                       -8.8307461345742
                                          12.0477003941123
   6.0518685395084
                     -4.5936989226439
                                         6.0810425107902
   4.3518455609883
                     -1.6491723906051
                                        15.8004462797943
0 11.1514112148284
                     -1.6494765730695
                                         6.0810425126213
   9.4513882363082
                      1.2950499589693
0
                                        15.8004462816254
0
                     -13,4256357272403
 11.1509896081836
                                          6.0803760213118
0
   9.4509666296634
                     -10.4811091952015
                                         15.7997797903158
0 16.2505322835035
                     -10.4814133776659
                                          6.0803760231429
                     -7.5368868456272
  14.5505093049834
                                        15.7997797921469
0
0
   6.0520695928534
                     -1.2931696830465
                                         6.0816616470464
0
   4.3520466143333
                      1.6513568489923
                                        15.8010654160505
0 11.1516122681734
                      1.6510526665279
                                         6.0816616488775
   9.4515892896532
                      4.5955791985667
                                        15.8010654178816
                     -10.1251064876429
0 11.1511906615286
                                          6.0809951575680
   9.4511676830084
                     -7.1805799556041
                                        15.8003989265720
```

```
0 16.2507333368485
                     -7.1808841380685
                                         6.0809951593991
  14.5507103583284
                                        15.8003989284031
                     -4.2363576060298
0
   3.1936366615992
                      2.9444711569437
                                         6.0819948916698
0
   1.4936136830791
                      5.8889976889825
                                        15.8013986606739
0
   8.2931793369192
                      5.8886935065181
                                         6.0819948935009
0
   6.5931563583990
                      8.8332200385568
                                        15.8013986625050
0
   8.2927577302744
                     -5.8874656476527
                                         6.0813284021914
                                        15.8007321711954
0
   6.5927347517543
                     -2.9429391156139
0 13.3923004055943
                     -2.9432432980784
                                         6.0813284040225
0 11.6922774270742
                      0.0012832339604
                                        15.8007321730265
   0.9527377208559
                      1.6506875444646
                                         6.0819948908701
0
 -0.7472852576643
                      4.5952140765033
                                        15.8013986598741
0
   6.0522803961758
                      4.5949098940389
                                         6.0819948927012
0
   4.3522574176557
                      7.5394364260777
                                        15.8013986617052
0
   6.0518587895310
                     -7.1812492601318
                                         6.0813284013917
0
   4.3518358110109
                     -4.2367227280931
                                        15.8007321703957
                     -4.2370269105575
0
  11.1514014648510
                                         6.0813284032228
0
   9.4513784863308
                     -1.2925003785187
                                        15.8007321722268
0
                     -2.9436084201417
   3.1934258582768
                                         6.0816616460151
0
   1.4934028797567
                      0.0009181118971
                                        15.8010654150191
0
   8.2929685335968
                      0.0006139294327
                                         6.0816616478462
0
   6.5929455550766
                      2.9451404614714
                                        15.8010654168502
0
   8.2925469269520
                     -11.7755452247381
                                          6.0809951565366
   6.5925239484319
                     -8.8310186926993
                                        15.8003989255407
  13.3920896022719
                     -8.8313228751637
                                         6.0809951583677
                     -5.8867963431250
  11.6920666237518
                                        15.8003989273718
0
   0.9525366675109
                     -1.6498416951328
                                         6.0813757546139
0
 -0.7474863110093
                      1.2946848369059
                                        15.8007795236179
   6.0520793428308
                      1.2943806544415
                                         6.0813757564450
0
   4.3520563643107
                      4.2389071864803
                                        15.8007795254490
0
   6.0516577361860
                     -10.4817784997292
                                          6.0807092651355
   4.3516347576659
                     -7.5372519676905
0
                                        15.8001130341395
0
  11.1512004115060
                     -7.5375561501549
                                         6.0807092669666
0
                     -4.5930296181161
   9.4511774329858
                                        15.8001130359706
0
   2.4467722259665
                      1.6505109996606
                                         3.6376947705665
0
   0.7467492474464
                      4.5950375316993
                                        13.3570985395705
0
                      4.5947333492349
   7.5463149012865
                                         3.6376947723976
0
   5.8462919227663
                      7.5392598812737
                                        13.3570985414016
0
   7.5458932946417
                     -7.1814258049358
                                         3.6370282810881
0
   5.8458703161215
                     -4.2368992728971
                                        13.3564320500921
  12.6454359699616
0
                     -4.2372034553615
                                         3.6370282829192
0
  10.9454129914415
                     -1.2926769233227
                                        13.3564320519232
0
   5.3052149071981
                      0.0004204971584
                                         3.6370756353416
   3.6051919286780
                      2.9449470291971
                                        13.3564794043457
0
0 10.4047575825180
                      2.9446428467327
                                         3.6370756371727
   8.7047346039979
                      5.8891693787715
                                        13.3564794061768
0 10.4043359758733
                     -8.8315163074380
                                         3.6364091458632
   8.7043129973531
                     -5.8869897753993
                                        13.3558129148673
0 15.5038786511932
                     -5.8872939578637
                                         3.6364091476943
0 13.8038556726731
                     -2.9427674258249
                                        13.3558129166984
```

```
0
   7.5459030446191
                     -4.5938754674479
                                         3.6367423904866
                     -1.6493489354091
                                        13.3561461594907
   5.8458800660989
0 12.6454457199390
                     -1.6496531178735
                                         3.6367423923177
0 10.9454227414189
                      1.2948734141652
                                        13.3561461613218
0 12.6450241132942
                     -13.4258122720443
                                          3.6360759010082
 10.9450011347741
                     -10.4812857400055
                                         13.3554796700122
 17.7445667886142
                     -10.4815899224699
                                          3.6360759028393
0
 16.0445438100940
                     -7.5370633904312
                                        13.3554796718433
0
   5.3050041038757
                     -5.8876590799270
                                         3.6367423896869
0
   3.6049811253556
                     -2.9431325478882
                                        13.3561461586909
  10.4045467791956
                     -2.9434367303527
                                         3.6367423915180
   8.7045238006755
                      0.0010898016861
                                        13.3561461605220
0
 10.4041251725509
                     -14.7195958845234
                                          3.6360759002084
0
   8.7041021940307
                     -11.7750693524847
                                         13.3554796692125
 15.5036678478708
                     -11.7753735349491
                                          3.6360759020396
0
  13.8036448693507
                     -8.8308470029103
                                        13.3554796710436
0
   2.4465711726215
                     -1.6500182399368
                                         3.6370756343103
0
   0.7465481941014
                      1.2945082921019
                                        13.3564794033143
0
   7.5461138479415
                      1.2942041096375
                                         3.6370756361414
0
   5.8460908694213
                      4.2387306416763
                                        13.3564794051454
0
   7.5456922412967
                     -10.4819550445333
                                          3.6364091448319
0
                     -7.5374285124945
   5.8456692627765
                                        13.3558129138359
0 12.6452349166166
                     -7.5377326949589
                                         3.6364091466630
 10.9452119380965
                     -4.5932061629201
                                        13.3558129156670
   7.5461040979641
                     -1.2933462278505
                                         3.6373615267428
   5.8460811194439
                      1.6511803041883
                                        13.3567652957469
0 12.6456467732840
                      1.6508761217239
                                         3.6373615285739
 10.9456237947639
                      4.5954026537627
                                        13.3567652975780
 12.6452251666392
                     -10.1252830324469
                                          3.6366950372644
 10.9452021881191
                     -7.1807565004081
                                        13.3560988062684
 17.7447678419592
                     -7.1810606828725
                                         3.6366950390955
  16.0447448634390
                     -4.2365341508338
                                        13.3560988080995
0
   2.4964507145836
                      4.3239924294312
                                         8.4109867367717
0
   0.7964277360635
                      7.2685189614700
                                        18.1303905057757
0
   7.5959933899036
                      7.2682147790055
                                         8.4109867386028
0
   5.8959704113834
                     10.2127413110443
                                        18.1303905076068
0
                     -4.5079443751652
   7.5955717832588
                                         8.4103202472933
   5.8955488047386
                     -1.5634178431265
                                        18.1297240162973
                     -1.5637220255909
  12.6951144585787
                                         8.4103202491244
  10.9950914800586
                                        18.1297240181284
                      1.3808045064479
0
   7.5952984046644
                     -1.3785530969637
                                         8.4106921260847
0
   5.8952754261442
                      1.5659734350750
                                        18.1300958950887
0 12.6948410799843
                      1.5656692526106
                                         8.4106921279158
                      4.5101957846494
  10.9948181014642
                                        18.1300958969199
0 12.6944194733395
                     -10.2104899015602
                                          8.4100256366063
 10.9943964948194
                     -7.2659633695214
                                        18.1294294056103
0 17.7939621486595
                     -7.2662675519858
                                         8.4100256384374
 16.0939391701393
                     -4.3217410199470
                                        18.1294294074414
   0.1066303044843
                      2.9442289661446
                                         8.4109867359188
0 -1.5933926740358
                      5.8887554981834
                                        18.1303905049229
```

```
0
   5.2061729798043
                      5.8884513157190
                                         8.4109867377499
0
   3.5061500012841
                      8.8329778477577
                                        18.1303905067540
0
   5.2057513731595
                     -5.8877078384518
                                         8.4103202464404
0
   3.5057283946394
                     -2.9431813064130
                                        18.1297240154444
0 10.3052940484794
                     -2.9434854888774
                                         8.4103202482715
   8.6052710699593
                      0.0010410431613
                                        18,1297240172755
0
   5.2059621764819
                      0.0003717386336
                                         8.4106534920952
0
   3.5059391979618
                      2.9448982706724
                                        18.1300572610992
0 10.3055048518018
                      2.9445940882079
                                         8.4106534939263
   8.6054818732817
                      5.8891206202467
                                        18.1300572629303
  10.3050832451570
                     -8.8315650659628
                                         8.4099870026167
   8.6050602666369
                     -5.8870385339241
                                        18.1293907716208
0
 15.4046259204770
                     -5.8873427163885
                                         8.4099870044478
0
 13.7046029419568
                     -2.9428161843497
                                        18.1293907734519
0
   2.4959665326668
                      1.5653041305473
                                         8.4110253699084
0
   0.7959435541467
                      4.5098306625861
                                        18.1304291389124
0
   7.5955092079868
                      4.5095264801216
                                         8.4110253717395
0
   5.8954862294666
                      7.4540530121604
                                        18.1304291407435
0
   7.5950876013420
                     -7.2666326740491
                                         8.4103588804299
0
   5.8950646228218
                     -4.3221061420103
                                        18.1297626494340
0
  12.6946302766619
                     -4.3224103244748
                                         8.4103588822610
 10.9946072981418
                     -1.3778837924360
                                        18.1297626512651
0
   2.4962399112612
                     -1.5640871476541
                                         8.4106534911169
   0.7962169327411
                      1.3804393843846
                                        18.1300572601210
0
   7.5957825865811
                      1.3801352019202
                                         8.4106534929480
0
   5.8957596080610
                      4.3246617339590
                                        18.1300572619521
0
   7.5953609799363
                     -10.3960239522505
                                          8.4099870016385
0
   5.8953380014162
                     -7.4514974202118
                                        18.1293907706425
 12.6949036552563
                     -7.4518016026762
                                         8.4099870034696
  10.9948806767361
                     -4.5072750706374
                                        18.1293907724736
                     -5.8874168891279
0
   8.3920104609906
                                         1.3077505454379
0
   6.6919874824705
                     -2.9428903570891
                                        11.0271543144419
0 13.4915531363105
                     -2.9431945395536
                                         1.3077505472690
 11.7915301577904
                      0.0013319924852
                                        11.0271543162730
 13.4911315296658
                     -14.7193536937243
                                          1.3070840559595
0 11.7911085511456
                     -11.7748271616856
                                         11.0264878249635
0 18.5906742049857
                     -11.7751313441500
                                          1.3070840577906
0 16.8906512264656
                     -8.8306048121112
                                        11.0264878267946
   0.9033423608106
                     -1.5646348260196
                                         1.3080451552720
 -0.7966806177096
                      1.3798917060192
                                        11.0274489242760
                      1.3795875235548
0
   6.0028850361305
                                         1.3080451571031
0
   4.3028620576104
                      4.3241140555936
                                        11.0274489261071
0
   6.0024634294857
                     -10.3965716306160
                                          1.3073786657936
                     -7.4520450985772
                                        11.0267824347976
   4.3024404509656
0 11.1020061048057
                     -7.4523492810416
                                         1.3073786676247
0
   9.4019831262855
                     -4.5078227490029
                                        11.0267824366287
0
   6.0021900508914
                     -7.2671803524146
                                         1.3077505445850
   4.3021670723712
                     -4.3226538203758
                                        11.0271543135891
  11.1017327262113
                     -4.3229580028402
                                         1.3077505464161
   9.4017097476912
                     -1.3784314708014
                                        11.0271543154202
```

```
0 11.1013111195665
                     -16.0991171570110
                                          1.3070840551066
   9.4012881410464
                     -13.1545906249722
                                         11.0264878241106
0 16.2008537948865
                     -13.1548948074366
                                          1.3070840569377
0 14.5008308163663
                     -10.2103682753978
                                         11.0264878259417
   6.0026742328081
                     -4.5084920535306
                                         1.3077119114483
   4.3026512542880
                     -1.5639655214918
                                        11.0271156804524
0 11.1022169081281
                     -1.5642697039563
                                         1.3077119132794
   9.4021939296079
                      1.3802568280825
                                        11.0271156822835
0 11.1017953014833
                     -13.3404288581270
                                          1.3070454219699
   9.4017723229631
                     -10.3959023260882
                                         11.0264491909740
0 16.2013379768032
                     -10.3962065085527
                                          1.3070454238010
0 14.5013149982831
                     -7.4516799765139
                                        11.0264491928051
   6.0024008542137
                     -1.3791007753291
                                         1.3080837902398
0
   4.3023778756936
                      1.5654257567097
                                        11.0274875592438
0
0 11.1019435295337
                      1.5651215742452
                                         1.3080837920709
   9.4019205510135
                      4.5096481062840
                                        11.0274875610749
0 11.1015219228889
                     -10.2110375799255
                                          1.3074173007614
   9.4014989443687
                     -7.2665110478867
                                        11.0268210697654
0 16.2010645982088
                     -7.2668152303512
                                         1.3074173025925
0 14.5010416196887
                     -4.3222886983124
                                        11.0268210715965
0
   3.2926785889931
                     -2.9435596616169
                                         1.3080837892615
0
   1.5926556104729
                      0.0009668704219
                                        11.0274875582656
0
   8.3922212643130
                      0.0006626879575
                                         1.3080837910927
   6.6921982857929
                      2.9451892199962
                                        11.0274875600967
   8.3917996576682
                     -11.7754964662133
                                          1.3074172997831
   6.6917766791481
                     -8.8309699341745
                                        11.0268210687872
0 13.4913423329882
                     -8.8312741166390
                                         1.3074173016142
0 11.7913193544680
                     -5.8867475846002
                                        11.0268210706183
```

## <u>Ionic coordinates of the reduced crystal in Angstrom (Mn1 and Mn2 atoms are spin-polarized along opposite directions)</u>:

```
-5.8645513210539
                                          5.9088414399699
Ba
    3.4040895190061
Ba
    1.7040665404859
                      -2.9200247890151
                                         15.6282452089740
    8.5032105876812
                      -14.6964881256503
                                           5.9081749504915
Ba
Ba
    6.8031876091611
                      -11.7519615936115
                                          15.6275787194956
Ba
    3.3178615110375
                       0.0685691035000
                                          5.8822084861659
Ba
    1.6178385325173
                       3.0130956355388
                                         15.6016122551699
    8.4169825797126
                      -8.7633677010964
                                          5.8815419966875
Ba
                      -5.8188411690576
                                         15.6009457656915
Ba
    6.7169596011925
Ba
    5.0784088649930
                      -2.9663778313410
                                          3.6793491705317
Ba
    3.3783858864729
                      -0.0218512993022
                                         13.3987529395358
Ba 10.1775299336682
                      -11.7983146359374
                                           3.6786826810533
Ra
    8.4775069551480
                      -8.8537881038986
                                         13.3980864500573
    5.1319315780046
Ba
                       2.9256405405172
                                          3.7896500451257
    3.4319085994845
                       5.8701670725559
                                         13.5090538141298
Ba 10.2310526466798
                      -5.9062962640793
                                          3.7889835556473
```

```
13.5083873246514
Ba
    8.5310296681596
                      -2.9617697320405
Ba
    5.0556400633749
                      -3.0145395684981
                                          8.3745257190662
Ba
    3.3556170848548
                      -0.0700130364594
                                         18.0939294880703
  10.1547611320501
                                           8.3738592295878
Ba
                      -11.8464763730946
    8.4547381535299
                      -8.9019498410558
                                         18.0932629985918
Ba
    5.1206036048368
                       2.9262833236750
                                          8.2262294990924
    3.4205806263167
                       5.8708098557138
                                         17.9456332680965
Ba
Ba 10.2197246735120
                      -5.9056534809214
                                          8.2255630096140
    8.5197016949918
                                         17.9449667786181
Ba
                      -2.9611269488827
Ba
    3.4231482612154
                       0.0129761209801
                                          1.5232703971657
Ba
    1.7231252826953
                       2.9575026530189
                                         11.2426741661697
Ba
    8.5222693298906
                      -8.8189606836163
                                          1.5226039076873
Ba
    6.8222463513704
                      -5.8744341515775
                                         11.2420076766913
  13.5928633772548
                       0.0074040315938
                                          1.5019560279765
  11.8928403987347
                       2.9519305636326
                                         11.2213597969805
Ba 18.6919844459300
                      -8.8245327730026
                                          1.5012895384981
  16.9919614674098
                      -5.8800062409638
                                         11.2206933075021
    8.5950761146876
                      -2.9919241216079
                                          5.8941707699720
    6.8950531361674
                      -0.0473975895691
                                         15.6135745389761
Ba 13.6941971833627
                      -11.8238609262043
                                           5.8935042804936
Ba 11.9941742048426
                      -8.8793343941655
                                         15.6129080494977
    8.5183723611846
                                          5.8964536811389
                       2.9614089366863
Ba
Ba
    6.8183493826645
                       5.9059354687250
                                         15.6158574501429
Ba 13.6174934298598
                      -5.8705278679102
                                          5.8957871916605
Ba 11.9174704513396
                      -2.9260013358714
                                         15.6151909606645
   10.2004668910093
                       0.0262023754860
                                          3.8158049179340
    8.5004439124892
                       2.9707289075248
                                         13.5352086869380
Ba 15.2995879596845
                      -8.8057344291104
                                          3.8151384284556
Ba 13.5995649811643
                                         13.5345421974596
                      -5.8612078970716
Ba -0.0090112759983
                       0.0161983434607
                                          3.8021901139515
Ba -1.7090342545185
                                         13.5215938829555
                       2.9607248754995
    5.0901097926768
                      -8.8157384611357
                                          3.8015236244731
    3.3900868141567
                      -5.8712119290969
                                         13.5209273934771
Ba 10.1829124240489
                       0.0043994050102
                                          8.1959829834398
    8.4828894455287
                       2.9489259370490
                                         17.9153867524439
Ba
Ba 15.2820334927240
                      -8.8275373995862
                                          8.1953164939614
Ba 13.5820105142039
                      -5.8830108675474
                                         17.9147202629654
Ba 10.1835002637261
                       5.8806382723380
                                          8.2041582660053
    8.4834772852059
                       8.8251648043767
                                         17.9235620350094
Ba 15.2826213324012
                      -2.9512985322585
                                          8.2034917765269
Ba 13.5825983538811
                      -0.0067720002197
                                         17.9228955455309
Ba
    8.4991362103609
                       2.9463798242817
                                          1.5170712772442
    6.7991132318408
                       5.8909063563205
                                         11.2364750462483
Ba
Ba 13.5982572790361
                      -5.8855569803147
                                          1.5164047877658
  11.8982343005159
                      -2.9410304482759
                                         11.2358085567698
    8.5204778274776
                      -2.8938461208796
                                          1.5623727125110
Ba
    6.8204548489575
                       0.0506804111592
                                         11.2817764815150
Ba 13.6195988961528
                      -11.7257829254760
                                           1.5617062230325
Ba 11.9195759176327
                      -8.7812563934372
                                         11.2811099920366
Ce 10.1904409535025
                       5.8675456206648
                                          0.0053540376008
```

```
8.4904179749824
Ce
                       8.8120721527035
                                          9.7247578066049
Ce 15.2895620221777
                      -2.9643911839316
                                          0.0046875481224
Ce 13.5895390436576
                      -0.0198646518929
                                          9.7240913171264
    3.3974960511682
Ce
                      -0.0016035229482
                                          9.6887710684674
Ce
    1.6974730726481
                       2.9429230090906
                                         19.4081748374714
Ce
    8.4966171198434
                      -8.8335403275446
                                          9.6881045789890
Ce
    6.7965941413232
                      -5.8890137955058
                                         19.4075083479930
Ce
    8.4925329900939
                      -2.9474050072702
                                          9.6989500904609
Ce
    6.7925100115738
                      -0.0028784752314
                                         19.4183538594649
Ce 13.5916540587691
                      -11.7793418118666
                                           9.6982836009824
Ce 11.8916310802489
                      -8.8348152798279
                                         19.4176873699865
Ce 10.2083396342900
                       0.0179591231985
                                          0.0241394416810
Ce
   8.5083166557698
                       2.9624856552373
                                          9.7435432106850
Ce 15.3074607029651
                      -8.8139776813979
                                          0.0234729522026
Ce 13.6074377244450
                      -5.8694511493591
                                          9.7428767212066
Mn1
     6.7942213973146
                       -5.8474760341253
                                           4.8549203875392
                                          14.5743241565433
Mn1
     5.0941984187944
                       -2.9029495020865
Mn1 11.8933424659897
                       -14.6794128387217
                                            4.8542538980608
Mn1 10.1933194874696
                       -11.7348863066829
                                           14.5736576670649
Mn1
     6.7912894739824
                       -0.0172173067702
                                           7.4192110384332
     5.0912664954623
                        2.9273092252686
Mn1
                                          17.1386148074373
                       -8.8491541113666
Mn1 11.8904105426576
                                           7.4185445489548
Mn1 10.1903875641374
                       -5.9046275793278
                                          17.1379483179589
Mn1
     1.7206859283224
                       -2.9138975756940
                                           2.3480077961458
Mn1
     0.0206629498023
                        0.0306289563448
                                          12.0674115651498
Mn1
     6.8198069969975
                       -11.7458343802904
                                            2.3473413066673
Mn1
     5.1197840184774
                       -8.8013078482516
                                          12.0667450756714
Mn1
     6.8164613655725
                        5.8877280669186
                                           4.8572869252217
Mn1
     5.1164383870524
                        8.8322545989574
                                          14.5766906942258
Mn1 11.9155824342477
                       -2.9442087376778
                                           4.8566204357433
Mn1 10.2155594557275
                                          14.5760242047473
                        0.0003177943610
Mn1 11.8885284531816
                        2.9332923492647
                                           7.4065109086546
Mn1 10.1885054746614
                        5.8778188813035
                                          17.1259146776586
Mn1 16.9876495218567
                       -5.8986444553317
                                           7.4058444191761
Mn1 15.2876265433366
                       -2.9541179232929
                                          17.1252481881802
Mn1
     6.8130600074064
                        0.0292125819041
                                           2.3370442435857
Mn1
                        2.9737391139429
     5.1130370288862
                                          12.0564480125897
Mn1 11.9121810760815
                       -8.8027242226923
                                           2.3363777541072
Mn1 10.2121580975614
                       -5.8581976906536
                                          12.0557815231113
Mn2
                       -2.9173257043775
                                           4.8784321553607
     1.7287594246200
Mn2
     0.0287364460999
                        0.0272008276613
                                          14.5978359243647
Mn2
     6.8278804932952
                       -11.7492625089739
                                            4.8777656658822
Mn2
     5.1278575147750
                       -8.8047359769352
                                          14.5971694348863
                        2.9414190300235
Mn2
     1.6912628440275
                                           7.3885104220945
Mn2 -0.0087601344926
                        5.8859455620623
                                          17.1079141910985
Mn2
     6.7903839127027
                       -5.8905177745729
                                           7.3878439326161
Mn2
     5.0903609341825
                       -2.9459912425341
                                          17.1072477016201
Mn2
     6.8070200511077
                       -5.8658842224715
                                           2.3246855720501
Mn2
     5.1069970725875
                       -2.9213576904327
                                          12.0440893410542
Mn2 11.9061411197828
                       -14.6978210270679
                                            2.3240190825717
```

```
Mn2 10.2061181412627
                       -11.7532944950291
                                           12.0434228515757
Mn2
                        0.0480381338381
                                           4.8472432749950
     6.8280681010776
Mn2
     5.1280451225574
                        2.9925646658769
                                          14.5666470439990
Mn2 11.9271891697527
                       -8.7838986707583
                                           4.8465767855166
Mn2 10.2271661912326
                       -5.8393721387195
                                          14.5659805545206
Mn2
     6.8007733673805
                        5.8748307777536
                                           7.3867700727171
Mn2
     5.1007503888604
                        8.8193573097923
                                          17.1061738417211
Mn2 11.8998944360557
                       -2.9571060268428
                                           7.3861035832386
Mn2 10.1998714575355
                       -0.0125794948041
                                          17.1055073522427
Mn2 11.9071226993696
                       -2.9259170924913
                                           2.3293666533667
Mn2 10.2070997208495
                        0.0186094395475
                                          12.0487704223707
Mn2 17.0062437680448
                       -11.7578538970877
                                            2.3287001638882
Mn2 15.3062207895247
                       -8.8133273650489
                                          12.0481039328923
   6.0714020068665
                     -4.5404458428838
                                         6.0928019870478
0
   4.3713790283463
                     -1.5959193108450
                                        15.8122057560519
0 11.1705230755416
                     -13.3723826474802
                                          6.0921354975694
                     -10.4278561154414
                                         15.8115392665735
0
   9.4705000970215
0
   3.1866245012928
                      2.9596263902512
                                         6.0825499502425
0
   1.4866015227727
                      5.9041529222900
                                        15.8019537192466
0
   8.2857455699680
                     -5.8723104143452
                                         6.0818834607641
   6.5857225914479
                     -2.9277838823064
0
                                        15.8012872297682
0
   0.9332430518142
                                         6.0533422829054
                      1.6822662778721
0 -0.7667799267059
                      4.6267928099109
                                        15.7727460519094
                                         6.0526757934269
   6.0323641204893
                     -7.1496705267243
0
   4.3323411419692
                     -4.2051439946856
                                        15.7720795624310
0
   3.2237178578407
                     -2.8930326157643
                                         6.1167021775932
0
   1.5236948793206
                      0.0514939162745
                                        15.8361059465972
0
                     -11.7249694203607
   8.3228389265159
                                          6.1160356881147
0
   6.6228159479957
                     -8.7804428883219
                                        15.8354394571188
0
   0.9560828183334
                     -1.6400785528025
                                         6.1059139787483
                      1.3044479792362
0
 -0.7439401601868
                                        15.8253177477523
0
   6.0552038870085
                     -10.4720153573990
                                          6.1052474892699
0
   4.3551809084884
                     -7.5274888253602
                                        15.8246512582739
0
   2.4358377591511
                      1.6753737124261
                                         3.6336974046790
0
   0.7358147806310
                      4.6199002444649
                                        13.3531011736831
0
   7.5349588278263
                     -7.1565630921703
                                         3.6330309152006
0
   5.8349358493061
                     -4.2120365601315
                                        13.3524346842046
0
   5.2896851567785
                     -0.0275961155209
                                         3.6537188209249
   3.5896621782584
                                        13.3731225899289
0
                      2.9169304165179
0
  10.3888062254537
                     -8.8595329201173
                                         3.6530523314465
0
                     -5.9150063880786
   8.6887832469335
                                        13.3724561004505
0
   7.5526726325684
                     -4.5747704050830
                                         3.6332762636462
   5.8526496540482
                     -1.6302438730442
                                        13.3526800326502
  12.6517937012435
                     -13.4067072096794
                                          3.6326097741678
 10.9517707227234
                     -10.4621806776406
                                         13.3520135431718
0
   5.3055434074124
                     -5.8544180518367
                                         3.6230239562230
0
   3.6055204288923
                     -2.9098915197980
                                        13.3424277252270
 10.4046644760876
                     -14.6863548564332
                                          3.6223574667445
0
   8.7046414975674
                     -11.7418283243944
                                         13.3417612357486
   2.4608386110021
                     -1.6176108952995
                                         3.6660149171243
```

```
0
   0.7608156324819
                      1.3269156367393
                                        13.3854186861283
0
                     -10.4495476998959
                                          3.6653484276458
   7.5599596796772
0
   5.8599367011571
                     -7.5050211678571
                                        13.3847521966499
   7.5403325819054
                     -1.3091258510045
                                         3.6531329497328
0
   5.8403096033852
                      1.6354006810343
                                        13.3725367187368
  12.6394536505805
                     -10.1410626556009
                                          3.6524664602544
0
  10.9394306720604
                     -7.1965361235621
                                        13.3718702292584
0
   2.4978512573595
                      4.2372562189895
                                         8.4854761415347
0
   0.7978282788394
                      7.1817827510283
                                        18.2048799105387
0
   7.5969723260347
                     -4.5946805856069
                                         8.4848096520563
0
   5.8969493475145
                     -1.6501540535681
                                        18.2042134210603
0
   7.4883025535042
                     -1.5915339611152
                                         8.2429693139533
   5.7882795749841
0
                      1.3529925709236
                                        17.9623730829573
0 12.5874236221794
                     -10.4234707657116
                                          8.2423028244749
  10.8874006436592
                     -7.4789442336728
                                        17.9617065934789
0
   0.0845810415709
                      2.9190086307584
                                         8.3923959311201
                      5.8635351627972
0
 -1.6154419369492
                                        18.1117997001242
0
   5.1837021102461
                     -5.9129281738380
                                         8.3917294416417
0
   3.4836791317259
                     -2.9684016417992
                                        18.1111332106458
0
   5.0770705965302
                     -0.2041833909277
                                         8.2392533372218
   3.3770476180100
                      2.7403431411111
                                        17.9586571062258
0
0 10.1761916652053
                     -9.0361201955241
                                         8.2385868477434
0
   8.4761686866852
                     -6.0915936634853
                                        17.9579906167474
0
   2.4645954271232
                      1.5099660881686
                                         8.3497027701300
0
   0.7645724486031
                      4.4544926202074
                                        18.0691065391341
0
                     -7.3219707164278
   7.5637164957984
                                         8.3490362806516
0
   5.8636935172782
                     -4.3774441843890
                                        18.0684400496556
0
   2.4100055855722
                     -1.6208004829549
                                         8.5239843893594
0
   0.7099826070520
                      1.3237260490839
                                        18.2433881583634
0
   7.5091266542473
                     -10.4527372875513
                                          8.5233178998810
0
   5.8091036757272
                     -7.5082107555125
                                        18,2427216688850
0
                     -5.8626317129236
   8.3974054821384
                                         1.3065747919767
0
   6.6973825036183
                     -2.9181051808848
                                        11.0259785609807
  13.4965265508135
                     -14.6945685175200
                                          1.3059083024983
0
  11.7965035722934
                     -11.7500419854812
                                         11.0253120715023
0
   0.9231650564783
                     -1.5300643833802
                                         1.3377417400967
                      1,4144621486586
                                        11.0571455091007
0 -0.7768579220418
   6.0222861251535
                     -10.3620011879766
                                          1.3370752506183
0
                     -7.4174746559378
                                        11.0564790196223
   4.3222631466334
0
                     -7.2274847751323
                                         1.2604905723121
   6.0136079972739
0
                     -4.2829582430936
   4.3135850187537
                                        10.9798943413161
0 11.1127290659490
                     -16.0594215797287
                                          1.2598240828336
0
   9.4127060874289
                     -13.1148950476900
                                         10.9792278518377
0
   6.0201102027811
                     -4.4749332614079
                                         1.3147290838105
0
   4.3200872242609
                     -1.5304067293691
                                        11.0341328528145
0
  11.1192312714562
                     -13.3068700660043
                                          1.3140625943321
0
   9.4192082929361
                     -10.3623435339655
                                         11.0334663633361
0
   6.0413900534684
                     -1.3656500975223
                                         1.2447879350410
   4.3413670749483
                      1.5788764345165
                                        10.9641917040451
0 11.1405111221435
                     -10.1975869021187
                                          1.2441214455626
```

```
0
   9.4404881436234
                     -7.2530603700799
                                        10.9635252145666
0
   3.3364854712871
                     -2.8941070340477
                                         1.3562565167706
0
   1.6364624927670
                      0.0504194979910
                                        11.0756602857746
   8.4356065399622
                     -11.7260438386442
                                          1.3555900272922
0
   6.7355835614421
                     -8.7815173066054
                                        11.0749937962962
  11.1653017569011
                     -1.6535923323214
                                         6.0799170042454
0
   9.4652787783809
                      1.2909341997174
                                        15.7993207732494
0
 16.2644228255762
                     -10.4855291369178
                                          6.0792505147670
0 14.5643998470561
                     -7.5410026048790
                                        15.7986542837710
0 11.1785918950263
                      1.6535706070225
                                         6.0681128082813
   9.4785689165062
                      4.5980971390613
                                        15.7875165772854
0
  16.2777129637015
                     -7.1783661975739
                                         6.0674463188029
0
 14.5776899851813
                     -4.2338396655351
                                        15.7868500878069
0
   8.3039769348279
                      5.8761691915909
                                         6.0842019664315
0
   6.6039539563077
                      8.8206957236296
                                        15.8036057354355
0 13.4030980035030
                     -2.9557676130056
                                         6.0835354769531
  11.7030750249829
                     -0.0112410809668
                                        15.8029392459571
0
   6.0578791396479
                      4.5824549486078
                                         6.0681855059117
0
   4.3578561611277
                      7.5269814806466
                                        15.7875892749157
0 11.1570002083230
                     -4.2494818559886
                                         6.0675190164332
   9.4569772298029
0
                     -1.3049553239498
                                        15.7869227854373
0
   8.2675466587014
                     -0.0802857895686
                                         6.1066749377331
0
   6.5675236801813
                      2.8642407424702
                                        15.8260787067371
0 13.3666677273766
                     -8.9122225941650
                                         6.1060084482547
  11.6666447488564
                     -5.9676960621262
                                        15.8254122172587
0
   5.9929750239030
                      1.2244454405915
                                         6.1079580871536
0
   4.2929520453828
                      4.1689719726302
                                        15.8273618561576
0
 11.0920960925781
                     -7.6074913640049
                                         6.1072915976752
0
   9.3920731140580
                     -4.6629648319662
                                        15.8266953666792
0
   7.5519530277913
                      4.5953937898702
                                         3.6294260353689
   5.8519300492712
                      7.5399203219089
                                        13.3488298043730
0
 12.6510740964664
                     -4.2365430147262
                                         3.6287595458905
 10.9510511179463
                     -1.2920164826875
                                        13.3481633148946
 10.4323459970390
                      2.9656467410863
                                         3.6561766557800
0
   8.7323230185188
                      5.9101732731251
                                        13.3755804247840
0 15.5314670657141
                     -5.8662900635101
                                         3.6555101663016
0 13.8314440871940
                     -2.9217635314714
                                        13.3749139353056
0 12.6682816868520
                     -1.6515564408778
                                         3.6543492449422
0 10.9682587083318
                      1.2929700911609
                                        13.3737530139462
0 17.7674027555271
                     -10.4834932454743
                                          3.6536827554637
 16.0673797770070
0
                     -7.5389667134355
                                        13.3730865244678
0
 10.4176613544500
                     -2.9436822698560
                                         3.6379080415031
0
   8.7176383759299
                      0.0008442621828
                                        13.3573118105072
0 15.5167824231252
                     -11.7756190744524
                                          3.6372415520247
0 13.8167594446051
                     -8.8310925424137
                                        13.3566453210287
0
   7.5843740049639
                      1.3950857022530
                                         3.5190610125200
0
   5.8843510264438
                      4.3396122342917
                                        13.2384647815240
 12.6834950736390
                     -7.4368511023435
                                         3.5183945230415
  10.9834720951189
                     -4.4923245703047
                                        13.2377982920456
   2.4752704758464
                     -4.2090762618233
                                         3.6503451759262
```

```
0
   0.7752474973263
                     -1.2645497297846
                                        13.3697489449302
0
                     -13.0410130664198
                                          3.6496786864477
   7.5743915445215
0
   5.8743685660014
                     -10.0964865343810
                                         13.3690824554518
   7.5837947352616
                      7.2445876717383
                                         8.4288535332319
0
   5.8837717567415
                     10.1891142037771
                                        18.1482573022360
  12.6829158039368
                     -1.5873491328581
                                         8.4281870437535
  10.9828928254166
                      1.3571773991807
                                        18.1475908127576
0 12.6724353115694
                      1.5258854197144
                                         8.4020284402986
0 10.9724123330493
                      4.4704119517532
                                        18.1214322093027
0 17.7715563802446
                     -7.3060513848820
                                         8.4013619508202
  16.0715334017244
                     -4.3615248528432
                                        18.1207657198242
   5.1927542444039
                      5.8571950236458
                                         8.3826450037341
0
   3.4927312658838
                      8.8017215556845
                                        18.1020487727382
0 10.2918753130791
                     -2.9747417809507
                                         8.3819785142557
   8.5918523345589
                     -0.0302152489119
                                        18.1013822832597
0 10.2737378581223
                      2.8904264174695
                                         8.3681021542043
                      5.8349529495083
                                        18.0875059232084
   8.5737148796022
  15.3728589267975
                     -5.9415103871269
                                         8.3674356647259
 13.6728359482773
                     -2.9969838550881
                                        18.0868394337299
0
   7.5873961338659
                      4.4948959140044
                                         8.3911311131904
0
   5.8873731553458
                      7.4394224460432
                                        18.1105348821944
0 12.6865172025411
                     -4.3370408905920
                                         8.3904646237119
0
 10.9864942240210
                     -1.3925143585532
                                        18.1098683927160
   7.5966502825796
                      1.3753995945015
                                         8.6040212436857
   5.8966273040595
                      4.3199261265403
                                        18.3234250126897
0 12.6957713512548
                     -7.4565372100949
                                         8.6033547542072
 10.9957483727346
                     -4.5120106780561
                                        18.3227585232113
0 13.5073001458697
                     -2.9198026454300
                                         1.3248938236300
 11.8072771673495
                      0.0247238866087
                                        11.0442975926341
 18.6064212145448
                     -11.7517394500264
                                          1.3242273341516
0 16.9063982360247
                     -8.8072129179877
                                        11.0436311031556
0
   5.9825289795379
                      1.3927590028501
                                         1.3123559589807
0
   4.2825060010178
                      4.3372855348888
                                        11.0317597279847
                     -7.4391778017463
 11.0816500482130
                                         1.3116894695022
0
   9.3816270696929
                     -4.4946512697076
                                        11.0310932385063
0 11.0951191579772
                     -4.2649354215963
                                         1.2444216343746
                     -1.3204088895575
0
   9.3950961794570
                                        10.9638254033787
0 16.1942402266523
                     -13.0968722261927
                                          1.2437551448962
                     -10.1523456941540
                                         10.9631589139002
 14.4942172481322
 11.1386254764681
                     -1.5066935667847
                                         1.3747381930345
0
   9.4386024979479
                      1.4378329652540
                                        11.0941419620386
0 16.2377465451432
                     -10.3386303713812
                                          1.3740717035561
0 14.5377235666231
                     -7.3941038393424
                                        11.0934754725602
  11.1433439404342
                                         1.3003128103053
0
                      1.6118042065468
   9.4433209619140
                      4.5563307385856
                                        11.0197165793094
 16.2424650091093
                     -7.2201325980496
                                         1.2996463208269
0 14.5424420305892
                     -4.2756060660109
                                        11.0190500898310
   8.4039367961331
                      0.0263615376035
                                         1.3343557489030
   6.7039138176129
                                        11.0537595179070
                      2.9708880696422
0 13.5030578648082
                     -8.8055752669929
                                         1.3336892594246
```

(1) Ravel, B.; Newville, M. *ATHENA*, *ARTEMIS*, *HEPHAESTUS*: Data Analysis for X-Ray Absorption Spectroscopy Using *IFEFFIT*. *J Synchrotron Rad* **2005**, *12* (4), 537–541. https://doi.org/10.1107/S0909049505012719.